

CENTRAL GOVERNMENT DEBT AND GUARANTEES

MONTHLY BULLETIN OF THE MINISTRY OF FINANCE

FEBRUARY 2024

ISSN 2367-868X

43 Last 106.56 V 8.0M

Abbreviations used: CEB – Council of Europe Development Bank CG – Central Government CIS – Collective investment schemes, which under Bulgarian law are investment companies of open and closed-end type and mutual funds Euratom – European Atomic Energy Community EC – European Commission EU – European Union FLPP - Fund for Lifelong Pensions Payments FPP - Fund for Pension Payments FTPP - Fund for Term Pension Payments

GDP – Gross Domestic Product GMTN Programme – Global Medium Term Note (Bonds) Programme GS – Government Securities ICM – International Capital Markets JICA – Japan International Cooperation Agency MoF – Ministry of Finance PPF – Professional pension fund UPF – Universal pension fund VPF – Voluntary pension fund VPFPS – Voluntary pension fund by professional scheme

1. Structure and Dynamics of Central Government Debt

By end-February 2024 central government debt¹ totalled BGN 41,210.0 million in nominal terms, including domestic debt of BGN 10,669.8 million and external debt of BGN 30,540.2 million.

In the central government debt structure, at the end of the period domestic debt amounts to 25.9%, and external debt – to 74.1%.

* "Central Government debt" means the debt of the central government according to the Council Regulation (EC) № 479/2009 of 25 May 2009 on the application of the Protocol on the excessive deficit procedure annexed to the Treaty establishing the European Community.

The list of the units included in the central government subsector in addition to government bodies and institutions as per the European System of National and Regional Accounts in the Community (ESA 2010) and the Eurostat Manual on Government Debt and Deficit (EC) can be found HERE.

Central Government Debt Amount, million BGN

Structure	31.12.2023	31.01.2024	29.02.2024
Domestic debt	10,800.4*	10,674.5*	10,669.8
I. GS issued on the domestic market (Bonds for financing the budget)	10,409.1	10,409.1	10,409.1
II. Domestic government loans	13.4	13.8	10.0
III. Domestic loans of units within subsector CG	377.8*	251.5*	250.7
External Debt	30,581.0	30,579.9	30,540.2
I. Bonds issued on ICM	24,803.1	24,803.1	24,764.0
II. Loans	5,777.9	5,776.8	5,776.2
1. Government Loans	3,661.8	3,661.8	3,661.8
1.1. World Bank	147.8	147.8	147.8
1.2. European Union (incl. EC and EIB)	3,514.0	3,514.0	3,514.0
2. Other Government Loans	647.4	647.4	647.4
2.1. Schuldschein transferable loans	305.1	305.1	305.1
2.2. CEB	342.3	342.3	342.3
3. Government investment loans	568.5	567.4	566.8
4. External loans of units within subsector CG	900.2	900.2	900.2
Central Government debt, total	41,381.4*	41,254.4*	41,210.0
Total Central government debt/GDP (%)	22.5*	20.0	20.0
Domestic central government debt/GDP (%)	5.9*	5.2	5.2
External central government debt/GDP (%)	16.6*	14.9	14.8

Notes:

1. Debt at nominal value;

2. The following GDP estimates are used for the calculations:

– 2023 – BGN 183,743 million (NSI data);

– 2024 – BGN 205,849 million (According MoF Autumn Macroeconomic Forecast 2023).

3. The conversion of debt into BGN is at a fixed exchange rate of 1 EUR = 1.95583 BGN and at the BNB central exchange rate for the respective foreign currencies at the end of the respective periods:

https://www.bnb.bg/Statistics/StExternalSector/StExchangeRates/StERForeignCurrencies/index.htm

4. The data are consolidated within the subsector Central Government, liabilities in the form of debt instruments that are assets for units included in the subsector are eliminated (assets as of 29.02.2024 in the amount of BGN 463.2 mln).

5. Information about the size, structure and dynamics of government and government guaranteed debt (issued pursuant to the Government Debt Law) and published until May 2016 in the bulletin "Government debt" is contained in the Appendix 4 on p. 11.
6. Preliminary data.

*Revised data.

MONTHLY BULLETIN | FEBRUARY 2024

Dynamics of Domestic and External Central Government Debt



By end-February the central government debt to GDP* ratio came to 20.0%.

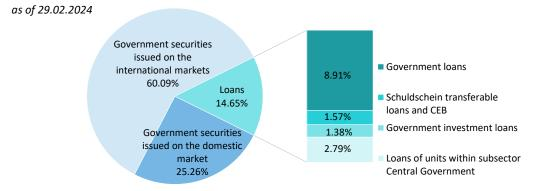
Domestic and external central government debt to GDP ratio accounted for 5.2% and 14.8% respectively.

*GDP data:

2023 – BGN 183,743 million (NSI data);
 2024 – BGN 205,849 million (According MoF Autumn Macroeconomic Forecast 2023).


In the structure of the debt by instrument as of the end of the period Eurobonds issued on the International capital markets continued to comprise the largest share (60.1%), followed by GS issued on the domestic market (25.3%) and loans (14.7%).

Structure of Central Government Debt by Instrument

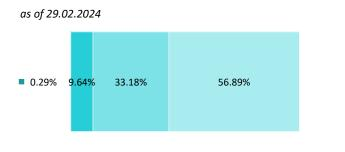


Central Government Debt Currency Structure of Outstanding Debt

as of 29.02.2024

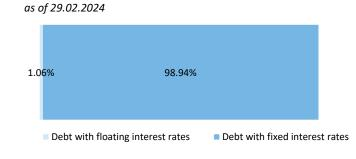


Central Government Debt Maturity Structure of Outstanding Debt (by Original Maturity)

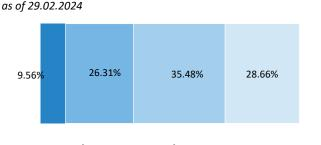


up to 1 year from 1 to 5 years from 5 to 10 years over 10 years

Central Government Debt Interest Rate Structure of Outstanding Debt

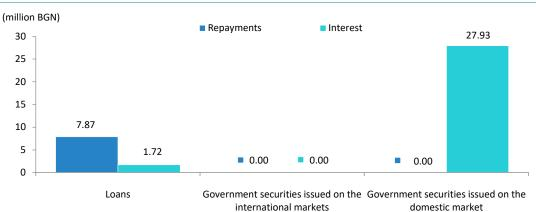


Central Government Debt Maturity Structure of Outstanding Debt (by Residual Maturity)



■ up to 1 year ■ from 1 to 5 years ■ from 5 to 10 years ■ over 10 years

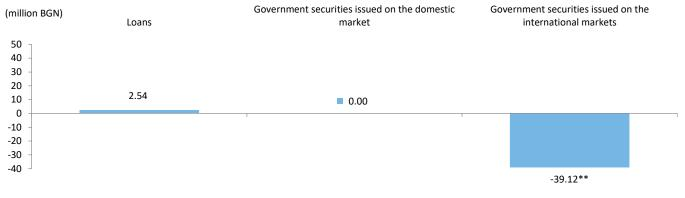
Central Government Debt Payments*, (01.01-29.02.2024)



Central government debt payments at the end of February 2024 amounted to BGN 289.5 million, of which BGN 133.1 million repayments and BGN 156.3 million interests.

*The data are consolidated within the subsector Central Government

Debt Financing Central Government subsector* (01.01-29.02.2024)

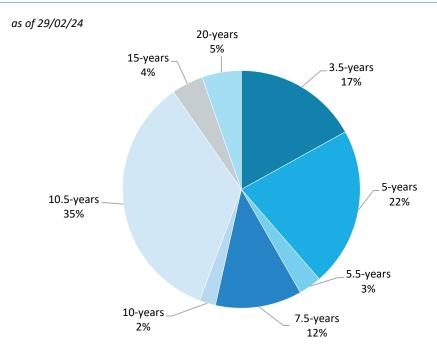


*The data are by principal and are consolidated within the subsector Central Government *GS acquired by units within subsector Central Government

2. Government Securities Issues

In February 2024 the Ministry of Finance did not issue government securities under Ordinance № 5.

Issues of GS issued for financing the budget



Outstanding Government Securities Issues as of 29/02/2024

Original Maturity	ISIN of the Issue	Currency	Date of issuing	Maturity date	Nominal value of the offer (thousand)	Total nominal value of the bids received (thousand)	Total nominal value of the bids approved (thousand)	Average price of the bids approved per BGN/EUR 100	Interest rate	Bid-to- cover ratio	Average annual yield
3.5-year	BG2030121110	BGN	17.11.2021	17.05.2025	1,800,000.00	3,161,014.00	1,800,000.00	98.00	0.00%	1.76	0.65%
5-year	BG2030020114	BGN	15.01.2020	15.01.2025	800,000.00	1,459,850.00	600,000.00	100.25	0.01%	1.82	-0.04%
5-year	BG2030021112	BGN	24.02.2021	24.02.2026	1,700,000.00	2,549,810.00	1,700,000.00	99.95	0.00%	1.50	0.02%
5.5-year	BG2030022219	BGN	28.09.2022	28.03.2028	400,000.00	412,050.00	330,500.00	92.06	3.20%	1.03	4.96%
7.5-year	BG2040121217	BGN	24.11.2021	24.05.2029	1,000,000.00	1,407,845.00	1,000,000.00	95.48	0.25%	1.41	0.91%
7.5-year	BG2040117215	BGN	27.09.2017	27.03.2025	250,000.00	612,650.00	250,000.00	102.24	0.80%	2.45	0.49%
10-year	BG2040115219	BGN	22.04.2015	22.04.2025	300,000.00	583,316.45	235,000.00	99.55	2.30%	1.94	2.37%
10.5-year	BG2040016219	BGN	27.01.2016	27.07.2026	1,100,000.00	1,432,938.00	802,750.00	95.81	2.25%	1.30	3.32%
10.5-year	BG2040017217	BGN	25.01.2017	25.07.2027	350,000.00	752,100.00	339,500.00	101.99	1.95%	2.15	1.74%
10.5-year	BG2040014214	BGN	15.01.2014	15.07.2024	380,000.00	902,040.00	380,000.00	105.61	4.00%	2.37	3.37%
10.5-year	BG2040015211	BGN	14.01.2015	14.07.2025	50,000.00	181,030.00	50,000.00	100.24	3.10%	3.62	3.09%
10.5-year	BG2040119211	BGN	21.06.2019	21.12.2029	1,000,000.00	1,757,430.00	1,000,000.00	101.93	0.50%	1.76	0.31%
10.5-year	BG2040021219	BGN	17.02.2021	17.08.2031	1,300,000.00	1,935,250.00	1,100,000.00	97.74	0.10%	1.49	0.34%
15-year	BG2040210218	EUR	29.09.2010	29.09.2025	45,000.00	311,355.00	234,105.00	94.24	5.75%	6.92	6.45%
20-year	BG2040019213	BGN	21.06.2019	21.06.2039	695,000.00	907,461.92	569,780.00	100.40	1.50%	1.31	1.48%

Notes:

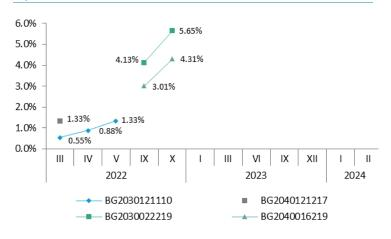
1. The GS yield is calculated on the basis of ISMA – International Yield.

2 The average price and the average yield of the bonds outstanding are calculated for the total issued volume of the issues.

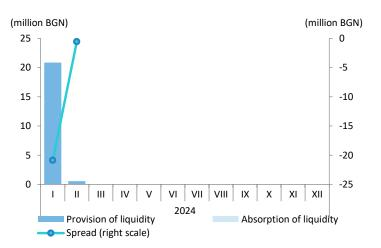
Conducted Auctions 2024

Auction Date	Payment Date	ISIN of the Issue	Currency	Interest rate	Issue Date	Maturity Date	Original Maturity	Nominal value of the offer (thousand)	Total nominal value of the bids received (thousand)	Total nominal value of the bids approved (thousand)	Average price of the bids approved per BGN/EUR 100	Average annual yield	Bid-to- cover ratio
January	-	-	-	-	-	-	-	-	-	-	-	-	-
February	-	-	-	-	-	-	-	-	-	-	-	-	-

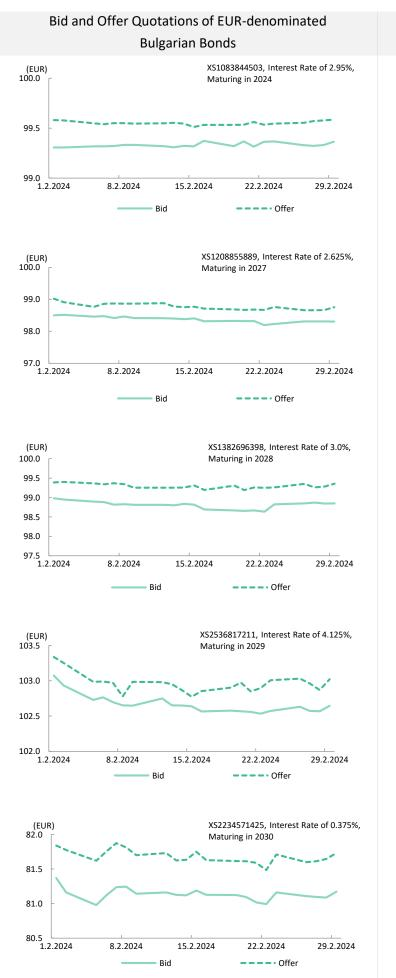
Yield of Primary Market Government Securities – by Issue

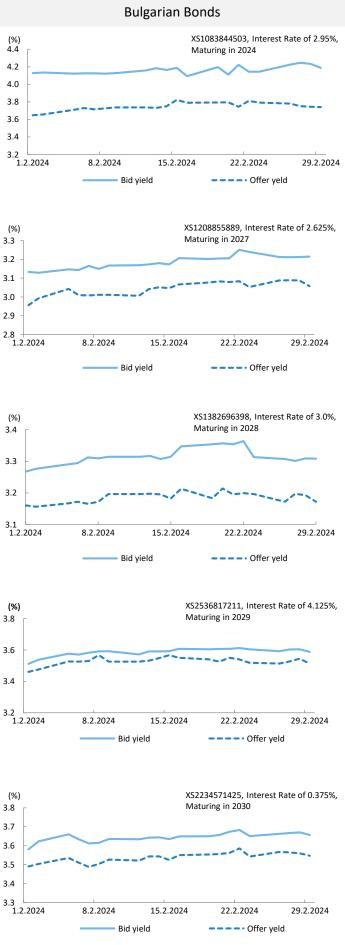


Liquidity Provision and Absorption through Government Securities Maturities and Issues



Quotations and Yield of Bulgarian Bonds Issued in International Capital Markets

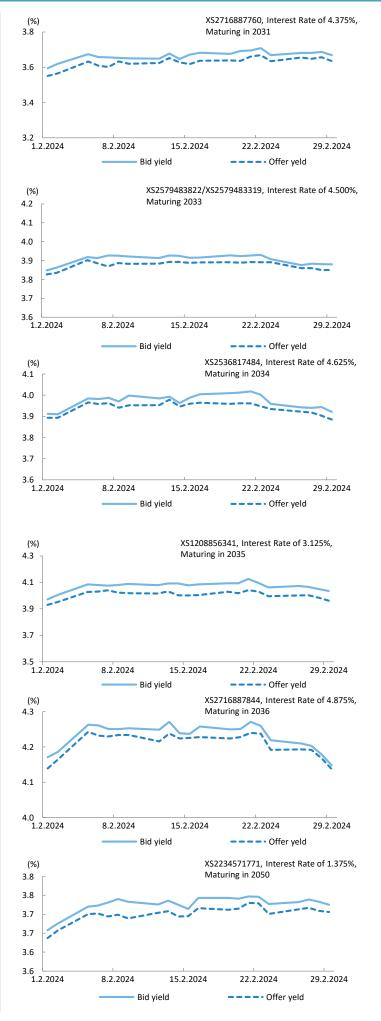




Bid and Offer Yield Quotations of EUR-denominated

MONTHLY BULLETIN | FEBRUARY 2024





3. Central Government Guarantees Structure and Dynamics

By end-February 2024 central government guarantees totalled BGN 880.1 million in nominal terms, including external central government guarantees of BGN 637.6 million and domestic central government guarantees of BGN 242.4 million.

The central government guaranteed debt to GDP ratio is 0.4%.

At the end of February 2024 central government guaranteed debt payments amounted to BGN 168,801.9 thousand, including principal payments of BGN 167,475.8 thousand and interest payments of BGN 1,326.1 thousand.

Received debt financing under the government guaranteed loans amounted to BGN 352,499.4 thousand.

Central Government Guarantees, million BGN

Structure	31.12.2023	31.01.2024	29.02.2024
Central government guaranteed debt	695.3*	801.9*	880.1
I. Domestic central government guaranteed debt	57.4	164.2*	242.4
1. Guarantees under the Student and Doctoral- Candidate Loans Act	57.4	57.1	57.3
2. Guarantees to financial institutions	-	107.1*	185.1
II. External central government guaranteed debt	637.9*	637.7*	637.6
1. European Union (incl. EC and EIB)	534.7*	534.7*	534.7
2. Other (JICA, ING Bank N.V.)	103.2	103.1	103.0
Central government guaranteed debt/GDP (%)	0.4	0.4*	0.4

Notes:

1. Debt at nominal value.

2. The following GDP estimates are used for the calculations:

- 2023 – BGN 183,743 million (NSI data);

- 2024 – BGN 205,849 million (According MoF Autumn Macroeconomic Forecast 2023).

3. The conversion of debt into BGN is at a fixed exchange rate of 1 EUR = 1.95583 BGN and at the BNB central exchange rate for the respective foreign currencies at the end of the respective periods:

https://www.bnb.bg/Statistics/StExternalSector/StExchangeRates/StERForeignCurrencies/index.htm

For statistical reporting purposes, loans of units of the sector "General government" (incl. "Central government" subsector, "Local government" subsector and "Social security funds" subsector), for which has issued state guarantees are recorded as debt of the relevant subsector of "General government" to which they belong.
 Preliminary data.

*Revised data.

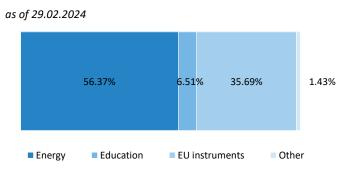
Central Government Guaranteed Debt Currency Structure

as of 29.02.2024



At the end of the period the share of debt in EUR reached 77.7%, that in BGN was 21.5%, in other currencies 0.8%.

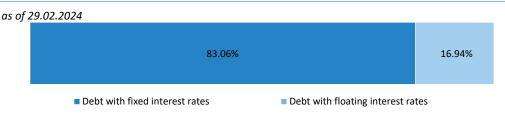
Central Government Guaranteed Debt Structure by Sector



In the structure of central government guaranteed debt by sector Energy occupied the largest share (56.4%), followed by EU instruments*(35.7%), Education (6.5%) and Other (1.4%).

> * for funding of Covid-19 measures of the Member States and emergency macro-financial assistance from the EU to Ukraine

Central Government Guaranteed Debt Interest Rate Structure



4. Appendices

1. Bulgarian Bonds Issued on the International Capital Markets

Eurobonds issued on ICM	Bulgarian Eurobonds issued on ICM, with a fixed interest rate of 2.950%,	Bulgarian Eurobonds issued on ICM under the GMTN Programme, with a fixed interest	Bulgarian Eurobonds issued on ICM under the GMTN Programme, with a fixed interest	Bulgarian Eurobonds issued on ICM under the GMTN Programme, with a fixed interest	Bulgarian Eurobonds issued on ICM under the GMTN Programme, with a fixed interest	Bulgarian Eurobonds issued on ICM under the GMTN Programme, with a fixed interest	Bulgarian Eurobonds issued on ICM under the GMTN Programme, with a fixed interest	Bulgarian Eurobonds issued on ICM under the GMTN Programme, with a fixed interest	Bulgarian Eurobonds issued on ICM under the GMTN Programme, with a fixed interest	Bulgarian Eurobonds issued on ICM under the GMTN Programme, with a fixed interest	Bulgarian Eurobonds issued on ICM under the GMTN Programme, with a fixed interest
	maturing on 3 September 2024	rate of 2.625%, maturing on 26 March 2027	rate of 3.0%, maturing on 21 March 2028	rate of 4.125% maturing on 23 September 2029	rate of 0.375%, maturing on 23 September 2030	rate of 4.375% maturing on 13 May 2031	rate of 4.500% maturing on 27 January 2033	rate of 4.625% maturing on 23 September 2034	rate of 3.125%, maturing on 26 March 2035*	rate of 4.875% maturing on 13 May 2036	rate of 1.375%, maturing on 23 September 2050
ISSUER	REPUBLIC OF BULGARIA	REPUBLIC OF BULGARIA	REPUBLIC OF BULGARIA	REPUBLIC OF BULGARIA	REPUBLIC OF BULGARIA	REPUBLIC OF BULGARIA	REPUBLIC OF BULGARIA	REPUBLIC OF BULGARIA	REPUBLIC OF BULGARIA	REPUBLIC OF BULGARIA	REPUBLIC OF BULGARIA
Format	Reg S	Reg S	Reg S	Reg S	Reg S	Reg S	Reg S/Rule 144A	Reg S	Reg S	Reg S	Reg S
Credit Ratings of the Issuer	Baa2(Moody's)/ BBB-(S&P)/BBB- (Fitch)	Baa2(Moody's)/ BB+ (S&P)/BBB- (Fitch)	Baa2(Moody's)/ BB+(S&P)/BBB- (Fitch)	Baa1(Moody's) BBB(S&P)/BBB (Fitch)	Baa2(Moody's)/ BBB(S&P)/BBB (Fitch)	Baa1 (Moody's)/ BBB(S&P)/ BBB (Fitch)	Baa1(Moody's)/ BBB(S&P)/BBB (Fitch)	Baa1(Moody's)/ BBB(S&P)/BBB (Fitch)	Baa2(Moody's)/ BB+(S&P)/BBB- (Fitch)	Baa1 (Moody's)/ BBB(S&P)/BBB (Fitch)	Baa2(Moody's)/ BBB(S&P)/BBB (Fitch)
Issue's Rating	Baa2 (Moody's)/ BBB- (S&P)/BBB- (Fitch)	Baa2 (Moody's)/ BB+ (S&P)/BBB- (Fitch)	Baa2(Moody's)/ BB+(S&P)/BBB- (Fitch)	Baa1(Moody's)/ BBB(Fitch)	Baa2(Moody's)/ BBB(Fitch)	Baa1 (Moody's)/ BBB (Fitch)	Baa1(Moody's)/ BBB(Fitch)	Baa1(Moody's)/ BBB(Fitch)	Baa2 (Moody's)/ BB+ (S&P)/BBB- (Fitch)	Baa1 (Moody's)/ BBB (Fitch)	Baa2(Moody's)/ BBB(Fitch)
Lead Managers	Citi, HSBC, JP Morgan	Citi, HSBC (B&D), SG CIB, UniCredit	BNP Paribas, Citigroup GML, JP Morgan S. plc, UniCredit Bank AG	BNP Paribas, Citigroup GME AG, J.P. Morgan SE, UniCredit Bank AG	BNP Paribas, Citigroup GML, JP Morgan S. plc, UniCredit Bank AG	BNP Paribas, Crédit Agricole Corporate and Investment Bank, Deutsche Bank, J.P. Morgan	BNP Paribas, Citigroup GME AG, J.P. Morgan SE, UniCredit Bank AG	BNP Paribas, Citigroup GME AG, J.P. Morgan SE, UniCredit Bank AG	Citi, HSBC (B&D), SG CIB, UniCredit/ Goldman Sachs International	BNP Paribas, Crédit Agricole Corporate and Investment Bank, Deutsche Bank, J.P. Morgan	BNP Paribas, Citigroup GML, JP Morgan S. plc, UniCredit Bank AG
Currency Denomination	EUR	EUR	EUR	EUR	EUR	EUR	EUR	EUR	EUR	EUR	EUR
Nominal Value	1,493,000,000	1,000,000,000	850,000,000	1,500,000,000	1,250,000,000	1,300,000,000	1,500,000,000	750,000,000	900,000,000*	1,000,000,000	1,250,000,000
Pricing Date	26.06.2014	19.03.2015	14.03.2016	15.09.2022	15.09.2020	06.11.2023	17.01.2023	15.09.2022	19.03.2015/ 13.11.2015	06.11.2023	15.09.2020
Settlement Date	03.07.2014	26.03.2015	21.03.2016	23.09.2022	23.09.2020	13.11.2023	27.01.2023	23.09.2022	26.03.2015/ 20.11.2015	13.11.2023	23.09.2020
Maturity	03.09.2024	26.03.2027	21.03.2028	23.09.2029	23.09.2030	13.05.2031	27.01.2033	23.09.2034	26.03.2035	13.05.2036	23.09.2050
Date of Interest Payments	Payable annually on 3 September, first interest payment on 3.09.2015	Payable annually on 26 March, first interest payment on 26.03.2016	Payable annually on 21 March, first interest payment on 21.03.2017	Payable annually on 23 September, first interest payment on 23.09.2023	Payable annually on 23 September, first interest payment on 23.09.2021	Payable annually on 13 May, first interest payment on 13 May 2024 (short first coupon)	Payable annually on 27 January, first interest payment on 27.01.2024	Payable annually on 23 September, first interest payment on 23.09.2023	Payable annually on 26 March, first interest payment on 26.03.2016	Payable annually on 13 May, first interest payment on 13 May 2024 (short first coupon)	Payable annually or 23 September, first interest payment on 23.09.2021
Interest Coupon	2.950%	2.625%	3.000%	4.125%	0.375%	4.375%	4.500%	4.625%	3.125%	4.875%	1.375%
Issue Price	99.085	98.918	98.237	98.690	99.863	98.175	97.815	98.227	97.982/88.514	97.719	97.566
Yield	3.055%	2.732%	3.179%	4.346%	0.389%	4.673%	4.780%	4.823%	3.264%/3.989%	5.130%	1.476%
Receipts	1,478,816,500	989,180,000	835,014,500	1,480,350,000	1,248,287,500	1,276,275,000	1,467,225,000	736,702,500	832,847,000/ 44,257,000	977,190,000	1,219,575,000
Interest Rate Convention	ACT/ACT	ACT/ACT	ACT/ACT	ACT/ACT	ACT/ACT	ACT/ACT	ACT/ACT	ACT/ACT	ACT/ACT	ACT/ACT	ACT/ACT
Registrar	Luxembourg Stock Exchange	Luxembourg Stock Exchange	Luxembourg Stock Exchange	Luxembourg Stock Exchange	Luxembourg Stock Exchange	Luxembourg Stock Exchange	Luxembourg Stock Exchange	Luxembourg Stock Exchange	Luxembourg Stock Exchange	Luxembourg Stock Exchange	Luxembourg Stock Exchange
ISIN	XS1083844503	XS1208855889	XS1382696398	XS2536817211	XS2234571425	XS2716887760	Reg S XS2579483319/ Rule 144A XS2579483822	XS2536817484	XS1208856341	XS2716887844	XS2234571771
Legislation	English	English	English	English	English	English	English	English	English	English	English
Bond Format	Registered	Registered	Registered	Registered	Registered	Registered	Registered	Registered	Registered	Registered	Registered

* The placed volumes of the issue in the amount of EUR 850,000,000 and EUR 50,000,000.

2. Issues of Government Securities Held by Residents and Non-Residents

Government Securities Issued on the domestic market and Held by Non-Residents, BGN'000

Types of Government Securities	31.12.2023	31.01.2024
Government securities issued for budget financing	37,782.5	37,096.1
in BGN	30,718.0	29,928.0
in EUR	7,064.5	7,168.1
Total	37,782.5	37,096.1

Source: Ministry of Finance

Bulgarian Bonds Issued on International Capital Markets and

Held by Residents in the Banking Sector and Other Sectors, EUR million

Types of Government Securities	31.12.2023	31.01.2024
Bulgarian Eurobonds with a fixed interest rate of 2.950%, maturing in 2024, XS1083844503	927.36	927.76
Held by Banking sector	733.09	738.29
Held by Other sectors	194.27	189.47
Bulgarian Eurobonds with a fixed interest rate of 2.625%, maturing in 2027, XS1208855889	585.51	580.31
Held by Banking sector	442.89	442.89
Held by Other sectors	142.61	137.41
Bulgarian Eurobonds with a fixed interest rate of 3.125%, maturing in 2035, XS1208856341	189.75*	189.75
Held by Banking sector	77.03	77.03
Held by Other sectors	112.72*	112.72
Bulgarian Eurobonds with a fixed interest rate of 3.000%, maturing in 2028, XS1382696398	424.63	425.81
Held by Banking sector	321.05	322.03
Held by Other sectors	103.58	103.78
Bulgarian Eurobonds with a fixed interest rate of 0.375%, maturing in 2030, XS2234571425	665.42	665.72
Held by Banking sector	595.15	595.45
Held by Other sectors	70.28	70.275
Bulgarian Eurobonds with a fixed interest rate of 1.375%, maturing in 2050, XS2234571771	25.52	25.518
Held by Banking sector	13.00	13.00
Held by Other sectors	12.52	12.52
Bulgarian Eurobonds with a fixed interest rate of 4.125% maturing in 2029, XS2536817211	769.66	750.26
Held by Banking sector	528.09	508.09
Held by Other sectors	241.57	242.17
Bulgarian Eurobonds with a fixed interest rate of 4.625% maturing in 2034, XS2536817484	319.84	325.79
Held by Banking sector	209.95	222.84
Held by Other sectors	109.89	102.95
Bulgarian Eurobonds with a fixed interest rate of 4.500% maturing in 2033, XS2579483822/XS2579483319	573.51	574.06
Held by Banking sector	413.96	414.46
Held by Other sectors	159.55	159.60
Bulgarian Eurobonds with a fixed interest rate of 4.375% maturing 2031, XS2716887760	470.78	477.71
Held by Banking sector	381.73	371.66
Held by Other sectors	89.05	106.05
Bulgarian Eurobonds with a fixed interest rate of 4.875% maturing 2036, XS2716887844	212.22	235.16
Held by Banking sector	75.10	75.09
Held by Other sectors	137.12	160.07
Total	5,164.20*	5,177.85

*Revised data

Source: Bulgarian National Bank

3. Issues of Government Securities Held by Pension Funds, Pension Insurance, Insurance and Health Insurance Companies

Information about Bulgarian government securities issued on the domestic and international markets and held by non-banking financial institutions

		Pe	nsion funds and pens	ion insurance compani	ies	
Types of Government Securities	Currency	Universal Pension Funds	Professional Pension Funds	VPF (incl. those by professional scheme)	FLPP and FTPP	Total
1. Government securities issued on the domestic market		576,388	53,473	42,310	7,421	679,592
1.1. BGN-denominated	BGN	545,409	51,608	42,289	7,421	646,727
1.2. EUR-denominated	EUR	30,979	1,865	21	0	32,865
2. Government securities issued on the international capital markets		1,665,276	109,239	137,091	9,633	1,921,239
2.1. Bulgarian Eurobonds with a fixed interest rate of 2.95%, maturing in 2024, XS1083844503	EUR	225,648	8,298	3,152	2,863	239,961
2.2. Bulgarian Eurobonds with a fixed interest rate of 2.625%, maturing in 2027, XS1208855889	EUR	80,482	6,598	6,958	196	94,233
2.3. Bulgarian Eurobonds with a fixed interest rate of 3.125%, maturing in 2035, XS1208856341	EUR	0	0	124	952	1,076
2.4. Bulgarian Eurobonds with a fixed interest rate of 3.0%, maturing in 2028, XS1382696398	EUR	65,236	4,536	6,101	193	76,066
2.5. Bulgarian Eurobonds with a fixed interest rate of 0.375%, maturing in 2030, XS2234571425	EUR	50,637	4,221	2,755	262	57,875
2.6. Bulgarian Eurobonds with a fixed interest rate of 1.375%, maturing in 2050, XS2234571771	EUR	12,427	830	400	370	14,026
2.7. Bulgarian Eurobonds with a fixed interest rate of 4.125%, maturing in 2029, XS2536817211	EUR	379,167	28,890	33,718	818	442,593
2.8. Bulgarian Eurobonds with a fixed interest rate of 4.625%, maturing 2034, XS2536817484	EUR	155,421	10,742	19,693	996	186,852
2.9. Bulgarian Eurobonds with a fixed interest rate of 4.500%, maturing 2033, XS2579483822/XS2579483319	EUR	246,293	16,749	28,300	1 870	293,212
2.10. Bulgarian Eurobonds with a fixed interest rate of 4.375%, maturing 2031, XS2716887760	EUR	178,852	11,463	11,551	280	202,146
2.11. Bulgarian Eurobonds with a fixed interest rate of 4.875%, maturing 2036, XS2716887844	EUR	271,113	16,914	24,338	833	313,197

Notes: Data as of 29.02.2024. Data are given in BGN'000

Information about Bulgarian government securities issued on the domestic and international markets and held by non-banking financial institutions

		Insurance co	ompanies	Total
Types of Government Securities	Currency	General insurance companies	Life insurance companies	Total
1. Government securities issued on the domestic market		663,638	220,881	884,519
1.1. BGN-denominated	BGN	630,246	181,116	811,362
1.2. EUR-denominated	EUR	33,393	39,765	73,157
2. Government securities issued on the international markets		256,418	206,448	462,866
2.1. Bulgarian Eurobonds with a fixed interest rate of 2.95%, maturing in 2024, XS1083844503	EUR	62,403	9,569	71,973
2.2. Bulgarian Eurobonds with a fixed interest rate of 2.625%, maturing in 2027, XS1208855889	EUR	72,785	28,591	101,376
2.3. Bulgarian Eurobonds with a fixed interest rate of 3.125%, maturing in 2035, XS1208856341	EUR	8,013	125,448	133,461
2.4. Bulgarian Eurobonds with a fixed interest rate of 1.875%, maturing in 2023, XS1382693452	EUR	51,049	11,019	62,068
2.5. Bulgarian Eurobonds with a fixed interest rate of 3.0%, maturing in 2028, XS1382696398	EUR	46,329	6,480	52,808
2.6. Bulgarian Eurobonds with a fixed interest rate of 0.375%, maturing in 2030, XS2234571425	EUR	0	540	540
2.7. Bulgarian Eurobonds with a fixed interest rate of 1.375%, maturing in 2050, XS2234571771	EUR	1,447	0	1,447
2.8. Bulgarian Eurobonds with a fixed interest rate of 4.625%, maturing in 2034, XS2536817484	EUR	1,522	18,746	20,268
2.9. Bulgarian Eurobonds with a fixed interest rate of 4.500%, maturing 2033, XS2579483822/XS2579483319	EUR	12,362	6,056	18,418
2.10. Bulgarian Eurobonds with a fixed interest rate of 4.875%, maturing 2036, XS2716887844	EUR	508	0	508

Notes: Preliminary data as of 31.12.2023. Data are given in BGN'000

Source: Financial Supervision Commission

Source: Financial Supervision Commission

Information about Bulgarian government securities issued on the domestic and international markets and held by non-banking financial institutions*

Types of Government Securities	Currency	Other non-banking financial institutions (Investment firms and CIS)*
1. Government securities issued on the domestic market		0
1.1. BGN-denominated	BGN	0
2. Government securities issued on the international markets		15,847
2.1. Bulgarian Eurobonds with a fixed interest rate of 4.500%, maturing in 2033, XS2579483822/XS2579483319	EUR	15,184
2.2. Bulgarian Eurobonds with a fixed interest rate of 2.950%, maturing in 2024, XS1083844503	EUR	388
2.3. Bulgarian Eurobonds with a fixed interest rate of 4.875%, maturing in 2036, XS2716887844	EUR	275

Notes: Preliminary data as of 31.12.2023. Data are given in BGN'000

*The data relate only to the investment and trading portfolios of non-bank investment firms.

Source: Financial Supervision Commission

4. Size, Structure and Dynamics of Government and Government Guaranteed Debt

Government and Government Guaranteed Debt, million BGN

GOVERNMENT DEBT ¹	31.12.2023	31.01.2024	29.02.2024
Domestic government debt	10,615.4	10,615.4	10,615.4
I. GS issued on the domestic market (Bonds for financing the budget)	10,615.4	10,615.4	10,615.4
External Government Debt	29,898.6	29,897.5	29,896.9
I. Bonds issued on ICM	25,020.9	25,020.9	25,020.9
II. Loans	4,877.7	4,876.6	4,876.0
Government debt, total	40,514.0	40,512.9	40,512.3
Total government debt/GDP (%)	22.0*	19.7	19.7
GOVERNMENT GUARANTEED DEBT			
Domestic government guaranteed debt	57.4	164.2*	242.4
External government guaranteed debt	1,525.9*	1,524.1*	1,519.3
Government guaranteed debt, total	1,583.3*	1,688.3*	1,761.8
Government guaranteed debt/GDP (%)	0.9*	0.8	0.9

Government Debt Receipts and Payments (01.01–29.02.2024), million BGN

		Payments	made, incl.
Structure	Receipts (by principal)	Repayments (by principal)	Interest, discounts, premiums
Domestic government debt	0.0	0.0	21.4
I. GS issued on the domestic market (Bonds for financing the budget)	0.0	0.0	21.4
External government debt	0.0	0.0	132.9
I. Bonds issued on ICM	0.0	0.0	132.0
II. Loans	0.0	0.0	0.9
Total	0.0	0.0	154.3

Notes:

¹"Government debt" is any debt issued pursuant to the Government Debt Law.

Debt at nominal value.

The following GDP estimates are used for the calculations:

- 2023 – BGN 183,743 million (NSI data);

- 2024 – BGN 205,849 million (According MoF Autumn Macroeconomic Forecast 2023).

*Revised data

The conversion of debt into BGN is at a fixed exchange rate of 1 EUR = 1.95583 BGN and at the BNB central exchange rate for the respective foreign currencies at the end of the respective periods - https://www.bnb.bg/Statistics/StExternalSector/StExchangeRates/StERForeignCurrencies/index.htm

Due to rounding (in totals and percentages) some total positions in the tables and graphs are not exhausted from the constituent numbers.

CENTRAL GOVERNMENT DEBT AND GUARANTEES Monthly Bulletin / February 2024 ISSN 2367-868X The contents of the bulletin may be quoted or reproduced without further permission. Due acknowledgment is requested. Published by the Ministry of Finance Government Debt Directorate tel. (+359 2) 9859 2464 https://www.minfin.bg/en/statistics/20 Ministry of Finance address in Reuters: MFBG01