CENTRAL GOVERNMENT DEBT AND GUARANTEES

ISSN 2367-868X

MONTHLY BULLETIN OF THE MINISTRY OF FINANCE

APRIL 2023

Abbreviations used:

CEB - Council of Europe Development Bank

CG - Central Government

CIS – Collective investment schemes, which under Bulgarian law are investment companies of open and closed-end type and mutual funds

Euratom – European Atomic Energy Community

EC - European Commission

EU - European Union

FLPP - Fund for Lifelong Pensions Payments

FPP - Fund for Pension Payments

FTPP - Fund for Term Pension Payments

GDP - Gross Domestic Product

GMTN Programme - Global Medium Term Note (Bonds) Programme

GS – Government Securities

ICM – International Capital Markets

JICA - Japan International Cooperation Agency

MoF - Ministry of Finance

PPF - Professional pension fund

UPF - Universal pension fund

VPF - Voluntary pension fund

VPFPS - Voluntary pension fund by professional scheme

1.

Structure and Dynamics of Central Government Debt

By end-April 2023 central government debt¹ totalled BGN 37,892.4 million in nominal terms, including domestic debt of BGN 11,119.6 million and external debt of BGN 26,772.9 million.

In the central government debt structure, at the end of the period domestic debt amounts to 29.3%, and external debt – to 70.7%.

* "Central Government debt" means the debt of the central government according to the Council Regulation (EC) № 479/2009 of 25 May 2009 on the application of the Protocol on the excessive deficit procedure annexed to the Treaty establishing the European Community.

The list of the units included in the central government subsector in addition to government bodies and institutions as per the European System of National and Regional Accounts in the Community (ESA 2010) and the Eurostat Manual on Government Debt and Deficit (EC) can be found HERE.

Central Government Debt Amount, million BGN

Structure	31.12.2022	31.01.2023	28.02.2023	31.03.2023	30.04.2023
Domestic debt	11,124.3	11,135.5*	11,122.3*	11,129.7*	11,119.6
I. GS issued on the domestic market (Bonds for financing the budget)	10,746.0	10,746.0	10,746.0	10,746.0	10,746.0
II. Domestic government loans	22.9	22.1	21.1	22.4	20.7
III. Domestic loans of units within subsector CG	355.4	367.3*	355.2*	361.3*	352.9
External Debt	25,969.0	28,902.5	28,900.9	26,781.4	26,772.9
I. Bonds issued on ICM	19,588.6	22,522.3	22,522.3	20,404.9	20,404.9
II. Loans	6,380.4	6,380.1	6,378.6	6,376.6	6,368.0
1. Government Loans	3,785.5	3,785.5	3,785.5	3,785.5	3,785.5
1.1. World Bank	207.3	207.3	207.3	207.3	207.3
1.2. European Union (incl. EC and EIB)	3,578.2	3,578.2	3,578.2	3,578.2	3,578.2
2. Other Government Loans	859.6	859.6	859.6	859.6	859.6
2.1. Schuldschein transferable loans	507.5	507.5	507.5	507.5	507.5
2.2. CEB	352.0	352.0	352.0	352.0	352.0
3. Government investment loans	688.9	688.7	687.1	671.4	662.8
4. External loans of units within subsector CG	1,046.4	1,046.4	1,046.4	1,060.1	1,060.1
Central Government debt, total	37,093.3	40,038.0*	40,023.2*	37,911.1*	37,892.4
Total Central government debt/GDP (%)	22.4	21.7	21.7	20.5	20.5
Domestic central government debt/GDP (%)	6.7	6.0	6.0	6.0	6.0
External central government debt/GDP (%)	15.7	15.7	15.7	14.5	14.5

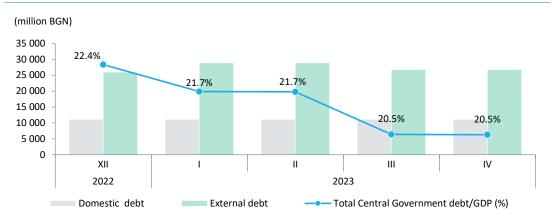
Notes:

- 1. Debt at nominal value;
- 2. The following GDP estimates are used for the calculations:
 - 2022 BGN 165,384 million (NSI data);
 - 2023 BGN 184,486 million (MoF preliminary data).
- 3. The conversion of debt into BGN is at a fixed exchange rate of 1 EUR = 1.95583 BGN and at the BNB central exchange rate for the respective foreign currencies at the end of the respective periods:

https://www.bnb.bg/Statistics/StExternalSector/StExchangeRates/StERForeignCurrencies/index.htm

- 4. The data are consolidated within the subsector Central Government, liabilities in the form of debt instruments that are assets for units included in the subsector are eliminated (assets as of 30.04.2023 in the amount of BGN 337.0 mln).
- 5. Information about the size, structure and dynamics of government and government guaranteed debt (issued pursuant to the Government Debt Law) and published until May 2016 in the bulletin "Government debt" is contained in the Appendix 4 on p. 11. 6. Preliminary data.
- *Revised data.

Dynamics of Domestic and External Central Government Debt




By end-April the central government debt to GDP ratio came to 20.5%.

Domestic and external central government debt to GDP ratio accounted for 6.0% and 14.5% respectively.

In the structure of the debt by instrument as of the end of the period Eurobonds issued on the International capital markets continued to comprise the largest share (53.9%), followed by GS issued on the domestic market (28.4%) and loans (17.8%).

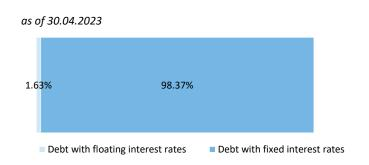
Structure of Central Government Debt by Instrument



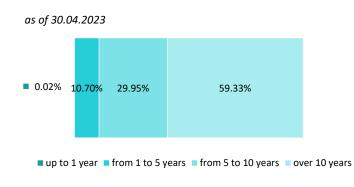
Central Government Debt Currency Structure of Outstanding Debt



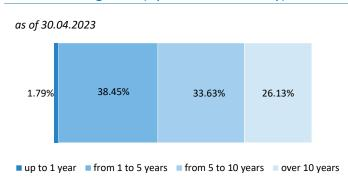
Central Government Debt Interest Rate Structure of Outstanding Debt



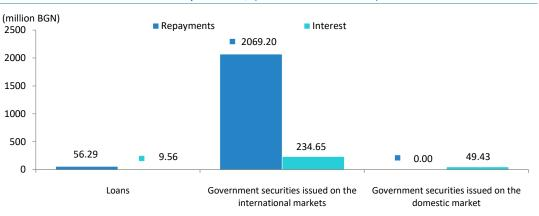
Central Government Debt Maturity Structure of Outstanding Debt (by Original Maturity)



Central Government Debt Maturity Structure of Outstanding Debt (by Residual Maturity)

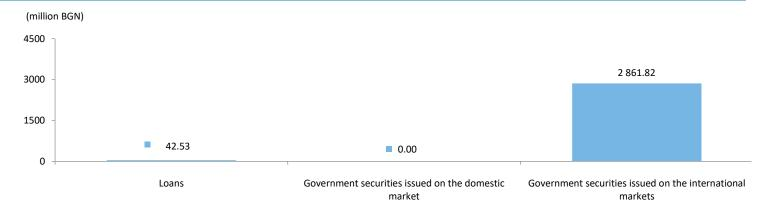


Central Government Debt Payments*, (01.01-30.04.2023)



Central government debt payments at the end of April 2023 amounted to BGN 2,419.1 million, of which BGN 2,125.5 million repayments and BGN 293.6 million interests.

Debt Financing Central Government subsector* (01.01-30.04.2023)

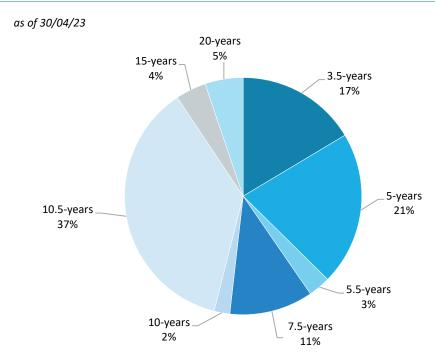


^{*} The data are by principal and are consolidated within the subsector Central Government

Government Securities Issues

In April 2023 the Ministry of Finance did not issue government securities under Ordinance № 5.

Issues of GS issued for financing the budget



^{*}The data are consolidated within the subsector Central Government

Outstanding Government Securities Issues as of 30/04/2023

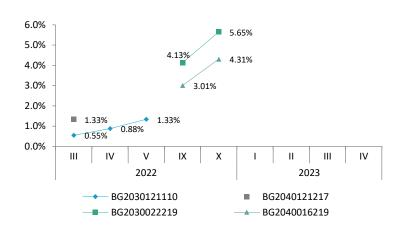
Original Maturity	ISIN of the Issue	Currency	Date of issuing	Maturity date	Nominal value of the offer (thousand)	Total nominal value of the bids received (thousand)	Total nominal value of the bids approved (thousand)	Average price of the bids approved per BGN/EUR 100	Interest rate	Bid-to- cover ratio	Average annual yield
3.5-year	BG2030121110	BGN	17.11.2021	17.05.2025	1,800,000.00	3,161,014.00	1,800,000.00	98.00	0.00%	1.76	0.65%
5-year	BG2030020114	BGN	15.01.2020	15.01.2025	800,000.00	1,459,850.00	600,000.00	100.25	0.01%	1.82	-0.04%
5-year	BG2030021112	BGN	24.02.2021	24.02.2026	1,700,000.00	2,549,810.00	1,700,000.00	99.95	0.00%	1.50	0.02%
5.5-year	BG2030022219	BGN	28.09.2022	28.03.2028	400,000.00	412,050.00	330,500.00	92.06	3.20%	1.03	4.96%
7.5-year	BG2040121217	BGN	24.11.2021	24.05.2029	1,000,000.00	1,407,845.00	1,000,000.00	95.48	0.25%	1.41	0.91%
7.5-year	BG2040117215	BGN	27.09.2017	27.03.2025	250,000.00	612,650.00	250,000.00	102.24	0.80%	2.45	0.49%
10-year	BG2040115219	BGN	22.04.2015	22.04.2025	300,000.00	583,316.45	235,000.00	99.55	2.30%	1.94	2.37%
10.5-year	BG2040016219	BGN	27.01.2016	27.07.2026	1,100,000.00	1,432,938.00	802,750.00	95.81	2.25%	1.30	3.32%
10.5-year	BG2040017217	BGN	25.01.2017	25.07.2027	350,000.00	752,100.00	339,500.00	101.99	1.95%	2.15	1.74%
10.5-year	BG2040013216	BGN	09.01.2013	09.07.2023	400,000.00	822,729.40	350,000.00	104.31	4.00%	2.06	3.52%
10.5-year	BG2040014214	BGN	15.01.2014	15.07.2024	380,000.00	902,040.00	380,000.00	105.61	4.00%	2.37	3.37%
10.5-year	BG2040015211	BGN	14.01.2015	14.07.2025	50,000.00	181,030.00	50,000.00	100.24	3.10%	3.62	3.09%
10.5-year	BG2040119211	BGN	21.06.2019	21.12.2029	1,000,000.00	1,757,430.00	1,000,000.00	101.93	0.50%	1.76	0.31%
10.5-year	BG2040021219	BGN	17.02.2021	17.08.2031	1,300,000.00	1,935,250.00	1,100,000.00	97.74	0.10%	1.49	0.34%
15-year	BG2040210218	EUR	29.09.2010	29.09.2025	45,000.00	311,355.00	234,105.00	94.24	5.75%	6.92	6.45%
20-year	BG2040019213	BGN	21.06.2019	21.06.2039	695,000.00	907,461.92	569,780.00	100.40	1.50%	1.31	1.48%

Notes:

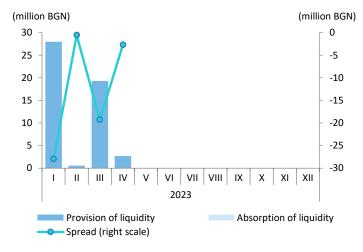
Conducted Auctions 2023

Auction Date	Payment Date	ISIN of the Issue	Currency	Interest rate	Issue Date	Maturity Date	Original Maturity	Nominal value of the offer (thousand)	Total nominal value of the bids received (thousand)	Total nominal value of the bids approved (thousand)	Average price of the bids approved per BGN/EUR 100	Average annual yield	Bid-to- cover ratio
January	-	-	-	-	-	-	-	-	-	-	-	-	-
February	-	-	-	-	-	-	-	-	-	-	-	-	-
March	-	-	-	-	-	-	-	-	-	-	-	-	-
April	-	-	-	-	-	-	-	-	-	-	-	-	-

Yield of Primary Market Government Securities – by Issue



Liquidity Provision and Absorption through Government Securities Maturities and Issues

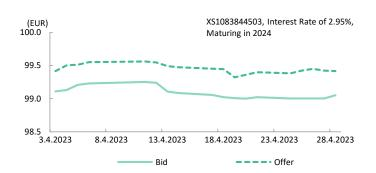


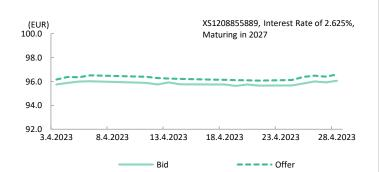
^{1.} The GS yield is calculated on the basis of ISMA – International Yield.

² The average price and the average yield of the bonds outstanding are calculated for the total issued volume of the issues.

Quotations and Yield of Bulgarian Bonds Issued in International Capital Markets

Bid and Offer Quotations of EUR-denominated Bulgarian Bonds

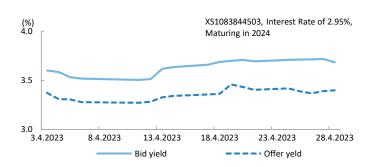


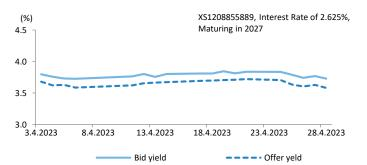


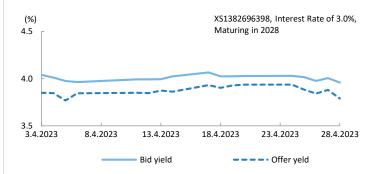


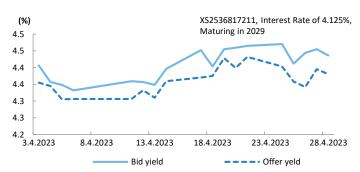


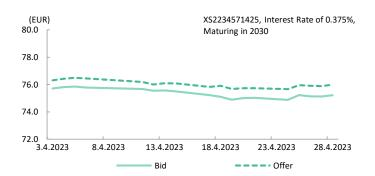
Bid and Offer Yield Quotations of EUR-denominated Bulgarian Bonds

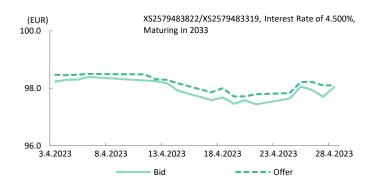


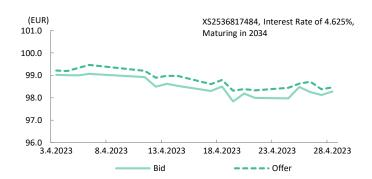


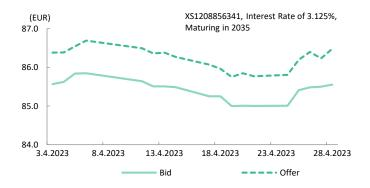


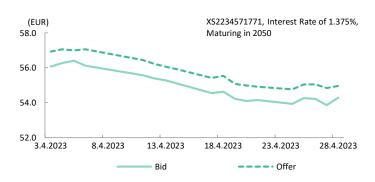


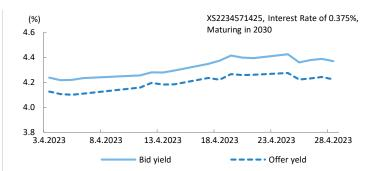


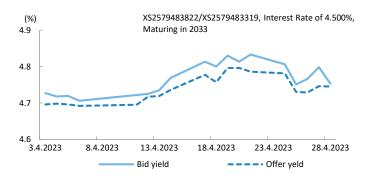


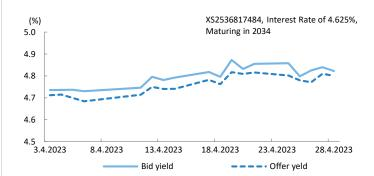


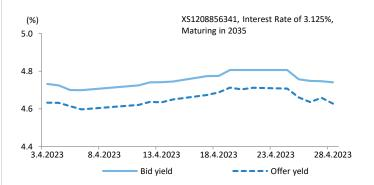


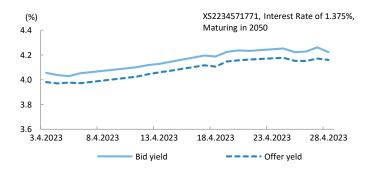












3.

Central Government Guarantees Structure and Dynamics

By end-April 2023 central government guarantees totalled BGN 600.8 million in nominal terms, including external central government guarantees of BGN 539.8 million and domestic central government guarantees of BGN 60.9 million.

The central government guaranteed debt to GDP ratio is 0.3%.

At the end of April 2023 central government guaranteed debt payments amounted to BGN 4,881.9 thousand, including principal payments of BGN 3,452.6 thousand and interest payments of BGN 1,429.4 thousand.

Received debt financing under the government guaranteed loans amounted to BGN 1,794.2 thousand.


Central Government Guarantees, million BGN

Structure	31.12.2022	31.01.2023	28.02.2023	31.03.2023	30.04.2023
Central government guaranteed debt	603.1	603.0	602.6	601.7	600.8
I. Domestic central government guaranteed debt	62.4	62.3	62.3	61.5	60.9
Guarantees under the Student and Doctoral-Candidate Loans Act	62.4	62.3	62.3	61.5	60.9
II. External central government guaranteed debt	540.7	540.6	540.3	540.2	539.8
1. European Union (incl. EC and EIB)	528.6	528.6	528.6	528.4	528.4
2. Other (JICA)	12.1	12.1	11.7	11.8	11.4
Central government guaranteed debt/GDP (%)	0.4	0.3	0.3	0.3	0.3

Notes:

- 1. Debt at nominal value.
- 2. The following GDP estimates are used for the calculations:
- 2022 BGN 165,384 million (NSI data);
- 2023 BGN 184,486 million (MoF preliminary data).
- 3. The conversion of debt into BGN is at a fixed exchange rate of 1 EUR = 1.95583 BGN and at the BNB central exchange rate for the respective foreign currencies at the end of the respective periods: https://www.bnb.bg/Statistics/StExternalSector/StExchangeRates/StERForeignCurrencies/index.htm
- 4. For statistical reporting purposes, loans of units of the sector "General government" (incl. "Central government" subsector, "Local government" subsector and "Social security funds" subsector), for which has issued state guarantees are recorded as debt of the relevant subsector of "General government" to which they belong.
- 5. Preliminary data.

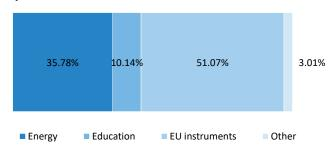
Central Government Guaranteed Debt Currency Structure



At the end of the period the share of debt in EUR reached 88.0%, that in BGN was 10.1%, in other currencies 1.9%.

Central Government Guaranteed Debt Structure by Sector





In the structure of central government guaranteed debt by sector EU instruments* occupied the largest share (51.1%), followed by Energy (35.8%), Education (10.1%) and Other (3.0%).

*for funding of Covid-19 measures of the Member States

Central Government Guaranteed Debt Interest Rate Structure In April, the central government guaranteed debt with fixed interest rates is 100%.

4. Appendices

1. Bulgarian Bonds Issued on the International Capital Markets

	Bulgarian Eurobonds issued on ICM, with a fixed interest rate of 2.950%, maturing on 3 September 2024	Bulgarian Eurobonds issued on ICM under the GMTN Programme, with a fixed interest rate of 2.625%, maturing on 26 March 2027	Bulgarian Eurobonds issued on ICM under the GMTN Programme, with a fixed interest rate of 3.0%, maturing on 21 March 2028	Bulgarian Eurobonds issued on ICM under the GMTN Programme, with a fixed interest rate of 4.125% maturing on 23 September 2029	Bulgarian Eurobonds issued on ICM under the GMTN Programme, with a fixed interest rate of 0.375%, maturing on 23 September 2030	Bulgarian Eurobonds issued on ICM under the GMTN Programme, with a fixed interest rate of 4.500% maturing on 27 January 2033	Bulgarian Eurobonds issued on ICM under the GMTN Programme, with a fixed interest rate of 4.625% maturing on 23 September 2034	Bulgarian Eurobonds issued on ICM under the GMTN Programme, with a fixed interest rate of 3.125%, maturing on 26 March 2035*	Bulgarian Eurobonds issued on ICM under the GMTN Programme, with a fixed interest rate of 1.375%, maturing on 23 September 2050
ISSUER	REPUBLIC OF BULGARIA	REPUBLIC OF BULGARIA	REPUBLIC OF BULGARIA	REPUBLIC OF BULGARIA	REPUBLIC OF BULGARIA	REPUBLIC OF BULGARIA	REPUBLIC OF BULGARIA	REPUBLIC OF BULGARIA	REPUBLIC OF BULGARIA
Format	Reg S	Reg S	Reg S	Reg S	Reg S	Reg S/Rule 144A	Reg S	Reg S	Reg S
Credit Ratings of the Issuer	Baa2(Moody's)/ BBB-(S&P)/BBB- (Fitch)	Baa2(Moody's)/ BB+ (S&P)/BBB- (Fitch)	Baa2(Moody's)/ BB+(S&P)/BBB- (Fitch)	Baa1(Moody's) BBB(S&P)/BBB (Fitch)	Baa2(Moody's)/ BBB(S&P)/BBB (Fitch)	Baa1(Moody's)/ BBB(S&P)/BBB (Fitch)	Baa1(Moody's)/ BBB(S&P)/BBB (Fitch)	Baa2(Moody's)/ BB+(S&P)/BBB- (Fitch)	Baa2(Moody's)/ BBB(S&P)/BBB (Fitch)
Issue's Rating	Baa2 (Moody's)/ BBB- (S&P)/BBB- (Fitch)	Baa2 (Moody's)/ BB+ (S&P)/BBB- (Fitch)	Baa2(Moody's)/ BB+(S&P)/BBB- (Fitch)	Baa1(Moody's)/ BBB(Fitch)	Baa2(Moody's)/ BBB(Fitch)	Baa1(Moody's)/ BBB(Fitch)	Baa1(Moody's)/ BBB(Fitch)	Baa2 (Moody's)/ BB+ (S&P)/BBB- (Fitch)	Baa2(Moody's)/ BBB(Fitch)
Lead Managers	Citi, HSBC, JP Morgan	Citi, HSBC (B&D), SG CIB, UniCredit	BNP Paribas, Citigroup GML, JP Morgan S. plc, UniCredit Bank AG	BNP Paribas, Citigroup GME AG, J.P. Morgan SE, UniCredit Bank AG	BNP Paribas, Citigroup GML, JP Morgan S. plc, UniCredit Bank AG	BNP Paribas, Citigroup GME AG, J.P. Morgan SE, UniCredit Bank AG	BNP Paribas, Citigroup GME AG, J.P. Morgan SE, UniCredit Bank AG	Citi, HSBC (B&D), SG CIB, UniCredit/ Goldman Sachs International	BNP Paribas, Citigroup GML, JP Morgan S. plc, UniCredit Bank AG
Currency Denomination	EUR	EUR	EUR	EUR	EUR	EUR	EUR	EUR	EUR
Nominal Value	1,493,000,000	1,000,000,000	850,000,000	1,500,000,000	1,250,000,000	1,500,000,000	750,000,000	900,000,000*	1,250,000,000
Pricing Date	26.06.2014	19.03.2015	14.03.2016	15.09.2022	15.09.2020	17.01.2023	15.09.2022	19.03.2015/ 13.11.2015	15.09.2020
Settlement Date	03.07.2014	26.03.2015	21.03.2016	23.09.2022	23.09.2020	27.01.2023	23.09.2022	26.03.2015/ 20.11.2015	23.09.2020
Maturity	03.09.2024	26.03.2027	21.03.2028	23.09.2029	23.09.2030	27.01.2033	23.09.2034	26.03.2035	23.09.2050
Date of Interest Payments	Payable annually on 3 September, first interest payment on 3.09.2015	Payable annually on 26 March, first interest payment on 26.03.2016	Payable annually on 21 March, first interest payment on 21.03.2017	Payable annually on 23 September, first interest payment on 23.09.2023	Payable annually on 23 September, first interest payment on 23.09.2021	Payable annually on 27 January, first interest payment on 27.01.2024	Payable annually on 23 September, first interest payment on 23.09.2023	Payable annually on 26 March, first interest payment on 26.03.2016	Payable annually or 23 September, first interest payment or 23.09.2021
Interest Coupon	2.950%	2.625%	3.000%	4.125%	0.375%	4.500%	4.625%	3.125%	1.375%
Issue Price	99.085	98.918	98.237	98.690	99.863	97.815	98.227	97.982/88.514	97.566
Yield	3.055%	2.732%	3.179%	4.346%	0.389%	4.780%	4.823%	3.264%/3.989%	1.476%
Receipts	1,478,816,500	989,180,000	835,014,500	1,480,350,000	1,248,287,500	1,467,225,000	736,702,500	832,847,000/ 44,257,000	1,219,575,000
Interest Rate Convention	ACT/ACT	ACT/ACT	ACT/ACT	ACT/ACT	ACT/ACT	ACT/ACT	ACT/ACT	ACT/ACT	ACT/ACT
Registrar	Luxembourg Stock Exchange	Luxembourg Stock Exchange	Luxembourg Stock Exchange	Luxembourg Stock Exchange	Luxembourg Stock Exchange	Luxembourg Stock Exchange	Luxembourg Stock Exchange	Luxembourg Stock Exchange	Luxembourg Stock Exchange
ISIN	XS1083844503	XS1208855889	XS1382696398	XS2536817211	XS2234571425	Reg S XS2579483319/ Rule 144A XS2579483822	XS2536817484	XS1208856341	XS2234571771
Legislation	English	English	English	English	English	English	English	English	English
Bond Format	Registered	Registered	Registered	Registered	Registered	Registered	Registered	Registered	Registered

 $^{{}^{\}ast}$ The placed volumes of the issue in the amount of EUR 850,000,000 and EUR 50,000,000.

2. Issues of Government Securities Held by Residents and Non-Residents

Government Securities Issued on the domestic market and Held by Non-Residents, BGN'000

Types of Government Securities	31.12.2022	31.01.2023	28.02.2023	31.03.2023
Government securities issued for budget financing	36,036.6	35,248.0	35,248.0	37,119.6
in BGN	28,972.1	28,555.1	28,555.1	30,055.1
in EUR	7,064.5	6,692.9	6,692.9	7,064.5
Total	36,036.6	35,248.0	35,248.0	37,119.6

Source: Ministry of Finance

Bulgarian Bonds Issued on International Capital Markets and Held by Residents in the Banking Sector and Other Sectors, EUR million

Types of Government Securities	31.12.2022	31.01.2023	28.02.2023	31.03.2023
Bulgarian Eurobonds with a fixed interest rate	207.77	007.40	020.20*	024.72
of 2.950%, maturing in 2024, XS1083844503	897.77	907.49	920.28*	924.73
Held by Banking sector	693.43	697.68	697.57	710.99
Held by Other sectors	204.34	209.81	222.71*	213.74
Bulgarian Eurobonds with a fixed interest rate of	CO1 C2	C12.71	C00 CF	644.22
2.625%, maturing in 2027, XS1208855889	601.63	613.71	609.65	611.33
Held by Banking sector	399.63	415.11	410.83	415.83
Held by Other sectors	202.00	198.60	198.82	195.49
Bulgarian Eurobonds with a fixed interest rate of	196.78	197.32	197.32	195.87
3.125%, maturing in 2035, XS1208856341	150.76	197.32	197.52	193.67
Held by Banking sector	77.43	77.43	77.43	77.03
Held by Other sectors	119.35	119.88	119.88	118.83
Bulgarian Eurobonds with a fixed interest rate of 1.875%, maturing in 2023, XS1382693452	842.39	840.93	846.93*	-
Held by Banking sector	658.55	662.04	669.39*	-
Held by Other sectors	183.84	178.89	177.54	-
Bulgarian Eurobonds with a fixed interest rate of	412.04	417.24	400.74	407.21
3.000%, maturing in 2028, XS1382696398	412.04	417.24	409.74	407.31
Held by Banking sector	314.28	313.28	306.28	304.78
Held by Other sectors	97.76	103.96	103.46	102.53
Bulgarian Eurobonds with a fixed interest rate of	644.60	644.09	643.73	643.23
0.375%, maturing in 2030, XS2234571425	044.00	044.03	043.73	043.23
Held by Banking sector	574.15	574.15	574.15	574.15
Held by Other sectors	70.45	69.94	69.58	69.08
Bulgarian Eurobonds with a fixed interest rate of 1.375%, maturing in 2050, XS2234571771	25.33	25.33	25.33	25.33
Held by Banking sector	13.00	13.00	13.00	13.00
Held by Other sectors	12.33	12.33	12.33	12.33
Bulgarian Eurobonds with a fixed interest rate of	540.44	540.20	554.07	570.74
4.125% maturing in 2029, XS2536817211	548.14	549.20	554.97	578.71
Held by Banking sector	357.00	357.22	357.70	380.30
Held by Other sectors	191.14	191.98	197.27	198.42
Bulgarian Eurobonds with a fixed interest rate of	217.53	219.08*	223.28*	249.38
4.625% maturing in 2034, XS2536817484	217.33	213.06	223.20	245.50
Held by Banking sector	143.50	143.50	143.50	169.75
Held by Other sectors	74.03	75.58*	79.78*	79.63
Bulgarian Eurobonds with a fixed interest rate of	_	218.00*	246.99*	265.72
4.500% maturing in 2033, XS2579483822/XS2579483319	-	210.00	240.33	203./2
Held by Banking sector	-	152.15	172.15	184.65
Held by Other sectors	-	65.85*	74.84*	81.07
Total	4,386.21	4,632.38*	4,678.22*	3,901.61

^{*}Revised data.

Source: Bulgarian National Bank

3. Issues of Government Securities Held by Pension Funds, Pension Insurance, Insurance and Health Insurance Companies

Information about Bulgarian government securities issued on the domestic and international markets and held by non-banking financial institutions

		Pe	nsion funds and pensi	ion insurance companie	es	
Types of Government Securities	Currency	Universal Pension Funds	Professional Pension Funds	VPF (incl. those by professional scheme)	FLPP and FTPP	Total
1. Government securities issued on the domestic market		650,835	63,172	48,324	7,073	769,404
1.1. BGN-denominated	BGN	622,565	62,758	48,303	7,073	740,699
1.2. EUR-denominated	EUR	28,270	414	21	0	28,705
2. Government securities issued on the international capital markets		1,202,447	79,212	95,231	6,617	1,383,507
2.1. Bulgarian Eurobonds with a fixed interest rate of 2.95%, maturing in 2024, XS1083844503	EUR	259,398	8,020	8,095	2,875	278,388
2.2. Bulgarian Eurobonds with a fixed interest rate of 2.625%, maturing in 2027, XS1208855889	EUR	182,374	16,684	11,688	190	210,937
2.3. Bulgarian Eurobonds with a fixed interest rate of 3.125%, maturing in 2035, XS1208856341	EUR	4,029	0	112	558	4,699
2.4. Bulgarian Eurobonds with a fixed interest rate of 3.0%, maturing in 2028, XS1382696398	EUR	86,732	4,668	6,713	186	98,299
2.5. Bulgarian Eurobonds with a fixed interest rate of 0.375%, maturing in 2030, XS2234571425	EUR	40,965	3,476	1,673	54	46,169
2.6. Bulgarian Eurobonds with a fixed interest rate of 1.375%, maturing in 2050, XS2234571771	EUR	11,141	744	359	370	12,614
2.7. Bulgarian Eurobonds with a fixed interest rate of 4.125%, maturing in 2029, XS2536817211	EUR	324,747	22,993	29,563	485	377,788
2.8. Bulgarian Eurobonds with a fixed interest rate of 4.625%, maturing 2034, XS2536817484	EUR	114,586	10,058	14,791	324	139,760
2.9. Bulgarian Eurobonds with a fixed interest rate of 4.500%, maturing 2033, XS2579483822/XS2579483319	EUR	178,475	12,569	22,236	1,573	214,853

Notes: Data as of 28.04.2023. Data are given in BGN'000 $\,$

Source: Financial Supervision Commission

Information about Bulgarian government securities issued on the domestic and international markets and held by non-banking financial institutions

		Insurance co	Total	
Types of Government Securities	Currency	General insurance companies	Life insurance companies	Total
1. Government securities issued on the domestic market		608,405	275,505	883,910
1.1. BGN-denominated	BGN	574,844	205,460	780,304
1.2. EUR-denominated	EUR	33,561	70,045	103,607
2. Government securities issued on the international markets		229,572	200,388	429,960
2.1. Bulgarian Eurobonds with a fixed interest rate of 2.95%, maturing in 2024, XS1083844503	EUR	61,398	11,970	73,367
2.2. Bulgarian Eurobonds with a fixed interest rate of 2.625%, maturing in 2027, XS1208855889	EUR	61,633	28,139	89,772
2.3. Bulgarian Eurobonds with a fixed interest rate of 3.125%, maturing in 2035, XS1208856341	EUR	7,546	129,963	137,509
2.4. Bulgarian Eurobonds with a fixed interest rate of 1.875%, maturing in 2023, XS1382693452	EUR	16,832	2,514	19,346
2.5. Bulgarian Eurobonds with a fixed interest rate of 3.0%, maturing in 2028, XS1382696398	EUR	36,873	10,702	47,575
2.6. Bulgarian Eurobonds with a fixed interest rate of 0.375%, maturing in 2030, XS2234571425	EUR	45,291	6,365	51,655
2.7. Bulgarian Eurobonds with a fixed interest rate of 1.375%, maturing in 2050, XS2234571771	EUR	0	465	465
2.8. Bulgarian Eurobonds with a fixed interest rate of 4.625%, maturing in 2034, XS2536817484	EUR	0	10,270	10,270

Notes: Preliminary data as of 31.12.2022. Data are given in BGN'000

Source: Financial Supervision Commission

Information about Bulgarian government securities issued on the domestic and international markets and held by non-banking financial institutions*

Types of Government Securities	Currency	Other non-banking financial institutions (Investment firms and CIS)*
1. Government securities issued on the domestic market		0
1.1. BGN-denominated	BGN	0
2. Government securities issued on the international markets		188
2.1. Bulgarian Eurobonds with a fixed interest rate of 0.375%, maturing in 2030, XS2234571425	EUR	188

Notes: Preliminary data. Data are given in BGN'000 as of 31.12.2022.

Source: Financial Supervision Commission

4. Size, Structure and Dynamics of Government and Government Guaranteed Debt

Government and Government Guaranteed Debt, million BGN

GOVERNMENT DEBT ¹	31.12.2022	31.01.2023	28.02.2023	31.03.2023	30.04.2023
omestic government debt	10,965.4	10,965.4	10,965.4	10,965.4	10,965.4
I. GS issued on the domestic market (Bonds for financing the budget)	10,965.4	10,965.4	10,965.4	10,965.4	10,965.4
External Government Debt	25,160.3	28,093.8	28,092.2	25,839.0	25,830.5
I. Bonds issued on ICM	19,826.2	22,760.0	22,760.0	20,522.5	20,522.5
II. Loans	5,334.0	5,333.8	5,332.2	5,316.5	5,307.9
Government debt, total	36,125.7	39,059.2	39,057.6	36,804.4	36,795.9
Total government debt/GDP (%)	21.8	21.2	21.2	19.9	19.9
GOVERNMENT GUARANTEED DEBT					
Domestic government guaranteed debt	62.4	62.3	62.3	61.5	60.9
External government guaranteed debt	1,638.5	1,638.0	1,631.3	1,631.4	1,628.7
Government guaranteed debt, total	1,700.9	1,700.4	1,693.5	1,692.9	1,689.6
Government guaranteed debt/GDP (%)	1.0	0.9	0.9	0.9	0.9

Government Debt Receipts and Payments (01.01-30.04.2023), million BGN

		Payments made, incl.			
Structure	Receipts (by principal)	Repayments (by principal)	Interest, discounts, premiums		
Domestic government debt	0.0	0.0	50.5		
I. GS issued on the domestic market (Bonds for financing the budget)	0.0	0.0	50.5		
External government debt	2,869.6	2,219.7	246.5		
I. Bonds issued on ICM	2,869.6	2,197.0	238.6		
II. Loans	0.0	22.7	7.9		
Total	2,869.6	2,219.7	297.0		

Notes:

¹"Government debt" is any debt issued pursuant to the Government Debt Law. Debt at nominal value.

The following GDP estimates are used for the calculations:

- 2022 BGN 165,384 million (NSI data);
- 2023 BGN 184,486 million (MoF preliminary data).

The conversion of debt into BGN is at a fixed exchange rate of 1 EUR = 1.95583 BGN and at the BNB central exchange rate for the respective foreign currencies at the end of the respective periods - https://www.bnb.bg/Statistics/StExternalSector/StExchangeRates/StExForeignCurrencies/index.htm

Due to rounding (in totals and percentages) some total positions in the tables and graphs are not exhausted from the constituent.

CENTRAL GOVERNMENT DEBT AND GUARANTEES

Monthly Bulletin / April 2023 ISSN 2367-868X

The contents of the bulletin may be quoted or reproduced without further permission. Due acknowledgment is requested.

Published by the Ministry of Finance Government Debt Directorate tel. (+359 2) 9859 2464 https://www.minfin.bg/en/statistics/20 Ministry of Finance address in Reuters: MFBG01

^{*}The data relate only to the investment and trading portfolios of non-bank investment firms.