CENTRAL GOVERNMENT DEBT AND GUARANTEES

MONTHLY BULLETIN

101.43 Last 106.58 ¥ 3.0

JANUARY 2020

ISSN 2367-868X

Abreviations used:

CEB – Council of Europe Development Bank
CG – Central Government
CIS – collective investment schemes, which under Bulgarian law are investment companies of open and closed-end type and mutual funds
Euratom – European Atomic Energy Community
GDP – Gross Domestic Product
GMTN Programme – Global Medium Term Note (Bonds) Programme

GS – Government Securities

- ICM International Capital Markets
- JBIC Japan Bank for International Cooperation

MoF – Ministry of Finance

PPF – Professional pension fund **UPF** – Universal pension fund

VPF – Voluntary pension fund

VPFPS – Voluntary pension fund by professional scheme

1. Structure and Dynamics of Central Government Debt

By end-January 2020 central government debt¹ totalled BGN 23,632.0 million in nominal terms, including domestic debt of BGN 5,912.2 million and external debt of BGN 17,719.8 million. In the central government debt structure, at the end of the period domestic debt amounts to 25.0 %, and external debt – to 75.0 %.

Central Government Debt Amount, million BGN

Structure	as of 31.12.2019	as of 31.01.2020
Domestic debt	5,837.2	5,912.2
I. GS issued for financing the budget	5,469.3	5,546.6
1. Treasury bonds	5,469.3	5,546.6
II. Domestic government loans	143.2	141.4
III. Domestic loans of units within subsector CG	224.6	224.2
External Debt	17,718.7	17,719.8
I. Bonds issued in ICM	12,980.8	12,980.8
II. Loans	4,737.8	4,739.0
1. Government Loans	1,694.4	1,694.4
1.1. World Bank	458.3	458.3
1.2. European Union	1,236.1	1,236.1
2. Other Government Loans	753.0	753.0
2.1. Schuldschein transferable loans	567.2	567.2
2.2 CEB	185.8	185.8
3. Government investment loans	1,115.3	1,116.5
4. External loans of units within subsector CG	1,175.2	1175.1
Central Government debt, total	23,555.9	23,632.0
Total Centrral government debt/GDP (%)	19.9	18.6
Domestic central government debt/GDP (%)	4.9	4.7
External central government debt/GDP (%)	14.9	14.0

Notes:

1. Debt at nominal value.

2. The following GDP estimates are used for the calculations:

- 2019 - BGN 118,625 million (MoF)

- 2020 - BGN 126,769 milion (MoF).

3. Debt is recalculated in BGN based on end-of-period BNB central exchange rates of the relevant currencies against the Bulgarian lev by the end of the corresponding period.

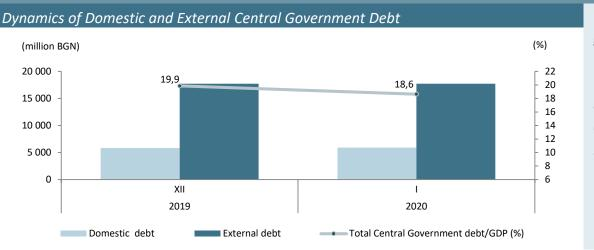
4. The data are consolidated within the subsector Central Government, liabilities in the form of debt instruments that are assets for units included in the subsector are eliminated (assets as of 31.01.2020 in the amount of BGN 10.2 mln).

 Information about the size, structure and dynamics of government and government guaranteed debt (issued pursuant to the Government Debt Law) and published until May 2016 in the bulletin "Government debt" is contained in the application on p.11.
Preliminary data.

¹"Central Government debt" means the debt of the central government according to the Council Regulation (EC) № 479/2009 of 25 May 2009 on the application of the Protocol on the excessive deficit procedure annexed to the Treaty establishing the European Community.

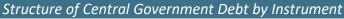
MONTHLY BULLETIN |JANUARY 2020

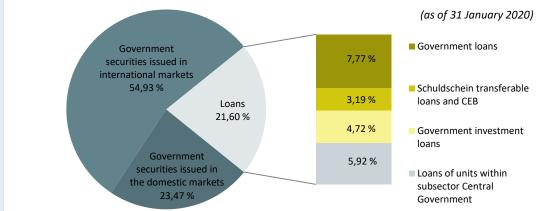
Page 2/11

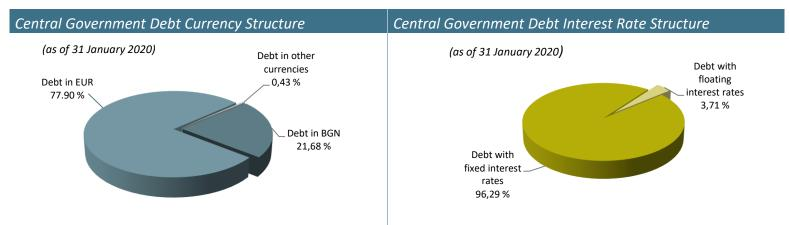


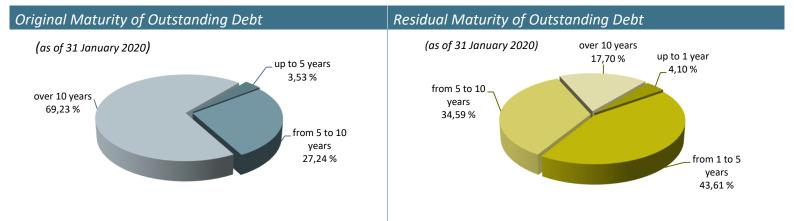
By end-January the central government debt to GDP ratio came to 18.6 %. Domestic and external central government debts to GDP ratios accounted for 4.7 and 14.0 per cent respectively.

In the structure of the debt by instrument as of the end of the period Eurobonds issued in international capital markets continued to comprise the largest share (54.9 %), followed by GS issued in the domestic market (23.5 %) and loans (21.6 %).



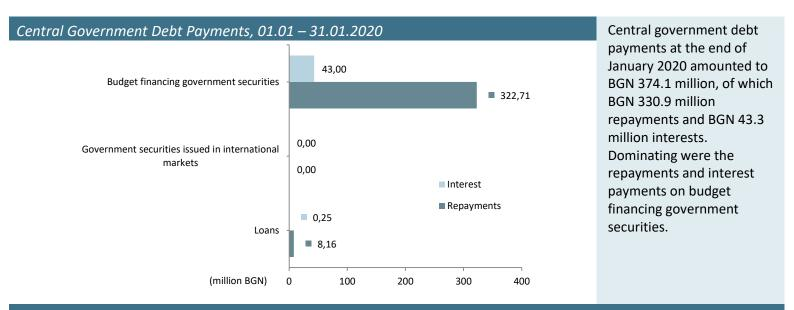




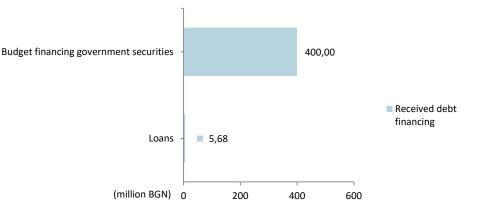


MONTHLY BULLETIN | JANUARY 2020

Page 3/11



Received Debt Financing, 01.01 – 31.01.2020



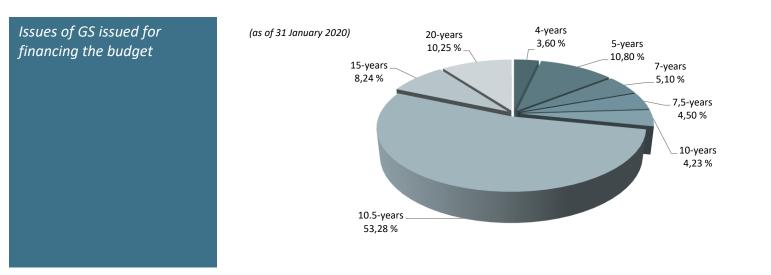
2. Government Securities Issues

In January 2020 the Ministry of Finance has issued under Ordinance No. 5, through auctions held by the BNB, one 5-year issue to the amount of BGN 200.0 million and one 10.5-year issue to the amount of BGN 200.0 million.

At the auctions held the primary dealers of GS subscribed BGN 497.25 million for the 5-year GS and the bid-to-cover ratio is 2.49.

Regarding the 10.5-year GS the subscribed amount is BGN 463.15 million and the bid-to-cover ratio is 2.32.

The average annual yield is -0.11% for 5-year issue and 0.13% for the GS with maturity of 10.5-years.



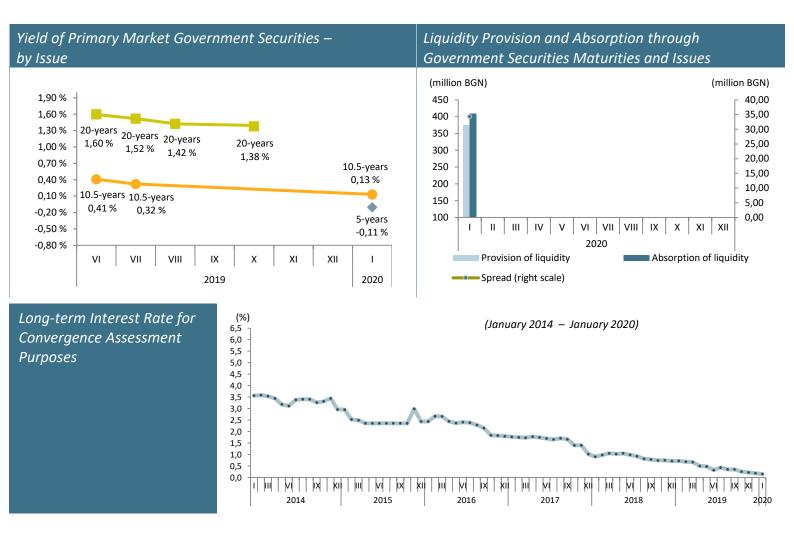
Outstanding Government Securities Issues as of 31.01.2020

acstantant	y doverninen	LJLLUI	11103 1330	cs us oj .	51.01.2020							
GS by maturity	ISIN of the issue	Currency	Date of issuing	Maturity date	Nominal value of the offer (thousand)	Total nominal value of the bids received (thousand)	Total nominal value of the bids approved (thousand)	Average price of the bids approved per BGN/EUR 100	Interest rate	Bid-to- cover ratio	Average annual yield	
4-year	BG2030017110	BGN	22.02.2017	22.02.2021	200 000.00	528 975.00	200 000.00	100.84	0.30 %	2.64	0.07 %	
5-year	BG2030115112	BGN	04.02.2015	04.02.2020	600,000.00	1,051,650.00	400,000.00	103.78	1.85 %	1.75	0.97 %	
5-year	BG2030020114	BGN	15.01.2020	15.01.2025	200,000.00	497,250.00	200,000.00	100.58	0.01 %	2.49	-0.11 %	
7-year	BG2040114212	EUR	12.02.2014	12.02.2021	145,000.00	411,270.00	145,000.00	103.59	3.00 %	2.84	2.42 %	
7.5-year	BG2040117215	BGN	27.09.2017	27.03.2025	250 000.00	612 650.00	250 000.00	102.24	0.80 %	2.45	0.49 %	
10-year	BG2040115219	BGN	22.04.2015	22.04.2025	300,000.00	583,316.45	235,000.00	99.55	2.30 %	1.94	2.37 %	
10.5-year	BG2040010212	BGN	13.01.2010	13.07.2020	295,000.00	856,940.00	313,110.00	92.64	5.00 %	2.90	6.08 %	
10.5-year	BG2040011210	BGN	19.01.2011	19.07.2021	320,000.00	777,335.00	322,900.00	97.73	5.00 %	2.43	5.36 %	
10.5-year	BG2040012218	BGN	11.01.2012	11.07.2022	305,000.00	993,475.00	305,000.00	105.93	5.00 %	3.26	4.32 %	
10.5-year	BG2040013216	BGN	09.01.2013	09.07.2023	400,000.00	822,729.40	350,000.00	104.31	4.00 %	2.06	3.52 %	
10.5-year	BG2040014214	BGN	15.01.2014	15.07.2024	380,000.00	902,040.00	380,000.00	105.61	4.00 %	2.37	3.37 %	
10.5-year	BG2040015211	BGN	14.01.2015	14.07.2025	50,000.00	181,030.00	50,000.00	100.24	3.10 %	3.62	3.09 %	
10.5-year	BG2040016219	BGN	27.01.2016	27.07.2026	300,000.00	458,300.00	300,000.00	97.62	2.25 %	1.53	2.53 %	
10.5-year	BG2040017217	BGN	25.01.2017	25.07.2027	350,000.00	752,100.00	339 500.00	101.99	1.95 %	2.15	1.74 %	
10.5-year	BG2040119211	BGN	21.06.2019	21.12.2029	600,000.00	1,240,930.00	600,000.00	102.14	0.50 %	2.07	0.29 %	_
15-year	BG2040210218	EUR	29.09.2010	29.09.2025	45,000.00	311,355.00	234,105.00	94.24	5.75 %	6.92	6.45 %	
20-year	BG2040019213	BGN	21.06.2019	21.06.2039	695 000.00	907 461.92	569 780.00	100.40	1.50 %	1.31	1.48 %	
												-

Notes:

1. The GS yield is calculated on the basis of ISMA – International Yield.

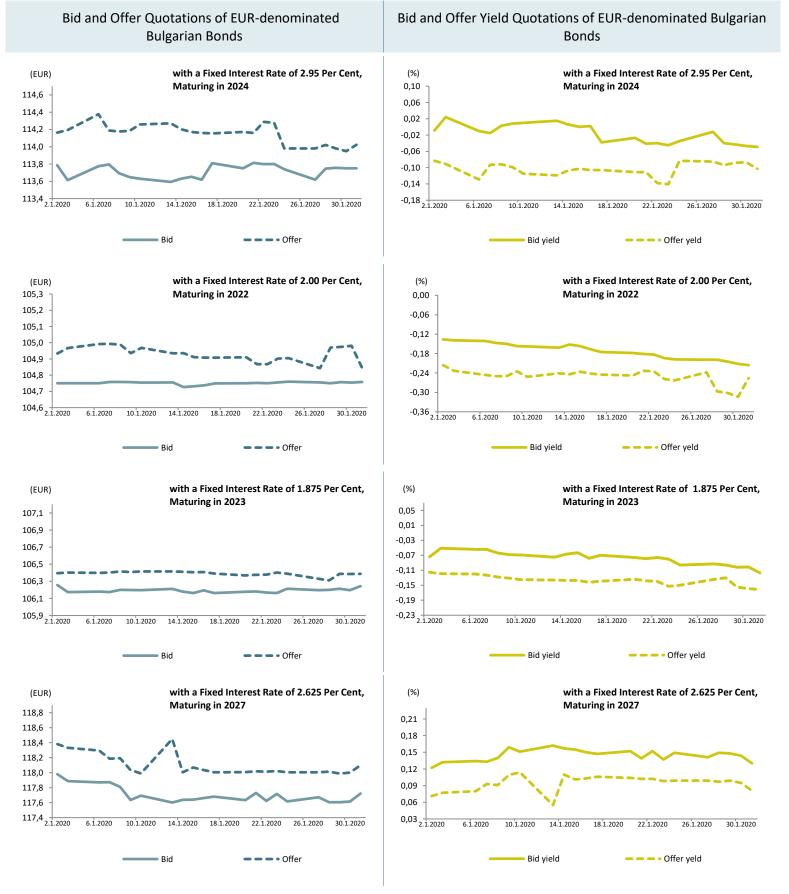
2. For treasury bonds average prices from the auctions for the sale of the relevant issues are shown.



MONTHLY BULLETIN | JANUARY 2020

Quotations and Yield of Bulgarian Bonds Issued in International Capital Markets

Source: Bloomberg



MONTHLY BULLETIN | JANUARY 2020

(EUR) with a Fixed Interest Rate of 3.0 Per Cent, Maturing in 2028 124,0 123.7 123,4 123,1 122.8 122,5 122,2 6.1.2020 10.1.2020 14.1.2020 18.1.2020 22.1.2020 26.1.2020 30.1.2020 - - • Offer Bid with a Fixed Interest Rate of 3.125 Per Cent, (EUR) Maturing in 2035 132,3 131,9 131.5 131,1 130.7 130,3 129,9_{2.1.2020} 6.1.2020 10.1.2020 14.1.2020 18.1.2020 22.1.2020 26.1.2020 30.1.2020 Bid 🗕 🕳 🔹 Offer



3. Central Government Guarantees Structure and Dynamics

By end-January central government guarantees totalled BGN 133.5 million in nominal terms, including external central government guarantees of BGN 68.3 million and domestic central government guarantees of BGN 65.2 million.

The central government guaranteed debt to GDP ratio is 0.1 per cent.

At the end of January 2020 central government guaranteed debt payments amounted to BGN 1,197.6 thousand, including principal payments of BGN 1,029.5 thousand and interest payments of BGN 168.2 thousand.

Central Government Guarantees, million BGN

as of 31.12.2019 133.0 65.0	as of 31.01.2020 133.5 65.2
133.0	133.5
65.0	65.2
65.0	65.2
68.0	68.3
2.6	2.6
4.3	4.3
61.1	61.5
0.1	0.1
-	68.0 2.6 4.3 61.1

Notes:

- 1. Debt at nominal value.
- 2. The following GDP estimates are used for the calculations:
- for 2019 BGN 118 625 million (MoF);
- for 2020 BGN 126 769 million (MoF);

3. Debt is recalculated in BGN based on end-of-period BNB central exchange rates of the relevant currencies against the Bulgarian lev by the end of the corresponding period.

4. For statistical reporting purposes, loans of units of the sector "General government" (incl. "Central government" subsector, "Local government" subsector and "Social security funds" subsector), for which has issued state guarantees are recorded as debt of the relevant subsector of "General government" to which they belong.

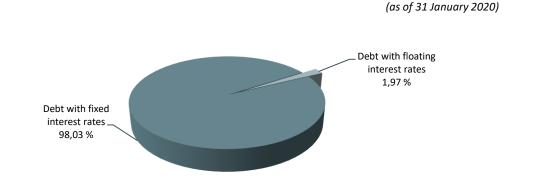
5. Preliminary data.

Page 6/11

MONTHLY BULLETIN |JANUARY 2020

Page 7/11

Central Government Guaranteed Debt Interest Rate Structure



In January, in the central government guaranteed debt interest rate structure debt with fixed interest rates is 98.0 per cent and debt with floating interest rates – 2.0 per cent.

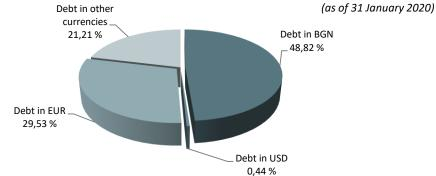
Central Government Guaranteed Debt Structure by Sector

In the structure of central government guaranteed debt by sector, education occupied the largest share (48.8 per cent), followed by energy (26.8 per cent) and other industries (24.4 per cent).



(as of 31 January 2020)

Central Government Guaranteed Debt Currency Structure



At the end of the period the share of debt in BGN reached 48.8 per cent, that in EUR was 29.5 per cent, in other currencies and US dollars - 21.2 and 0.4 per cent, respectively.

Appendix

1. Bulgarian Bonds Issued on the International Capital Markets

Bonds Issued on ICM

	Bulgarian Eurobonds issued on ICM, with a fixed interest rate of 2.950 %, maturing on 3 September 2024	Bulgarian Eurobonds issued on ICM under the GMTN Programme, with a fixed interest rate of 2.0 %, maturing on 26 March 2022	Bulgarian Eurobonds issued on ICM under the GMTN Programme, with a fixed interest rate of 2.625 %, maturing on 26 March 2027	Bulgarian Eurobonds issued on ICM under the GMTN Programme, with a fixed interest rate of 3.125 %, maturing on 26 March 2035	Bulgarian Eurobonds issued on ICM, with a fixed interest rate of 1.875 %, maturing on 21 March 2023 r.	Bulgarian Eurobonds issued on ICM, with a fixed interest rate of 3.0 %, maturing on 22 March 2028	
ISSUER	REPUBLIC OF BULGARIA	REPUBLIC OF BULGARIA	REPUBLIC OF BULGARIA	REPUBLIC OF BULGARIA			
Format	Reg S	RegS	RegS	RegS	Reg S	Reg S	
Credit Ratings	Baa2 (Moody's)/ BBB- (S&P) / BBB- (Fitch)	Baa2 (Moody's)/ BB+ (S&P) / BBB- (Fitch)	Baa2 (Moody's)/ BB+ (S&P) / BBB- (Fitch)	Baa2 (Moody's)/ BB+ (S&P) / BBB- (Fitch)	Baa2(Moody's)/ BB+(S&P) / BBB-(Fitch)	Baa2(Moody's)/ BB+(S&P) / BBB-(Fitch	
Issue's Rating	Baa2 (Moody's) / BBB- (S&P) / BBB- (Fitch)	Baa2 (Moody's) / BB+ (S&P) / BBB- (Fitch)	Baa2 (Moody's) / BB+ (S&P) / BBB- (Fitch)	Baa2 (Moody's) / BB+ (S&P) / BBB- (Fitch)	Baa2Moody's)/ BB+(S&P)/BBB-(Fitch)	Baa2(Moody's)/ BB+(S&P)/BBB-(Fitch)	
Lead Managers	Citi, HSBC, JP Morgan	Citi, HSBC (B&D), SG CIB, UniCredit	Citi, HSBC (B&D), SG CIB, UniCredit	Citi, HSBC (B&D), SG CIB, UniCredit / Goldman Sachs International	BNP Paribas, Cititgroup GML, JP Morgan S. pls, UniCredit Bank AG	BNP Paribas, Cititgroup GML, JP Morgan S. pls, UniCredit Bank AG	
Currency Denomination	EUR	EUR	EUR	EUR	EUR	EUR	
Nominal Value	EUR 1,493,000,000	EUR 1,250,000,000	EUR 1,000,000,000	EUR 900,000,000*	EUR 1,144,000,000	EUR 850,000,000	
Pricing Date	26.06.2014	19.03.2015	19.03.2015	19.03.2015/ 13.11.2015	14.03.2016	14.03.2016	
Settlement Date	03.07.2014	26.03.2015	26.03.2015	26.03.2015/ 20.11.2015	21.03.2016	21.03.2016	
Maturity	03.09.2024	26.03.2022	26.03.2027	26.03.2035	21.03.2023	21.03.2028	
Date of Interest Payments	Payable annually on 3 September, first interest payment on 3.09.2015	Payable annually on 26 May, first interest payment on 26.03.2016	Payable annually on 26 May, first interest payment on 26.03.2016	Payable annually on 26 May, first interest payment on 26.03.2016	Payable annually on 21 May, first interest payment on 21.03.2017	Payable annually on 2 May, first interest payment on 21.03.2017	
Interest Coupon	2.950 %	2.000 %	2.625 %	3.125 %	1.875 %	3.000 %	
Issue Price	99.085	98.849	98.918	97.982/88.514	98.192	98.237	
Yield	3.055 %	2.179 %	2.732 %	3.264 % 5 3.989 %	2.156 %	3.179 %	
Receipts	EUR 1,478,816,500	EUR 1,235,612,500	EUR 989,180,000	EUR 832,847,000/ EUR 44,257,000	EUR 1,123,316,480	EUR 835,014,500	
Interest Rate Convention	ACT/ACT	ACT/ACT	ACT/ACT	ACT/ACT	ACT/ACT	ACT/ACT	
Registrar	Luxembourg Stock Exchange	Luxembourg Stock Exchange	Luxembourg Stock Exchange	Luxembourg Stock Exchange	Luxembourg Stock Exchange	Luxembourg Stock Exchange	
ISIN	XS1083844503	XS1208855616	XS1208855889	XS1208856341	XS1382693452	XS1382696398	
Legislation	English	English	English	English	English	English	
Bond Format	Registered	Registered	Registered	Registered	Registered	Registered	

*- the placed volumes of the issue in the amount of EUR 850,000,000 and EUR 50,000,000.

2. Issues of Government Securities Held by Residents and Non-Residents

Government Securities Issued and Held by Non-Residents, BGN'000

Types of Government Securities	31.12.2018	31.03.2019	30.06.2019	30.09.2019	31.10.2019	30.11.2019	31.12.201
Government securities issued for budget financing	65,356.1	49,273.7	48,133.7	55,748.0	57,669.4	60,326.2	61,173.
- in BGN	36,411.0	33,108.0	31,968.0	38,845.0	39,808.0	41,350.0	42,197.
- in EUR	28,945.1	16,165.7	16,165.7	16,903.0	17,861.4	18,976.2	18,976
Government securities issued for structural reform	4.6	-	-	-	-	-	
- in EUR	1.6	-	-	-	-	-	
- in USD	3.0	-	-	-	-	-	
TOTAL	65,360.7	49,273.7	48,133.7	55,748.0	57,669.4	60,326.2	61,173

Bulgarian Bonds Issued on International Capital Markets and Held by Residents in the Banking Sector and Other Sectors, EUR million

Types of Government Securities	Currency	31.12.2018	31.03.2019	30.06.2019	30.09.2019	31.10.2019	30.11.2019	31.12.2019
Bulgarian Eurobonds with a fixed interest rate of 2.95 %, maturing in 2024 XS1083844503	EUR	953.44	994.24	993.00	973.80	983.21	984.12	985.71
Held by Banking sector	EUR	639.20	639.49	643.85	631.74	641.45	643.44	649.47
Held by Other sectors	EUR	314.24	354.75	349.15	342.06	341.76	340.68	336.24
Bulgarian Eurobonds with a fixed interest rate of 2 %, maturing in 2022 XS1208855616	EUR	914.28	911.23	806.10	808.80	806.80	808.37	806.67
Held by Banking sector	EUR	748.26	747.98	683.88	686.58	693.58	704.15	704.75
Held by Other sectors	EUR	166.02	163.25	122.22	122.22	113.22	104.22	101.92
Bulgarian Eurobonds with a fixed interest rate of 2.625 %, maturing in 2027 XS1208855889	EUR	616.54	623.82	629.95	622.96	628.12	633.48	636.52
Held by Banking sector	EUR	391.19	405.12	417.76	410.61	415.77	417.55	421.11
Held by Other sectors	EUR	225.34	218.70	212.19	212.35	212.35	215.93	215.41
Bulgarian Eurobonds with a fixed interest rate of 3.125%, maturing in 2035 XS1208856341	EUR	177.99	187.73	198.43	199.03	198.92	202.02	211.32
Held by Banking sector	EUR	65.67	70.30	69.00	69.00	69.00	69.20	69.50
Held by Other sectors	EUR	112.32	117.43	129.43	130.03	129.92	132.82	141.82
Bulgarian Eurobonds with a fixed interest rate of 1.875 %, maturing in 2023 XS1382693452	EUR	781.95	828.27	830.55	821.68	830.18	828.18	829.18
Held by Banking sector	EUR	557.73	602.31	577.96	569.63	578.13	583.17	585.17
Held by Other sectors	EUR	224.22	225.96	252.59	252.04	252.04	245.01	244.01
Bulgarian Eurobonds with a fixed interest rate of 3.0 %, maturing in 2028 XS1382696398	EUR	365.51	392.37	404.18	407.83	405.83	419.38	414.86
Held by Banking sector	EUR	229.39	253.89	265.69	269.23	266.33	267.78	268.26
Held by Other sectors	EUR	136.11	138.49	138.49	138.60	139.50	151.60	146.60
TOTAL	EUR	3,809.71	3,937.65	3,862.21	3,834.11	3,853.06	3,875.55	3,884.27

3. Issues of Government Securities Held by Pension Funds, Pension Insurance, Insurance and Health Insurance Companies

Information about Bulgarian government securities issued on the domestic and international markets and held by non-banking financial institutions*

Source: Financial Supervision Commission

		Pension funds			
Types of Government Securities	Currency	Universal pension funds	Professional pension funds	VPF (incl. those by professional scheme)	Total
1. Government securities issued on the domestic market		266,486	27,665	13,203	307,353
1.1. BGN-denominated	BGN	213,914	19,590	9,779	243,283
1.2. EUR-denominated	EUR	52,571	8,076	3,424	64,070
2. Government securities issued on the international capital markets		1,488,414	108,293	143,776	1,740,483
2.1.Bulgarian Eurobonds with a fixed interest rate of 2.95 %, maturing in 2024, XS1083844503	EUR	507,531	30,489	43,389	581,408
2.2.Bulgarian Eurobonds with a fixed interest rate of 2.0 %, maturing in 2022, XS1208855616	EUR	101,780	4,737	0	106,517
2.3.Bulgarian Eurobonds with a fixed interest rate of 2.625 %, maturing in 2027, XS1208855889	EUR	287,668	23,316	16,406	327,390
2.4.Bulgarian Eurobonds with a fixed interest rate of 3.125 %, maturing in 2035, XS1208856341	EUR	80,803	5,029	10,633	96,465
2.5. Bulgarian Eurobonds with a fixed interest rate of 1.875 %, maturing in 2023, XS1382693452	EUR	312,370	33,184	48,068	393,623
2.6. Bulgarian Eurobonds with a fixed interest rate of 3.0 %, maturing in 2028, XS1382696398	EUR	198,262	11,538	25,280	235,080

Notes: *Data as of 31.01.2020. Data are given in BGN'000

Information about Bulgarian government securities issued on the domestic and international markets and held by non-banking financial institutions*

Source: Financial Supervision Commission

Turner of Courses and Coursities		Insurance companies				
Types of Government Securities	Currency	General insurance companies	Life insurance companies			
1. Government securities issued on the domestic market		508,243	337,576	845,81		
1.1. BGN-denominated	BGN	473,728	224,105	697,83		
1.2. EUR-denominated	EUR	34,515	113,470	147,98		
2. Government securities issued on the international markets		205,972	211,002	416,97		
2.1. Bulgarian Eurobonds with a fixed interest rate of 2.95 %, maturing in 2024, XS1083844503	EUR	49,783	13,684	63,46		
2.2. Bulgarian Eurobonds with a fixed interest rate of 2.0 %, maturing in 2022, XS1208855616	EUR	15,029	3,578	18,60		
2.3. Bulgarian Eurobonds with a fixed interest rate of 2.625 %, maturing in 2027, XS1208855889	EUR	58,218	35,871	94,09		
2.4. Bulgarian Eurobonds with a fixed interest rate of 3.125 %, maturing in 2035, XS1208856341	EUR	7,269	135,798	143,06		
2.5. Bulgarian Eurobonds with a fixed interest rate of 1.875 %, maturing in 2023, XS1382693452	EUR	39,721	4,799	44,52		
2.6. Bulgarian Eurobonds with a fixed interest rate of 3.0 %, maturing in 2028, XS1382696398	EUR	35,951	17,271	53,22		

Commission

Source: Financial Supervision

Information about Bulgarian government securities issued on the domestic and international markets and held by non-banking financial institutions*

		Other non-banking financial institutions
Types of Government Securities	Currency	(Investment firms and CIS)*
1. Government securities issued on the domestic market		8,104
1.1. BGN-denominated	BGN	8,104

* The data relate only to the investment and trading portfolios of non-bank investment firms.

Notes: Data as of 30.09.2019. Data are given in BGN'000

4. Size, Structure and Dynamics of Government and Government Guaranteed Debt

Government and Government Guaranteed Debt, million BGN		
	as of 31.12.2019	as of 31.01.2020
Government debt*		
Domestic government debt	5,479.5	5,556.8
I. GS issued for financing the budget	5,479.5	5,556.8
External Government Debt	16,543.5	16,544.7
I. Bonds issued in ICM	12,980.8	12,980.8
II. Loans	3,562.7	3,563.9
Government debt, total	22,023.0	22,101.5
Total government debt/GDP (%)	18.6	17.4
Government guaranteed debt		
Domestic government guaranteed debt	65.0	65.2
External government guaranteed debt	1,667.3	1,669.3
Government guaranteed debt, total	1,732.3	1,734.5
Government guaranteed debt/GDP (%)	1.5	1.4

* "Government debt" is any debt issued pursuant to the Government Debt Law.

Notes:

1. Debt at nominal value.

2. The following GDP estimates are used for the calculations:

- 2019 - BGN 118,625 million (MoF)

- 2020 - BGN 126,769 milion (MoF).

3. Debt is recalculated in BGN based on end-of-period BNB central exchange rates of the relevant currencies against the Bulgarian lev by the end of the corresponding period.

Note: Due to roundings (in totals and percentages) some total positions in the tables and graphs are not exhausted from the constituent.

CENTRAL GOVERNMENT DEBT AND GUARANTEES	

Monthly Bulletin / January 2020

ISSN 2367-868X

The contents of the bulletin may be quoted or reproduced without further permission. Due acknowledgment is requested.

Published by the Ministry of Finance Government Debt Directorate

tel. (+359 2) 9859 2496

https://www.minfin.bg/en/statistics/20 Ministry of Finance address in Reuters: MFBG01