CENTRAL GOVERNMENT DEBT AND GUARANTEES



DECEMBER 2019

ISSN 2367-868X

ZUNK – Bulgarian Abbreviation of the Law on Settlement of Non-performing Credits Negotiated prior to 31 December 1990 (LSNC)

ICM - International Capital Markets

MoF – Ministry of Finance

JBIC - Japan Bank for International Cooperation

Abreviations used: CG – Central Government CEB - Council of Europe Development Bank GDP – Gross Domestic Product GS - Government Securities GMTN Programme - Global Medium Term Note (Bonds) Programme

1. Structure and Dynamics of Central Government Debt

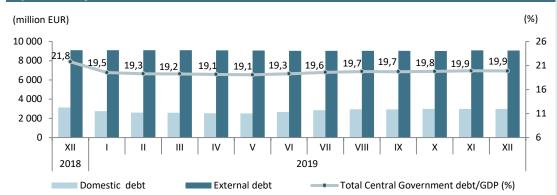
By end-December 2019 central government debt1 totalled EUR 12,042.2 million in nominal terms, including domestic debt of EUR 2,983.5 million and external debt of EUR 9,058.7 million.

Central Government Debt Amount, million EUR										
Structure	as of 31.12.2018	as of 31.03.2019	as of 30.06.2019	as of 30.09.2019	as of 31.10.2019	as of 30.11.2019	as of 31.12.2019			
Domestic debt	3,122.2	2,575.8	2,662.9	2,934.7	2,973.4	2,982.6	2,983.5			
I. GS issued for financing the budget	2,762.2	2,300.6	2,454,3	2,761.0	2,796.4	2,796.4	2,796.4			
1. Treasury bonds	2,762.2	2,300.6	2,454.3	2,761.0	2,796.4	2,796.4	2,796.4			
II. Government securities issued for structural reform	15.1	0.0	0.0	0.0	0.0	0.0	0.0			
III. Domestic government loans	238.6	175.8	115.4	81.1	84.2	82.3	73.2			
IV. Domestic loans of units within subsector CG	106.4	99.5	93.2	92.6	92.8	103.9	113.8			
External Debt	9,093.9	9,093.6	9,029.9	9,022.0	9,008.0	9,080.9	9,058.7			
I. Bonds issued in ICM	6,637.0	6 637.0	6,637.0	6,637.0	6,637.0	6,637.0	6,637.0			
II. Loans	2,456.9	2,456.6	2,392.9	2,385.0	2,371.0	2,443.9	2,421.7			
1. Government Loans	873.7	873.7	845.7	845.7	836.6	866.3	866.3			
1.1. World Bank	283.0	283.0	258.7	258.7	249.5	234.3	234.3			
1.2. European Union	590.7	590.7	587.0	587.0	587.0	632.0	632.0			
2. Other Government Loans	340.0	340.0	340.0	335.0	335.0	385.0	385.0			
2.1. Schuldschein transferable loans	290.0	290.0	290.0	290.0	290.0	290.0	290.0			
2.2 CEB	50.0	50.0	50.0	45.0	45.0	95.0	95.0			
3. Government investment loans	642.7	642.6	606.9	604.1	599.2	592.4	570.2			
4. External loans of units within subsector CG	600.5	600.4	600.3	600.2	600.2	600.2	600.2			
Central Government debt, total	12,216.0	11,669.5	11,692.8	11,956.7	11,981.4	12,063.5	12,042.2			
Total Centrral government debt/GDP (%)	21.8	19,2	19,3	19,7	19.8	19.9	19.9			
Domestic central government debt/GDP (%)	5.6	4.2	4.4	4.8	4.9	4.9	4.9			
External central government debt/GDP (%)	16.2	15.0	14.9	14.9	14.9	15.0	14.9			

¹"Central Government debt" means the debt of the central government according to the Council Regulation (EC) № 479/2009 of 25 May 2009 on the application of the Protocol on the excessive deficit procedure annexed to the Treaty establishing the European Community.

- 1. Debt at nominal value
- 2. GDP actual data for 2018 BGN 109,695 million (NSI) and projection for 2019 BGN 118,625 million (MoF) are used in calculations.
- 3. Debt in euro is recalculated based on end-of-period BNB central exchange rates of the relevant currencies against the Bulgarian lev.
- 4. Preliminary data for the last quarter.
- 5. The data are consolidated within the subsector Central Government, liabilities in the form of debt instruments that are assets for units included in the subsector are eliminated (assets as of 31.12.2019 in the amount of EUR 5.2 mln).
- 6. Information about the size, structure and dynamics of government and government guaranteed debt (issued pursuant to the Government Debt Law) and published until May 2016 in the bulletin "Government debt" is contained in the application on p.13.

Dynamics of Domestic and External Central Government Debt



By end-December the central government debt to GDP ratio came to 19.9 %. Ratios of domestic and external central government debts accounted for 4.9 and 14.9 per cent, respectively.

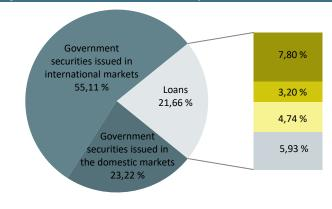
by instrument as of the end of the period

In the structure of the debt

Eurobonds issued in international capital markets continued to comprise the largest share (55.1 %), followed by GS issued in the domestic market (23.2 %) and loans

(21.7 %).

Structure of Central Government Debt by Instrument



(as of 31 December 2019)

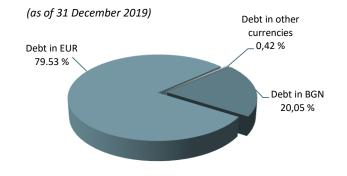
■ Government loans

Schuldschein transferable loans and CFB

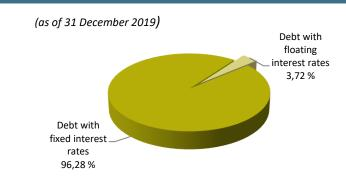
Government investment loans

 Loans of units within subsector Central Government

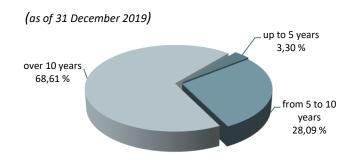
Central Government Debt Currency Structure



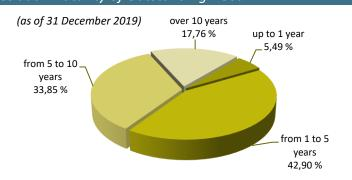
Central Government Debt Interest Rate Structure




Original Maturity of Outstanding Debt



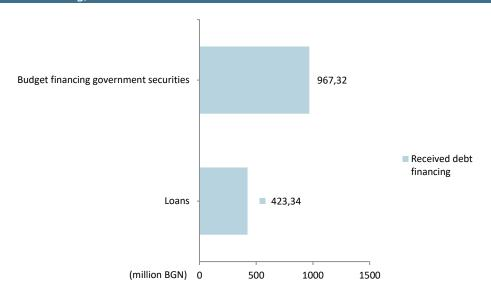
Residual Maturity of Outstanding Debt





Central government debt payments at the end of December 2019 amounted to BGN 2,349.5 million, of which BGN 1,711.7 million repayments and BGN 637.8 million interests. Dominating were the repayments on government securities issued at the domestic market and interest payments on GS issued in ICM.

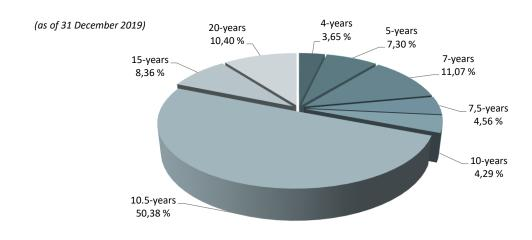
Received Debt Financing, 01.01 – 31.12.2019



2. Government Securities Issues

No auctions were held in December 2019.

Issues of GS issued for financing the budget



Outstanding Government Securities Issues as of 31.12.2019

GS by maturity	ISIN of the issue	Currency	Date of issuing	Maturity date	Nominal value of the offer (thousand)	Total nominal value of the bids received (thousand)	Total nominal value of the bids approved (thousand)	Average price of the bids approved per BGN/EUR 100	Interest rate	Bid-to- cover ratio	Average annual yield
4-year	BG2030017110	BGN	22.02.2017	22.02.2021	200 000.00	528 975.00	200 000.00	100.84	0.30 %	2.64	0.07 %
5-year	BG2030115112	BGN	04.02.2015	04.02.2020	600,000.00	1,051,650.00	400,000.00	103.78	1.85 %	1.75	0.97 %
7-year	BG2040113214	EUR	16.01.2013	16.01.2020	165,000.00	478,946.00	165,000.00	104.77	3.50 %	2.90	2.73 %
7-year	BG2040114212	EUR	12.02.2014	12.02.2021	145,000.00	411,270.00	145,000.00	103.59	3.00 %	2.84	2.42 %
7.5-year	BG2040117215	BGN	27.09.2017	27.03.2025	250 000.00	612 650.00	250 000.00	102.24	0.80 %	2.45	0.49 %
10-year	BG2040115219	BGN	22.04.2015	22.04.2025	300,000.00	583,316.45	235,000.00	99.55	2.30 %	1.94	2.37 %
10.5-year	BG2040010212	BGN	13.01.2010	13.07.2020	295,000.00	856,940.00	313,110.00	92.64	5.00 %	2.90	6.08 %
10.5-year	BG2040011210	BGN	19.01.2011	19.07.2021	320,000.00	777,335.00	322,900.00	97.73	5.00 %	2.43	5.36 %
10.5-year	BG2040012218	BGN	11.01.2012	11.07.2022	305,000.00	993,475.00	305,000.00	105.93	5.00 %	3.26	4.32 %
10.5-year	BG2040013216	BGN	09.01.2013	09.07.2023	400,000.00	822,729.40	350,000.00	104.31	4.00 %	2.06	3.52 %
10.5-year	BG2040014214	BGN	15.01.2014	15.07.2024	380,000.00	902,040.00	380,000.00	105.61	4.00 %	2.37	3.37 %
10.5-year	BG2040015211	BGN	14.01.2015	14.07.2025	50,000.00	181,030.00	50,000.00	100.24	3.10 %	3.62	3.09 %
10.5-year	BG2040016219	BGN	27.01.2016	27.07.2026	300,000.00	458,300.00	300,000.00	97.62	2.25 %	1.53	2.53 %
10.5-year	BG2040017217	BGN	25.01.2017	25.07.2027	350,000.00	752,100.00	339 500.00	101.99	1.95 %	2.15	1.74 %
10.5-year	BG2040119211	BGN	21.06.2019	21.12.2029	400,000.00	777,780.00	400,000.00	101.39	0.50 %	1.94	0.36 %
15-year	BG2040210218	EUR	29.09.2010	29.09.2025	45,000.00	311,355.00	234,105.00	94.24	5.75 %	6.92	6.45 %
20-year	BG2040019213	BGN	21.06.2019	21.06.2039	695 000.00	907 461.92	569 780.00	100.40	1.50 %	1.31	1.48 %

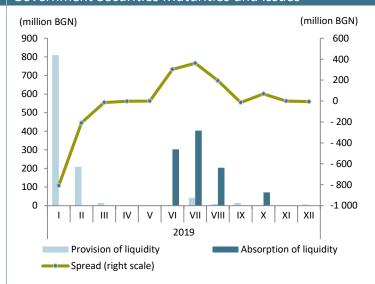
Notes:

- 1. The GS yield is calculated on the basis of ISMA International Yield.
- 2. For treasury bonds average prices from the auctions for the sale of the relevant issues are shown.

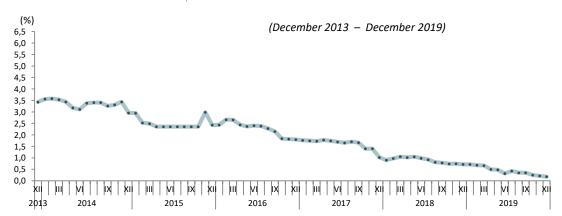
Yield of Primary Market Government Securities — by Issue

20-years; 20-years; 1,8% 20-years; 1,60 % 1,52 % 1,6% 1,42 % 20-years; 1,38 % 1,4% 1,2% 1,0% 0,8% 10.5-years; 0,6% 0,41 % 0,4% 10.5-years; 0,2% 0,32 % 0,0% Ш Ш IV VII VIII ΧI XII IX 2019

Liquidity Provision and Absorption through Government Securities Maturities and Issues



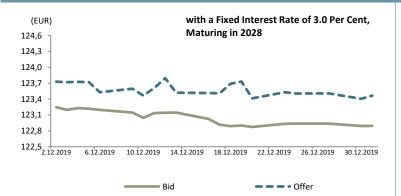
Long-term Interest Rate for Convergence Assessment Purposes

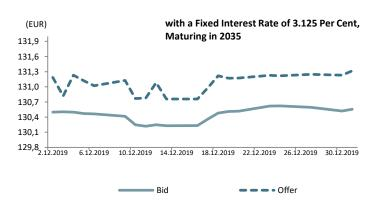


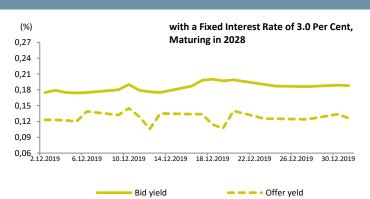
Quotations and Yield of Bulgarian Bonds Issued in International Capital Markets Source: Bloomberg Bid and Offer Quotations of EUR-denominated Bid and Offer Yield Quotations of EUR-denominated Bulgarian **Bulgarian Bonds Bonds** with a Fixed Interest Rate of 2.95 Per Cent, (%) with a Fixed Interest Rate of 2.95 Per Cent, (EUR) Maturing in 2024 Maturing in 2024 0,06 114,7 114.5 0,03 114.3 0,00 114,1 -0,03 113,9 -0,06 113 7 -0,09 113,5 -0,12 | 2.12.2019 6.12.2019 10.12.2019 14.12.2019 18.12.2019 22.12.2019 26.12.2019 30.12.2019 14.12.2019 18.12.2019 6.12.2019 10.12.2019 22.12.2019 26.12.2019 30.12.2019 - - Offer Bid yield - - - Offer yeld Bid with a Fixed Interest Rate of 2.00 Per Cent, with a Fixed Interest Rate of 2.00 Per Cent, (EUR) (%) 105,3 Maturing in 2022 Maturing in 2022 0,02 -0,02 105.2 -0,06 105,1 -0,10 105,0 -0,14 104.9 -0,18 104,8 -0,22 104,7 -0,26 104,6 -0,30 | 2.12.2019 6.12.2019 10.12.2019 14.12.2019 18.12.2019 22.12.2019 26.12.2019 30.12.2019 10.12.2019 14.12.2019 18.12.2019 22.12.2019 26.12.2019 30.12.2019 Bid - - Offer Bid yield - - Offer yeld (EUR) with a Fixed Interest Rate of 1.875 Per Cent, (%) with a Fixed Interest Rate of 1.875 Per Cent, Maturing in 2023 Maturing in 2023 0,05 107 1 0,01 106,9 -0,03 106,7 -0,07 106,5 -0,11 106,3 -0,15 106,1 -0,19 105,9 1 -0,23 | 2.12.2019 6.12.2019 10.12.2019 14.12.2019 18.12.2019 22.12.2019 26.12.2019 30.12.2019 10.12.2019 14.12.2019 18.12.2019 22.12.2019 26.12.2019 30.12.2019 6.12.2019 Bid yield - - - Offer yeld Bid Offer with a Fixed Interest Rate of 2.625 Per Cent, with a Fixed Interest Rate of 2.625 Per Cent, (EUR) (%) 118,9 Maturing in 2027 Maturing in 2027 0,19 118,7 0,17 118,5 0.15 0.13 118,3 0,11 118,1 0,09 117,9 0.07 0,05 117,7 6.12.2019 10.12.2019 14.12.2019 18.12.2019 22.12.2019 26.12.2019 30.12.2019

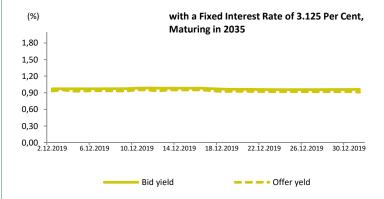
Bid yield

-- - Offer yeld









3. Central Government Guarantees Structure and Dynamics

By end-December central government guarantees totalled EUR 67.7 million in nominal terms, including external central government guarantees of EUR 34.5 million and domestic central government guarantees of EUR 33.2 million. The central government guaranteed debt to GDP ratio is 0.1 per cent. At the end of December 2019 central government guaranteed debt payments amounted to BGN 60,123.6 thousand, including principal payments of BGN 55,761.3 thousand and interest payments of BGN 4,362.3 thousand.

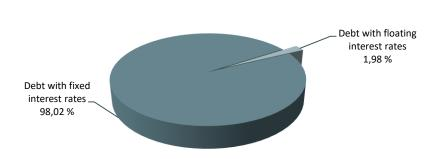
ı	Central Government Guarantee	s, millio	n EUR					
	Structure	31.12.2018	31.03.2019	30.06.2019	30.09.2019	31.10.2019	30.11.2019	31.12.2019
ı	Central government guaranteed debt	90.6	85.6	76.5	73.0	70.8	69.3	67.7
	Domestic central government guaranteed debt	34.8	35.3	34.0	33.8	33.9	33.6	33.2
	Guarantees under the Student and Doctoral- Candidate Loans Act	34.8	35.3	34.0	33.8	33.9	33.6	33.2
	II. External central government guaranteed debt	55.8	50.3	42.4	39.1	36.9	35.7	34.5
	1. World Bank	4.0	4.0	2.7	2.7	2.4	2.4	1.3
t _	2. European Investment Bank	1.9	1.9	1.9	1.9	1.9	1.9	1.9
	3. Other	50.0	44.4	37.9	34.6	32.6	31.4	31.2
	Central government guaranteed debt/GDP (%)	0.2	0.1	0.1	0.1	0.1	0.1	0.1

Notes:

- 1. Debt at nominal value.
- 2. GDP actual data for 2018 BGN 109,695 million (NSI) and projection for 2019 BGN 118,625 million (MoF) are used in calculations.
- 3. Debt is recalculated in euro based on end-of-period BNB central exchange rates of the relevant currencies against the Bulgarian lev by the end of the corresponding period.
- 4. Preliminary data for the last quarter.
- 5. For statistical reporting purposes, loans of units of the sector "General government" (incl. "Central government" subsector, "Local government" subsector and "Social security funds" subsector), for which has issued state guarantees are recorded as debt of the relevant subsector of "General government" to which they belong.

Central Government Guaranteed Debt Interest Rate Structure

(as of 31 December 2019)



In December, in the central government guaranteed debt interest rate structure debt with fixed interest rates is 98.0 per cent and debt with floating interest rates – 2.0 per cent.

Central Government Guaranteed Debt Structure by Sector

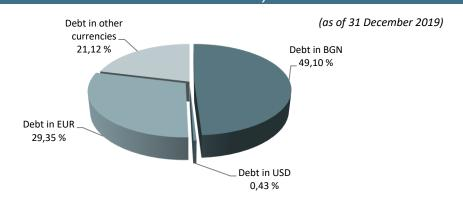
In the structure of central government guaranteed debt by sector, education occupied the largest share (49.1 per cent), followed by energy (27.0 per cent) and other industries (23.9 per cent).

(as of 31 December 2019)

Education
49,10 %

Energy
27,00 %

Central Government Guaranteed Debt Currency Structure



At the end of the period the share of debt in BGN reached 49.1 per cent, that in EUR was 29.4 per cent, in other currencies and US dollars - 21.1 and 0.4 per cent, respectively.

Appendix

1. Bulgarian Bonds Issued on the International Capital Markets

		Bulgarian Eurobonds	Bulgarian Eurobonds	Bulgarian Eurobonds			
	Bulgarian Eurobonds issued on ICM, with a fixed interest rate of 2.950 %, maturing on 3 September 2024	issued on ICM under the GMTN Programme, with a fixed interest rate of 2.0 %, maturing on 26 March 2022	issued on ICM under the GMTN Programme, with a fixed interest rate of 2.625 %, maturing on 26 March 2027	issued on ICM under the GMTN Programme, with a fixed interest rate of 3.125 %, maturing on 26 March 2035	Bulgarian Eurobonds issued on ICM, with a fixed interest rate of 1.875 %, maturing on 21 March 2023 r.	Bulgarian Eurobor issued on ICM, wi fixed interest rate 3.0 %, maturing or March 2028	
ISSUER	REPUBLIC OF BULGARIA	REPUBLIC OF BULGARIA	REPUBLIC OF BULGARIA	REPUBLIC OF BULGARIA	REPUBLIC OF BULGARIA	REPUBLIC OF BULGARIA	
Format	Reg S	RegS	RegS	RegS	Reg S	Reg S	
Credit Ratings	Baa2 (Moody's)/ BBB- (S&P) / BBB- (Fitch)	Baa2 (Moody's)/ BB+ (S&P) / BBB- (Fitch)	Baa2 (Moody's)/ BB+ (S&P) / BBB- (Fitch)	Baa2 (Moody's)/ BB+ (S&P) / BBB- (Fitch)	Baa2(Moody's)/ BB+(S&P) / BBB-(Fitch)	Baa2(Moody's)/ BB+(S&P) / BBB-(F	
Issue's Rating	Baa2 (Moody's) / BBB- (S&P) / BBB- (Fitch)	Baa2 (Moody's) / BB+ (S&P) / BBB- (Fitch)	Baa2 (Moody's) / BB+ (S&P) / BBB- (Fitch)	Baa2 (Moody's) / BB+ (S&P) / BBB- (Fitch)	Baa2Moody's)/ BB+(S&P)/BBB-(Fitch)	Baa2(Moody's)/ BB+(S&P)/BBB-(Fit	
Lead Managers	Citi, HSBC, JP Morgan	Citi, HSBC (B&D), SG CIB, UniCredit	Citi, HSBC (B&D), SG CIB, UniCredit	Citi, HSBC (B&D), SG CIB, UniCredit / Goldman Sachs International BNP Paribas, Cititgroup GML, JP Morgan S. pls, UniCredit Bank AG		BNP Paribas, Cititgroup GML, JP Morgan S. pls, UniCredit Bank AG	
Currency Denomination	EUR	EUR	EUR	EUR	EUR	EUR	
Nominal Value	EUR 1,493,000,000	EUR 1,250,000,000	EUR 1,000,000,000	EUR 900,000,000*	EUR 1,144,000,000	EUR 850,000,00	
Pricing Date	26.06.2014	19.03.2015	19.03.2015	19.03.2015/ 13.11.2015 14.03.2016		14.03.2016	
Settlement Date	03.07.2014	26.03.2015	26.03.2015	26.03.2015/ 20.11.2015 21.03.2016		21.03.2016	
Maturity	03.09.2024	26.03.2022	26.03.2027	26.03.2035	21.03.2023	21.03.2028	
Date of Interest Payments	Payable annually on 3 September, first interest payment on 3.09.2015	Payable annually on 26 May, first interest payment on 26.03.2016	Payable annually on 26 May, first interest payment on 26.03.2016	Payable annually on 26 May, first interest payment on 26.03.2016	Payable annually on 21 May, first interest payment on 21.03.2017	Payable annually of May, first interest payment on 21.03.2017	
Interest Coupon	2.950 %	2.000 %	2.625 %	3.125 %	1.875 %	3.000 %	
Issue Price	99.085	98.849	98.918	97.982/88.514	98.192	98.237	
Yield	3.055 %	2.179 %	2.732 %	3.264 % 5 3.989 %	2.156 %	3.179 %	
Receipts	EUR 1,478,816,500	EUR 1,235,612,500	EUR 989,180,000	EUR 832,847,000/ EUR 44,257,000	EUR 1,123,316,480	EUR 835,014,500	
Interest Rate Convention	ACT/ACT	ACT/ACT	ACT/ACT	ACT/ACT	ACT/ACT	ACT/ACT	
Registrar	Luxembourg Stock Exchange	Luxembourg Stock Exchange	Luxembourg Stock Exchange	Luxembourg Stock Exchange	Luxembourg Stock Exchange	Luxembourg Stock Exchange	
ISIN	XS1083844503	XS1208855616	XS1208855889	XS1208856341	XS1382693452	XS1382696398	
Legislation	English	English	English	English	English	English	
Bond Format	Registered	Registered	Registered	Registered	Registered	Registered	

 $[\]mbox{\ensuremath{^{*-}}}$ the placed volumes of the issue in the amount of EUR 850,000,000 and EUR 50,000,000.

2. Issues of Government Securities Held by Residents and Non-Residents

Government Securities Issued and Held by Non-Residents, BGN'000

Types of Government Securities	31.12.2018	31.03.2019	30.06.2019	30.09.2019	31.10.2019	30.11.2019
Government securities issued for budget financing	65,356.1	49,273.7	48,133.7	55,748.0	57,669.4	60,326.2
- in BGN	36,411.0	33,108.0	31,968.0	38,845.0	39,808.0	41,350.0
- in EUR	28,945.1	16,165.7	16,165.7	16,903.0	17,861.4	18,976.2
Government securities issued for structural reform	4.6	-	-	-	-	-
- in EUR	1.6	-	-	-	-	-
- in USD	3.0	-	-	-	-	-
TOTAL	65,360.7	49,273.7	48,133.7	55,748.0	57,669.4	60,326.2

Government Securities Issued on the International Markets and Held by Residents, EUR million

Types of Government Securities	31.12.2018	31.03.2019	30.06.2019	30.09.2019	31.10.2019	30.11.2019
Bulgarian Eurobonds with a fixed interest rate of 2.95 %, maturing in 2024	953.4	994.2	993.0	973.8	983.2	984.1
Bulgarian Eurobonds with a fixed interest rate of 2.00 %, maturing in 2022	914.3	911.2	806.1	808.8	806.8	808.4
Bulgarian Eurobonds with a fixed interest rate of 2.625 %, maturing in 2027	616.6	623.8	630.0	622.7	628.1	633.5
Bulgarian Eurobonds with a fixed interest rate of 3.125 %, maturing in 2035	178.0	187.7	198.4	199.0	198.9	202.0
Bulgarian Eurobonds with a fixed interest rate of 1.875 %, maturing in 2023	781.9	828.3	830.5	821.7	830.2	828.2
Bulgarian Eurobonds with a fixed interest rate of 3.0 %, maturing in 2028	365.5	392.4	404.2	407.8	405.8	419.4
TOTAL (EUR million)	3,809.7	3,937.6	3,862.2	3,834.1	3,853.1	3,875.6

Bulgarian Bonds Issued on International Capital Markets and Held by Residents in the Banking Sector and Other Sectors, EUR million

Types of Government Securities	Currency	31.12.2018	31.03.2019	30.06.2019	30.09.2019	31.10.2019	30.11.2019
Bulgarian Eurobonds with a fixed interest rate of 2.95 %, maturing in 2024 XS1083844503	EUR	953.44	994.24	993.00	973.80	983.21	984.12
Held by Banking sector	EUR	639.20	639.49	643.85	631.74	641.45	643.44
Held by Other sectors	EUR	314.24	354.75	349.15	342.06	341.76	340.68
Bulgarian Eurobonds with a fixed interest rate of 2 %, maturing in 2022 XS1208855616	EUR	914.28	911.23	806.10	808.80	806.80	808.37
Held by Banking sector	EUR	748.26	747.98	683.88	686.58	693.58	704.15
Held by Other sectors	EUR	166.02	163.25	122.22	122.22	113.22	104.22
Bulgarian Eurobonds with a fixed interest rate of 2.625 %, maturing in 2027 XS1208855889	EUR	616.54	623.82	629.95	622.96	628.12	633.48
Held by Banking sector	EUR	391.19	405.12	417.76	410.61	415.77	417.55
Held by Other sectors	EUR	225.34	218.70	212.19	212.35	212.35	215.93
Bulgarian Eurobonds with a fixed interest rate of 3.125%, maturing in 2035 XS1208856341	EUR	177.99	187.73	198.43	199.03	198.92	202.02
Held by Banking sector	EUR	65.67	70.30	69.00	69.00	69.00	69.20
Held by Other sectors	EUR	112.32	117.43	129.43	130.03	129.92	132.82
Bulgarian Eurobonds with a fixed interest rate of 1.875 %, maturing in 2023 XS1382693452	EUR	781.95	828.27	830.55	821.68	830.18	828.18
Held by Banking sector	EUR	557.73	602.31	577.96	569.63	578.13	583.17
Held by Other sectors	EUR	224.22	225.96	252.59	252.04	252.04	245.01
Bulgarian Eurobonds with a fixed interest rate of 3.0 %, maturing in 2028 XS1382696398	EUR	365.51	392.37	404.18	407.83	405.83	419.38
Held by Banking sector	EUR	229.39	253.89	265.69	269.23	266.33	267.78
Held by Other sectors	EUR	136.11	138.49	138.49	138.60	139.50	151.60
TOTAL	EUR	3,809.71	3,937.65	3,862.21	3,834.11	3,853.06	3,875.55

3. Issues of Government Securities Held by Pension Funds, Pension Insurance, Insurance and Health Insurance Companies

Information about Bulgarian government securities issued on the domestic and international markets and held by non-banking financial institutions*

Source: Financial Supervision Commission

	Pension funds	and pension insura	ance companies	
Currency	Universal pension funds	Professional pension funds	VPF (incl. those by professional scheme)	Total
	265,457	27,619	13,173	306,248
BGN	206,693	19,535	9,746	235,974
EUR	58,764	8,084	3,427	70,274
	1,481,391	108,023	143,287	1,732,701
EUR	506,869	30,449	43,332	580,650
EUR	101,632	4,730	0	106,362
EUR	287,542	23,306	16,398	327,247
EUR	64,348	4,212	8,995	77,554
EUR	322,982	33,802	49,312	406,096
EUR	198,018	11,524	25,249	234,791
	BGN EUR EUR EUR EUR EUR EUR	Currency Universal pension funds 265,457 BGN 206,693 EUR 58,764 1,481,391 EUR 506,869 EUR 101,632 EUR 287,542 EUR 64,348 EUR 322,982 EUR 198,018	Currency Universal pension funds Professional pension funds 265,457 27,619 BGN 206,693 19,535 EUR 58,764 8,084 LUR 1,481,391 108,023 EUR 101,632 4,730 EUR 287,542 23,306 EUR 64,348 4,212 EUR 322,982 33,802 EUR 198,018 11,524	Currency funds pension funds professional scheme) 265,457 27,619 13,173 BGN 206,693 19,535 9,746 EUR 58,764 8,084 3,427 LUR 1,481,391 108,023 143,287 EUR 506,869 30,449 43,332 EUR 101,632 4,730 0 EUR 287,542 23,306 16,398 EUR 64,348 4,212 8,995 EUR 322,982 33,802 49,312

Notes: *Data as of 31.12.2019. Data are given in BGN'000; UPF – Universal pension fund, PPF – Professional pension fund, VPF – Voluntary pension fund, VPFPS – Voluntary pension fund by professional scheme

Information about Bulgarian government securities issued on the domestic and international markets and held by non-banking financial institutions*

Source: Financial Supervision Commission

, 3,				Commission
Towns of Community Committee		Insurance	Total	
Types of Government Securities	Currency	General insurance companies	Life insurance companies	
1. Government securities issued on the domestic market		508,243	337,576	845,819
1.1. BGN-denominated	BGN	473,728	224,105	697,834
1.2. EUR-denominated	EUR	34,515	113,470	147,985
2. Government securities issued on the international markets		205,972	211,002	416,974
2.1. Bulgarian Eurobonds with a fixed interest rate of 2.95 %, maturing in 2024, XS1083844503	EUR	49,783	13,684	63,467
2.2. Bulgarian Eurobonds with a fixed interest rate of 2.0 %, maturing in 2022, XS1208855616	EUR	15,029	3,578	18,607
2.3. Bulgarian Eurobonds with a fixed interest rate of 2.625 %, maturing in 2027, XS1208855889	EUR	58,218	35,871	94,090
2.4. Bulgarian Eurobonds with a fixed interest rate of 3.125 %, maturing in 2035, XS1208856341	EUR	7,269	135,798	143,067
2.5. Bulgarian Eurobonds with a fixed interest rate of 1.875 %, maturing in 2023, XS1382693452	EUR	39,721	4,799	44,520
2.6. Bulgarian Eurobonds with a fixed interest rate of 3.0 %, maturing in 2028, XS1382696398	EUR	35,951	17,271	53,223

Notes: *Data as of 30.09.2019. Data are given in BGN'000

Information about Bulgarian government securities issued on the domestic and international markets and held by non-banking financial institutions*

Source: Financial Supervision

		Other non-banking financial institutions
Types of Government Securities	Currency	(Investment firms and CIS)*
1. Government securities issued on the domestic market		8,104
1.1. BGN-denominated	BGN	8,104

Notes: Data as of 30.09.2019. Data are given in BGN'000 CIS - collective investment schemes, which under Bulgarian law are investment companies of open and closed-end type and

mutual funds;

* The data relate only to the investment and trading portfolios of non-bank investment firms.

4. Size, Structure and Dynamics of Government and Government Guaranteed Debt

Government and Government Guaranteed Debt, million EUR

as of 31.12.2018	as of 31.03.2019	as of 30.06.2019	as of 30.09.2019	as of 31.10.2019	as of 30.11.2019	as of 31.12.2019
2,788.6	2,305.8	2,459.5	2,766.2	2,801.6	2,801.6	2,801.6
2,772.0	2,305.8	2,459.5	2,766.2	2,801.6	2,801.6	2,801.6
16.6	0.0	0.0	0.0	0.0	0.0	0.0
8,493.4	8,493.3	8,429.6	8,421.8	8,407.8	8,480.7	8,458.6
6,637.0	6,637.0	6,637.0	6,637.0	6,637.0	6,637.0	6,637.0
1,856.4	1,856.3	1,792.6	1,784.8	1,770.8	1,843.7	1,821.6
11,282.0	10,799.1	10,889.1	11,188.0	11,209.4	11,282.3	11,260.2
20.1	17.8	18.0	18.4	18.5	18.6	18.6
34.8	35.3	34.0	33.8	33.9	33.6	33.2
924.5	908.3	880.4	868.2	864.2	863.2	852.2
959.5	943.6	914.5	902.0	898.1	896.8	885.4
1.7	1.6	1.5	1.5	1.5	1.5	1.5
	31.12.2018 2,788.6 2,772.0 16.6 8,493.4 6,637.0 1,856.4 11,282.0 20.1 34.8 924.5 959.5	31.12.2018 31.03.2019 2,788.6 2,305.8 2,772.0 2,305.8 16.6 0.0 8,493.4 8,493.3 6,637.0 6,637.0 1,856.4 1,856.3 11,282.0 10,799.1 20.1 17.8 34.8 35.3 924.5 908.3 959.5 943.6	31.12.2018 31.03.2019 30.06.2019 2,788.6 2,305.8 2,459.5 2,772.0 2,305.8 2,459.5 16.6 0.0 0.0 8,493.4 8,493.3 8,429.6 6,637.0 6,637.0 6,637.0 1,856.4 1,856.3 1,792.6 11,282.0 10,799.1 10,889.1 20.1 17.8 18.0 34.8 35.3 34.0 924.5 908.3 880.4 959.5 943.6 914.5	31.12.2018 31.03.2019 30.06.2019 30.09.2019 2,788.6 2,305.8 2,459.5 2,766.2 2,772.0 2,305.8 2,459.5 2,766.2 16.6 0.0 0.0 0.0 8,493.4 8,493.3 8,429.6 8,421.8 6,637.0 6,637.0 6,637.0 6,637.0 1,856.4 1,856.3 1,792.6 1,784.8 11,282.0 10,799.1 10,889.1 11,188.0 20.1 17.8 18.0 18.4 34.8 35.3 34.0 33.8 924.5 908.3 880.4 868.2 959.5 943.6 914.5 902.0	31.12.2018 31.03.2019 30.06.2019 30.09.2019 31.10.2019 2,788.6 2,305.8 2,459.5 2,766.2 2,801.6 2,772.0 2,305.8 2,459.5 2,766.2 2,801.6 16.6 0.0 0.0 0.0 0.0 8,493.4 8,493.3 8,429.6 8,421.8 8,407.8 6,637.0 6,637.0 6,637.0 6,637.0 6,637.0 1,856.4 1,856.3 1,792.6 1,784.8 1,770.8 11,282.0 10,799.1 10,889.1 11,188.0 11,209.4 20.1 17.8 18.0 18.4 18.5 34.8 35.3 34.0 33.8 33.9 924.5 908.3 880.4 868.2 864.2 959.5 943.6 914.5 902.0 898.1	31.12.2018 31.03.2019 30.06.2019 30.09.2019 31.10.2019 30.11.2019 2,788.6 2,305.8 2,459.5 2,766.2 2,801.6 2,801.6 2,772.0 2,305.8 2,459.5 2,766.2 2,801.6 2,801.6 16.6 0.0 0.0 0.0 0.0 0.0 8,493.4 8,493.3 8,429.6 8,421.8 8,407.8 8,480.7 6,637.0 6,637.0 6,637.0 6,637.0 6,637.0 6,637.0 6,637.0 1,856.4 1,856.3 1,792.6 1,784.8 1,770.8 1,843.7 11,282.0 10,799.1 10,889.1 11,188.0 11,209.4 11,282.3 20.1 17.8 18.0 18.4 18.5 18.6 34.8 35.3 34.0 33.8 33.9 33.6 924.5 908.3 880.4 868.2 864.2 863.2 959.5 943.6 914.5 902.0 898.1 896.8

^{* &}quot;Government debt" is any debt issued pursuant to the Government Debt Law.

Notes:

- 1. Debt at nominal value.
- 2. GDP actual data for 2018 BGN 109,695 million (NSI) and projection for 2019 BGN 118,625 million (MoF) are used in calculations.
- 3. Debt in euro is recalculated based on end-of-period BNB central exchange rates of the relevant currencies against the Bulgarian lev.
- 4. Preliminary data for the last quarter.

Note: Due to roundings (in totals and percentages) some total positions in the tables and graphs are not exhausted from the constituent.

CENTRAL GOVERNMENT DEBT AND GUARANTEES

Monthly Bulletin / DECEMBER 2019

ISSN 2367-868X

The contents of the bulletin may be quoted or reproduced without further permission. Due acknowledgment is requested.

Published by the Ministry of Finance Government Debt Directorate

tel. (+359 2) 9859 2496

https://www.minfin.bg/en/statistics/20 Ministry of Finance address in Reuters: MFBG01