CENTRAL GOVERNMENT DEBT AND GUARANTEES

AT 107-59 L 101-43 Last 108-58 V 8.0 BULLET

MONT

APRIL 2017

ISSN 2367-868X

Abreviations used: GDP - Gross Domestic Product; GS – Government Securities; EBRD - European Bank for Reconstruction and Development; EIB – European Investment Bank; SBL – State Budget Law: SDCLL - Student and Doctoral-Candidate Loans Law;

ZUNK – Bulgarian Abbreviation of the Law on Settlement of Non-performing Credits Negotiated prior to 31 December 1990 (LSNC); IMF – International Monetary Fund ICM – International Capital Markets; MF – Ministry of Finance; JBIC – Japan Bank for International Cooperation; GMTN Programme - Global Medium Term Note (Bonds) Programme

1. Structure and Dynamics of Central Government Debt

By end-April 2017 central government debt* totalled EUR 13,448.1 million in nominal terms, including domestic debt of EUR 3,229.9 million and external debt of EUR 10,218.2 million. Central government debt posted a decrease of EUR 0.5 million on the end of the previous month.

Central Government Debt Amount, m	illion EUR				
Structure	as of 31.12.2016	as of 31.01.2017	as of 28.02.2017	as of 31.03.2017	as of 30.04.2017
Domestic debt	3,507.7	3,276.4	3,153.1	3,206.4	3,229.9
I. GS issued for financing the budget	3,340.0	3,146.5	3,021.4	3,072.5	3,103.2
1. Treasury bills	0.0	0.0	0.0	0.0	0.0
2. Treasury bonds	3,340.0	3,146.5	3,021.4	3,072.5	3,103.2
II. Government securities issued for structural reform	47.5	31.5	31.7	31.6	31.3
III. Domestic loans of units within subsector Central Government	120.2	98.4	100.0	102.3	95.4
External Debt	10,273.7	10,273.0	10,265.1	10,242.1	10,218.2
I. Bonds issued in ICM	7,532.9	7,532.9	7,532.9	7,532.9	7,532.9
II. Loans	2,739.5	2,740.1	2,732.2	2,709.2	2,685.2
1. Government Loans	1,055.2	1,055.3	1,055.4	1,039.0	1,029.8
1.1 Paris Club	25.2	25.2	25.2	18.9	18.9
1.2. World Bank	432.9	432.9	433.0	422.9	413.7
1.3. European Union	597.2	597.2	597.2	597.2	597.2
2. Other Government Loans	290.0	290.0	290.0	290.0	290.0
2.1. Schuldschein transferable loans	290.0	290.0	290.0	290.0	290.0
3. Government investment loans	795.9	796.4	797.0	790.7	786.3
4.External loans of units within subsector Central Government	599.7	598.4	589.9	589.6	579.1
Central Government debt, total	13,781.4	13,549.4	13,418.3	13,448.6	13,448.1
Total Centrral government debt/GDP (%)	29.1	27.3	27.0	27.1	27.1
Domestic central government debt/GDP (%)	7.4	6.6	6.3	6.5	6.5
External central government debt/GDP (%)	21.7	20.7	20.7	20.6	20.6

*-"Central Government debt" means the debt of the central government according to the Council Regulation (EC) № 479/2009 of 25 May 2009 on the application of the Protocol on the excessive deficit procedure annexed to the Treaty establishing the European Community.

Notes 1. Debt at nominal value.

2. Revised GDP data for 2016 (BGN 92,635 million) and GDP projection for 2017 (BGN 97,156 million) are used in calculations.

3. Debt in euro is recalculated based on end-of-period BNB central exchange rates of the relevant currencies against the Bulgarian lev.

4. Preliminary data.

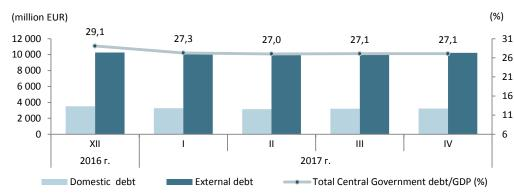
5. The data are consolidated within the subsector Central Government, liabilities in the form of debt instruments that are assets for units included in the subsector are eliminated /assets as of 30.04.2017 in the amount of EUR 87.4 mln., Includinug EUR 54.1 mln. external debt/

6. Information about the size, structure and dynamics of government and government guaranteed debt /issued pursuant to the Government Debt Law/ and published until May 2016 in the bulletin "Government debt" is contained in the application on p.13.

MONTHLY BULLETIN | APRIL 2017

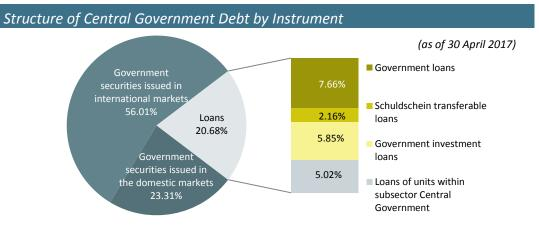
Page 2/13





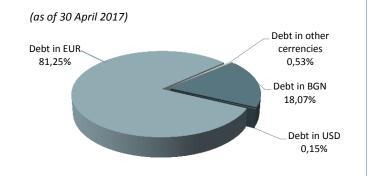
By end-April the central government debt to GDP ratio came to 27.1%. Ratios of domestic and external central government debts accounted for 6.5 and 20.6 per cent, respectively.





Central Government Debt Currency Structure

Central Government Debt Interest Rate Structure



(as of 30 April 2017) Debt with fixed interest rates 90,96%

Original Maturity of Outstanding Debt Residual Maturity of Outstanding Debt (as of 30 April 2017) (as of 30 April 2017) over 10 years 23,31% up to 1 year up to 5 years over 10 years 11,01% 14,07% 59,77% from 5 to 10 years 43,45% from 5 to 10 from 1 to 5 years years 26,15% 22,23%

MONTHLY BULLETIN | APRIL 2017

Page 3/13



Central government debt payments at the end of April 2017 amounted to BGN 1,490.2 million, of which BGN 1 101.1 million repayments and BGN 389.1 million interests. Dominating were the repayments on budget financing government securities and interest payments on government securities issued in ICM.

2. Government Securities Issues

In April 2017 the Ministry of Finance has issued under Ordinance No. 5, through auctions held by the BNB, one 4-year issue to the amount of BGN 60.0 million:

At the auctions held primary dealers of GS subscribed BGN 149.4 million in total.

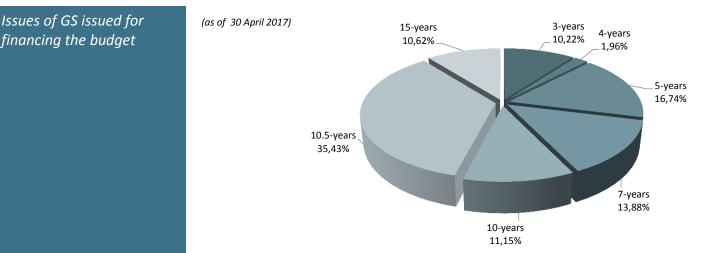
The orders approved were with total nominal value BGN 60.0 million.

The bid-to-cover ratio of the issue is 2.49.

The yield achieved on the primary market in general reflects the demand and the preferences of the participants in the GS market. Annual average yield of 4-year issue is 0.11%.

Auctions Held for the Sale of GS in 2017

Date of auction	Date of payment	Issue No.	Date of issuing	Maturity date	Maturity	C οι	ipon	Currency	Average annual yield	Average approved price	Bid-to-cover ratio	Nominal value
23.01.2017	25.01.2017	BG2040017217	25.01.2017	25.07.2027	10.5-years	Fixed %	1.95%	BGN	1.76%	101.84	4.22	50,000,000
20.02.2017	22.02.2017	BG2030017110	22.02.2017	22.02.2021	4-years	Fixed %	0.30%	BGN	0.18%	100.48	3.55	60,000,000
20.03.2017	22.03.2017	BG2040017217	25.01.2017	25.07.2027	10.5-years	Fixed %	1.95%	BGN	1.80%	101.47	1.92	100,000,000
24.04.2017	26.04.2017	BG2030017110	22.02.2017	22.02.2021	4-years	Fixed %	0.30%	BGN	0.11%	100.74	2.49	60,000,000
											TOTAL	270,000,000



Outstand	ling Governn	nent Se	curities	lssues <u>as</u>	of 30.04.2	017					
GS by maturity	ISIN of the issue	Currency	Date of issuing	Maturity date	Nominal value of the offer (thousand)	Total nominal value of the bids received (thousand)	Total nominal value of the bids approved (thousand)	Average price of the bids approved per BGN/EUR 100	Interest rate	Bid-to- cover ratio	Average annual yield
3-year	BG2030015114	BGN	28.01.2015	28.01.2018	550,000.00	993,500.00	426,500.00	101.36	1.10%	1.81	0.53%
3-year	BG2030016112	BGN	17.02.2016	17.02.2019	200 000.00	340 950.00	200 000.00	100.43	0.50%	1.70	0.36%
4-year	BG2030017110	BGN	22.02.2017	22.02.2021	120 000.00	362 350.00	120 000.00	100.61	0.30%	3.02	0.14%
5-year	BG2030013119	BGN	23.01.2013	23.01.2018	330,000.00	780,880.00	330,000.00	104.06	3.00%	2.37	2.10%
5-year	BG2030014117	BGN	22.01.2014	22.01.2019	310,000.00	576,680.00	310,000.00	101.23	2.50%	1.86	2.24%
5-year	BG2030115112	BGN	04.02.2015	04.02.2020	600,000.00	1,051,650.00	400,000.00	103.59	1.85%	1.75	0.97%
7-year	BG2040112216	EUR	18.01.2012	18.01.2019	125,000.00	388,065.00	125,000.00	105.56	4.50%	3.10	3.56%
7-year	BG2040113214	EUR	16.01.2013	16.01.2020	165,000.00	478,946.00	165,000.00	104.77	3.50%	2.90	2.73%
7-year	BG2040114212	EUR	12.02.2014	12.02.2021	145,000.00	411,270.00	145,000.00	103.59	3.00%	2.84	2.42%
10-year	BG2040008216	BGN	16.01.2008	16.01.2018	330,000.00	850,935.00	290,700.00	98.32	4.50%	2.58	4.63%
10-year	BG2040009214	BGN	28.01.2009	28.01.2019	184,250.00	374,975.00	157,500.00	84.84	4.95%	2.04	7.29%
10-year	BG2040115219	BGN	22.04.2015	22.04.2025	300,000.00	583,316.45	235,000.00	99.45	2.30%	1.94	2.37%
10.5-year	BG2040010212	EUR	13.01.2010	13.07.2020	265,000.00	761,440.00	313,110.00	92.64	5.00%	3.02	6.08%
10.5-year	BG2040011210	BGN	19.01.2011	19.07.2021	320,000.00	777,335.00	322,900.00	97.73	5.00%	2.55	5.36%
10.5-year	BG2040012218	BGN	11.01.2012	11.07.2022	305,000.00	993,475.00	305,000.00	105.93	5.00%	3.26	4.32%
10.5-year	BG2040013216	BGN	09.01.2013	09.07.2023	350,000.00	764,329.40	350,000.00	104.31	4.00%	2.18	3.52%
10.5-year	BG2040014214	BGN	15.01.2014	15.07.2024	380,000.00	902,040.00	380,000.00	105.61	4.00%	2.37	3.37%
10.5-year	BG2040015211	BGN	14.01.2015	14.07.2025	50,000.00	181,030.00	50,000.00	100.24	3.10%	3.62	3.09%
10.5-year	BG2040016219	BGN	27.01.2016	27.07.2026	300,000.00	458,300.00	300,000.00	97.62	2.25%	1.53	2.53%
10.5-year	BG2040017217	BGN	25.01.2017	25.07.2027	150,000.00	403,250.00	150 000.00	101.59	1.95%	2.69	1.79%
15-year	BG2040403219	EUR	12.11.2003	11.10.2018	100,000.00	350,871.54	100,000.00	100.35	6.00%	4.08	5.96%
15-year	BG2040210218	EUR	29.09.2010	29.09.2025	45,000.00	311,355.00	234,105.00	94.24	5.75%	6.92	6.45%

Notes:

1. The GS yield is calculated on the basis of ISMA – International Yield.

2. For treasury bonds average prices from the auctions for the sale of the relevant issues are shown.

Government Securities	lssued to Settle N	lon-performing L	oans of State-ow.	ned Companies to	o Banks
Legal regulation	CMD 186/93	Art. 4 ZUNK/93	Art. 5 ZUNK/93	CMD 3/94	§10 of TFP of SBL/99
Issue No.	BG 2009993226	BG 2009893228	BG 2009794228	BG 2009693222	BG 2040099223
Issue date	01.07.1993	01.10.1993	01.01.1994	01.12.1993	01.07.1999
Maturity date	01.07.2017	01.10.2018	01.01.2019	01.12.2018	01.01.2019
Maturity (years)	24	25	25	25	19.5
Grace period (years)	4	5	5	5	
Redemption term (years)	20	20	20	20	19.5
Installments Погасителни вноски	20 equal annual Instalments 20				
Principal (thousand)	127.18 BGN	861.25 BGN	18 859.57 USD	92.41 BGN	16 706.17 EUR
Interest payments	semiannual	semiannual	semiannual	annual	semiannual
Interest	BIR	BIR	LIBOR*	BIR	EURIBOR**

Notes:

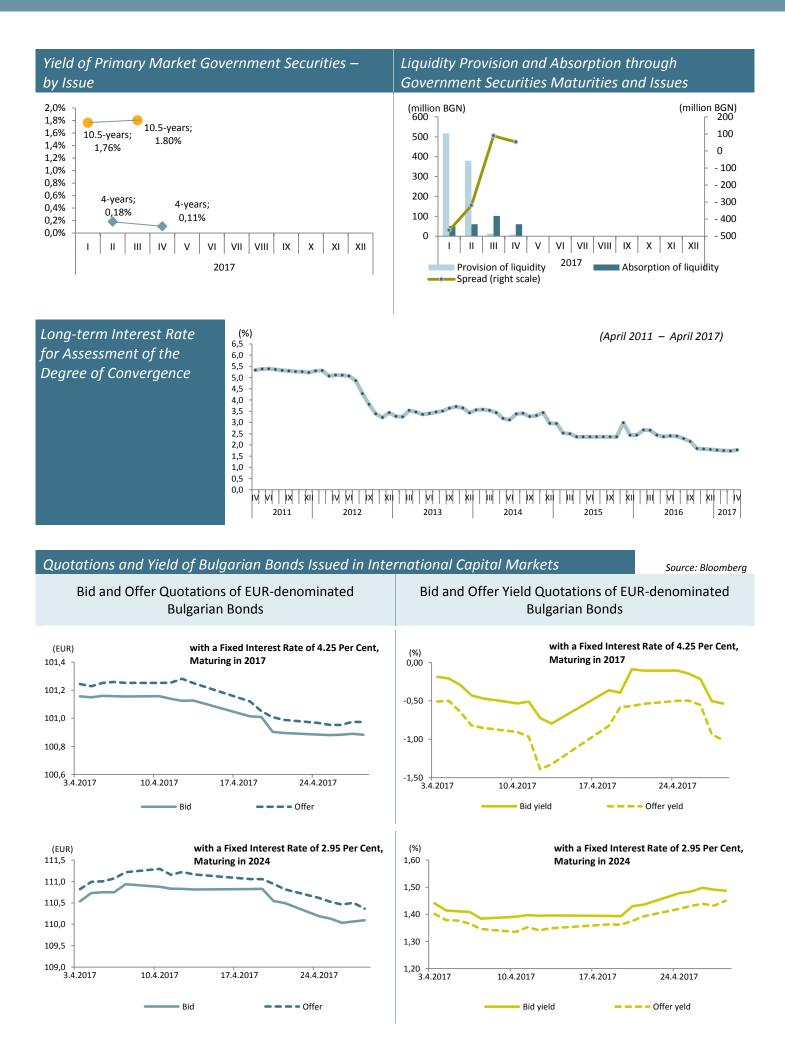
1. EUR-denominated issue BG 2040099223 has the same status as the USD-denominated issue BG 2009794228 (issued under Article 5 of the Law on Settlement of Non-performing Credits negotiated prior to 31 December 1990).

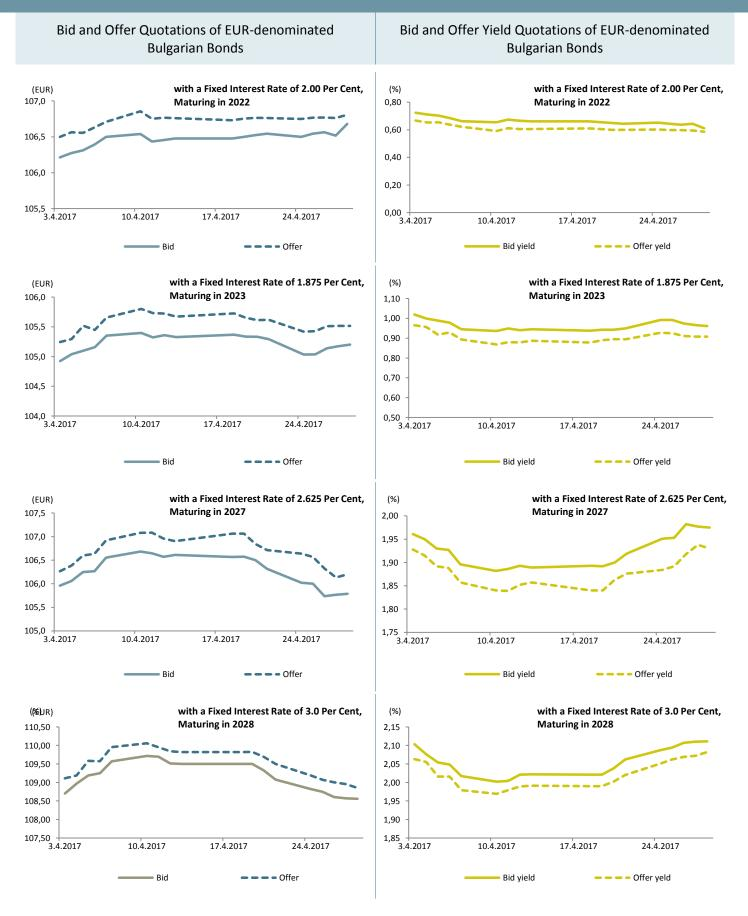
2. Pursuant to CM Decree No. 22 of 1995, long-term government bonds issued under ZUNK may be used to repay obligations of state-owned enterprises, firms and commercial companies to the government, transformed under Article 10 of ZUNK. In meeting these obligations, transformed under Article 10 of ZUNK. In meeting these obligations, transformed under Article 10 of ZUNK. In meeting these obligations, transformed under Article 10 of ZUNK. In meeting these obligations, long-term government bonds are valued at their nominal value for the bonds denominated in US dollars, and 80 ner cent for those denominated in levs

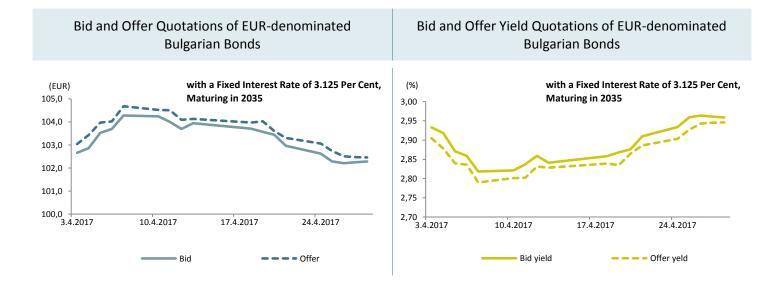
per cent for those denominated in levs. * Six-month LIBOR of the US dollar for the preceding interest period; the amount of the interest coupon is announced by the Minister of Finance no later than three days after the beginning of each interest period.

beginning of each interest period. ** Six-month EURIBOR for the preceding interest period; the amount of the interest coupon is announced by the Minister of Finance no later than three days after the beginning of each interest period.

Principals are based on actual data as of 30 April 2017.







3. Central Government Guarantees Structure and Dynamics

By end-April central government guarantees totalled EUR 271.2 million in nominal terms, including external central government guarantees of EUR 235.5 milion and domestic central government guarantees of EUR 35.7 milion. In nominal terms, debt posted a decrease of EUR 2.7 million compared to the previous month.

The central government guaranteed debt to GDP ratio was 0.5 per cent.

At the end of April 2017 central government guaranteed debt payments amounted to BGN 40,150.0 thousand, including principal payments of BGN 38,692.7 thousand and interest payments of BGN 1,457.3 thousand.

Central Government Guarantees, million EUR

Structure	31.12.2016	31.01.2017	28.02.2017	31.03.2017	30.04.2017
Central government guaranteed debt	226.8	225.6	226.3	273.9	271.2
I. Domestic central government guaranteed debt	33.6	34.1	35.6	35.6	35.7
1.Guarantees under the Student and Doctoral- Candidate Loans Act	33.6	34.1	35.6	35.6	35.7
II. External central government guaranteed debt	193.2	191.6	190.7	238.3	235.5
1. World Bank	9.5	9.5	9.5	9.5	9.2
2. European Investment Bank	1.2	1.4	1.4	1.4	1.4
3. Other	182.4	180.7	179.8	227.4	224.9
Central government guaranteed debt/GDP (%)	0.5	0.5	0.5	0.6	0.5

Notes:

1.Debt at nominal value.

2. Revised GDP data for 2016 (BGN 92,635 million) and GDP projection for 2017 (BGN 97,156 million) are used in calculations.

3.Debt is recalculated in euro based on end-of-period BNB central exchange rates of the relevant currencies against the Bulgarian lev by the end of the corresponding period.

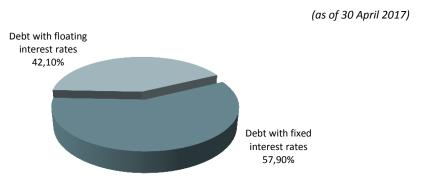
4. Preliminary data.

5.For statistical reporting purposes, loans of units of the sector "General government "/incl. "Central government " subsector, "Local government" subsector and "Social security funds" subsector / for, which has issued state guarantees are recorded as debt of the relevant subsector of "General government" to which they belong.

MONTHLY BULLETIN | APRIL 2017

Page 8/13

Central Government Guaranteed Debt Interest Rate Structure



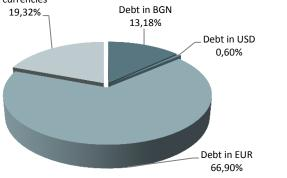
In April, in the central government guaranteed debt interest rate structure debt with fixed interest rates was 57.9 per cent and debt with floating interest rates – 42.1 per cent.

In the structure of central government guaranteed debt by sector, other industries occupied the largest share (47.1 per cent), followed by energy (39.7 per cent) and education (13.2 per cent).

(as of 30 April 2017) Other 47,14% Education 13,18% Energy 39,68%

Central Government Guaranteed Debt Structure by Sector

Central Government Guaranteed Debt Currency Structure (as of 30 April 2017) Debt in other currencies



The currency structure of central government guaranteed debt experienced certain changes due to the operations conducted during the month. At the end of the period the share of debt in euro reached 66.9 per cent, that in other currencies was 19.3 per cent, in levs and US dollars 13.2 and 0.6 per cent, respectively.

Appendix

1. Bulgarian Bonds Issued on the International Capital Markets

Bonds Issued on ICM

	Bulgarian Eurobonds issued on ICM, with a fixed interest rate of 4.25%, maturing on 9 July 2017	Bulgarian Eurobonds issued on ICM, with a fixed interest rate of 2.950%, maturing on 3 September 2024	Bulgarian Eurobonds issued on ICM under the GMTN Programme, with a fixed interest rate of 2.0%, maturing on 26 April 2022	Bulgarian Eurobonds issued on ICM under the GMTN Programme, with a fixed interest rate of 2.625%, maturing on 26 April 2027	Bulgarian Eurobonds issued on ICM under the GMTN Programme, with a fixed interest rate of 3.125%, maturing on 26 April 2035	Bulgarian Eurobonds issued on ICM, with a fixed interest rate of 1.875%, maturing on 21 April 2023 r.	Bulgarian Eurobonds issued on ICM, with a fixed interest rate of 3.0%, maturing on 21 April 2028
ISSUER	REPUBLIC OF BULGARIA	REPUBLIC OF BULGARIA	REPUBLIC OF BULGARIA	REPUBLIC OF BULGARIA	REPUBLIC OF BULGARIA	REPUBLIC OF BULGARIA	REPUBLIC OF BULGARIA
Format	Reg S	Reg S	RegS	RegS	RegS	Reg S	Reg S
Credit Ratings	Baa2/BBB	Baa2 (Moody's)/ BBB- (S&P) / BBB- (Fitch)	Baa2 (Moody's)/ BB+ (S&P) / BBB- (Fitch)	Baa2 (Moody's)/ BB+ (S&P) / BBB- (Fitch)	Baa2 (Moody's)/ BB+ (S&P) / BBB- (Fitch)	Baa2(Moody's)/ BB+(S&P) / BBB- (Fitch)	Baa2(Moody's)/ BB+(S&P) / BBB- (Fitch)
Issue's Rating	Baa2/BBB	Baa2 (Moody's) / BBB- (S&P) / BBB- (Fitch)	Baa2 (Moody's) / BB+ (S&P) / BBB- (Fitch)	Baa2 (Moody's) / BB+ (S&P) / BBB- (Fitch)	Baa2 (Moody's) / BB+ (S&P) / BBB- (Fitch)	Baa2Moody's)/ BB+(S&P)/BBB- (Fitch)	Baa2(Moody's)/ BB+(S&P)/BBB- (Fitch)
Lead Managers	BNP Paribas, HSBC, Raiffeisen Bank International	Citi, HSBC, JP Morgan	Citi, HSBC (B&D), SG CIB, UniCredit	Citi, HSBC (B&D), SG CIB, UniCredit	Citi, HSBC (B&D), SG CIB, UniCredit / Goldman Sachs International	BNP Paribas, Cititgroup GML, JP Morgan S. pls, UniCredit Bank AG	BNP Paribas, Cititgroup GML, JP Morgan S. pls, UniCredit Bank AG
Currency Denomination	EUR	EUR	EUR	EUR	EUR	EUR	EUR
Nominal Value	EUR 950,000,000	EUR 1,493,000,000	EUR 1,250,000,000	EUR 1,000,000,000	EUR 900,000,000	EUR 1,144,000,000	EUR 850,000,000
Pricing Date	02.07.2012	26.06.2014	19.03.2015	19.03.2015	19.03.2015/ 13.11.2015	14.03.2016	14.03.2016
Settlement Date	09.07.2012	03.07.2014	26.03.2015	26.03.2015	26.03.2015/ 20.11.2015	21.03.2016	21.03.2016
Maturity	09.07.2017	03.09.2024	26.03.2022	26.03.2027	26.03.2035	21.03.2023	21.03.2028
Date of Interest Payments	Payable annually on 9 July	Payable annually on 3 September, first interest payment on 3.09.2015	Payable annually on 26 April, first interest payment on 26.03.2016	Payable annually on 26 April, first interest payment on 26.03.2016	Payable annually on 26 April, first interest payment on 26.03.2016	Payable annually on 21 April, first interest payment on 21.03.2017	Payable annuall on 21 April, first interest paymer on 21.03.2017
Interest Coupon	4.250%	2.950%	2.000%	2.625%	3.125%	1.875%	3.000%
Issue Price	99.182	99.085	98.849	98.918	97.982/88.514	98.192	98.237
Yield	4.436%	3.055%	2.179%	2.732%	3.264%/3.989%	2.156%	3.179%
Receipts	EUR 941,754,000	EUR 1,478,816,500	EUR 1,235,612,500	EUR 989,180,000	EUR 832,847,000/ EUR 44,257,000	EUR 1,123,316,480	EUR 835,014,50
Interest Rate Convention	ACT/ACT	ACT/ACT	ACT/ACT	ACT/ACT	ACT/ACT	ACT/ACT	ACT/ACT
Registrar	Luxembourg Stock Exchange	Luxembourg Stock Exchange	Luxembourg Stock Exchange	Luxembourg Stock Exchange	Luxembourg Stock Exchange	Luxembourg Stock Exchange	Luxembourg Stock Exchange
ISIN	XS0802005289	XS1083844503	XS1208855616	XS1208855889	XS1208856341	XS1382693452	XS1382696398
Legislation	English	English	English	English	English	English	English
Bond Format	Registered	Registered	Registered	Registered	Registered	Registered	Registered

*- the placed volumes of the issue in the amount of EUR 850,000,000 and EUR 50,000,000.

2. Issues of Government Securities Held by Residents and Non-Residents

Types of Government Securities	31.12.2016	31.01.2017	28.02.2017	31.03.2017
Government securities issued for budget financing	88,854.0	86,826.9	83,458.5	112,463.1
- in BGN	42,782.5	40,755.4	37,387.0	37,387.0
- in EUR	46,071.5	46,071.5	46,071.5	75,076.1
Government securities issued for structural reform	14.7	9.6	9.7	9.7
- in EUR	4.7	3.2	3.2	3.2
- in USD	9.9	6.5	6.6	6.5
TOTAL	88,868.6	86,836.5	83,468.2	112,472.8

Government Securities Issued on the International Markets and	Held by Resi	dents, EUR	million	
Types of Government Securities	31.12.2016	31.01.2017	28.02.2017	31.03.2017
Bulgarian Eurobonds with a fixed interest rate of 4.25%, maturing in 2017	513.5	517.3	553.3	570.9
Bulgarian Eurobonds with a fixed interest rate of 2.95%, maturing in 2024	648.7	671.2	695.7	701.3
Bulgarian Eurobonds with a fixed interest rate of 2.00%, maturing in 2022	801.1	819.2	838.9	846.4
Bulgarian Eurobonds with a fixed interest rate of 2.625%, maturing in 2027	613.3	614.8	640.4	647.9
Bulgarian Eurobonds with a fixed interest rate of 3.125%, maturing in 2035	254.4	253.5	254.7	259.6
Bulgarian Eurobonds with a fixed interest rate of 1.875%, maturing in 2023	592.2	613.5	617.0	613.4
Bulgarian Eurobonds with a fixed interest rate of 3.0%, maturing in 2028	344.0	332.4	344.9	340.2
TOTAL (EUR million)	3,767.2	3,821.8	3,944.8	3,979.6

Bulgarian Bonds Issued on International Capital Markets and Held by Residents in the Banking Sector and Other Sectors

Types of Government Securities	Currency	31.12.2016	31.01.2017	28.02.2017	31.03.2017
Bulgarian Eurobonds with a fixed interest rate of 4.25%, maturing in 2017	EUR	513.50	517.25	553.25	570.90
XS0802005289	LON				
Held by Banking sector	EUR	418.35	422.10	459.10	477.10
Held by Other sectors	EUR	95.15	95.15	94.15	93.80
Bulgarian Eurobonds with a fixed interest rate of 2.95%, maturing in 2024 XS1083844503	EUR	648.72	671.22	695.67	701.29
Held by Banking sector	EUR	438.94	430.49	450.44	457.26
Held by Other sectors	EUR	209.78	240.73	245.23	244.03
Bulgarian Eurobonds with a fixed interest rate of 2%, maturing in 2022 XS1208855616	EUR	801.10	819.17	838.85	846.42
Held by Banking sector	EUR	645.25	668.33	684.28	690.84
Held by Other sectors	EUR	155.85	150.85	154.58	155.58
Bulgarian Eurobonds with a fixed interest rate of 2.625%, maturing in 2027 XS1208855889	EUR	613.29	614.79	640.43	647.85
Held by Banking sector	EUR	392.37	394.87	419.76	415.37
Held by Other sectors	EUR	220.92	219.92	220.67	232.48
Bulgarian Eurobonds with a fixed interest rate of 3.125%, maturing in 2035 XS1208856341	EUR	254.35	253.47	254.71	259.61
Held by Banking sector	EUR	130.63	130.63	130.63	130.63
Held by Other sectors	EUR	123.72	122.84	124.08	128.98
Bulgarian Eurobonds with a fixed interest rate of 1.875%, maturing in 2023 XS1382693452	EUR	592.24	613.53	616.95	613.38
Held by Banking sector	EUR	418.76	438.46	443.03	439.46
Held by Other sectors	EUR	173.48	175.07	173.92	173.92
Bulgarian Eurobonds with a fixed interest rate of 3.0%, maturing in 2028	EUR	343.95	332.41	344.91	340.21
X\$1382696398					
Held by Banking sector	EUR	218.79	207.04	219.54	209.04
Held by Other sectors	EUR	125.17	125.37	125.37	131.17
TOTAL (EUF	R million)	3,767.15	3,821.83	3,944.77	3,979.64

Page 12/13

3. Issues of Government Securities Held by Pension Funds, Pension Insurance, Insurance and Health Insurance Companies

Information about Bulgarian government securities issued on the domestic and international markets and held by non-banking financial institutions*

Source: Financial Supervision Commission

		Pension funds and pension insurance companies						
Types of Government Securities	Currency	Universal pension funds	Professional pension funds	VPF (incl. those by professional scheme)	Total			
1. Government securities issued on the domestic market		493 457	65 529	43 604	602 590			
1.1. BGN-denominated	BGN	215 984	29 678	20 589	266 251			
1.2. EUR-denominated	EUR	276 046	35 611	22 991	334 649			
1.3. USD-denominated	USD	1 426	240	23	1 690			
2. Government securities issued on the international capital markets		1 343 287	124 229	100 326	1 561 583			
2.1. Bulgarian Eurobonds with a fixed interest rate of 4.25%, maturing in 2017, XS0802005289	EUR	1 265	0	0	1 265			
2.2.Bulgarian Eurobonds with a fixed interest rate of 2.95%, maturing in 2024, XS1083844503	EUR	305 087	24 207	28 148	357 442			
2.3.Bulgarian Eurobonds with a fixed interest rate of 2.0%, maturing in 2022, XS1208855616	EUR	241 621	11 720	7 482	260 823			
2.4.Bulgarian Eurobonds with a fixed interest rate of 2.625%, maturing in 2027, XS1208855889	EUR	306 227	44 177	19 755	370 158			
2.5.Bulgarian Eurobonds with a fixed interest rate of 3.125%, maturing in 2035, XS1208856341	EUR	67 446	4 817	12 871	85 134			
2.6. Bulgarian Eurobonds with a fixed interest rate of 1.875%, maturing in 2023, X\$1382693452	EUR	233 729	27 055	24 501	285 285			
2.7. Bulgarian Eurobonds with a fixed interest rate of 3.0%, maturing in 2028, XS1382696398	EUR	187 912	5 994	7 569	201 475			

Notes: *Data as of 30.04.2017. Data are given in BGN'000; UPF – Universal pension fund, PPF – Professional pension fund, VPF – Voluntary pension fund, VPFPS – Voluntary pension fund by professional scheme

Information about Bulgarian government securities issued on the domestic and international markets and held by non-banking financial institutions*

Source: Financial Supervision Commission

Turner of Courses and Coursition		Insurance	companies	Total
Types of Government Securities	Currency	General insurance companies	Life insurance companies	
1. Government securities issued on the domestic market		433 490	303 543	737 034
1.1. BGN-denominated	BGN	367 874	135 620	503 494
1.2. EUR-denominated	EUR	64 943	161 774	226 717
1.3. USD-denominated	USD	674	6 149	6 823
2. Government securities issued on the international markets		210 957	235 350	446 307
2.1. Bulgarian Eurobonds with a fixed interest rate of 4.25%, maturing in 2017, XS0802005289	EUR	55 092	13 349	68 441
2.2.Bulgarian Eurobonds with a fixed interest rate of 2.95%, maturing in 2024, XS1083844503	EUR	39 642	67 454	107 097
2.3.Bulgarian Eurobonds with a fixed interest rate of 2.0%, maturing in 2022, XS1208855616	EUR	15 136	3 115	18 252
2.4.Bulgarian Eurobonds with a fixed interest rate of 2.625%, maturing in 2027, XS1208855889	EUR	35 254	37 264	72 518
2.5.Bulgarian Eurobonds with a fixed interest rate of 3.125%, maturing in 2035, XS1208856341	EUR	9 091	83 821	92 912
2.6. Bulgarian Eurobonds with a fixed interest rate of 1.875%, maturing in 2023, XS1382693452	EUR	29 785	13 185	42 970
2.7. Bulgarian Eurobonds with a fixed interest rate of 3.0%, maturing in 2028, XS1382696398	EUR	26 956	17 161	44 117

Notes: *Data as of 31.12.2016. Data are given in BGN'000

Commission

Source: Financial Supervision

Information about Bulgarian government securities issued on the domestic and international markets and held by non-banking financial institutions*

Other non-banking financial institutions **Types of Government Securities** (Investment firms and CIS)* Currency 5 859 1. Government securities issued on the domestic market 5 850 1.1. BGN-denominated BGN 9 1.3. USD-denominated USD 1 655 2. Government securities issued on the international markets 2.1. Bulgarian Eurobonds with a fixed interest rate of 2.95%, EUR 1 655 maturing in 2024, XS1083844503

Notes: Data as of 31.12.2016. Data are given in BGN'000

CIS - collective investment schemes, which under Bulgarian law are investment companies of open and closed-end type and mutual funds;

* The data relate only to the investment and trading portfolios of non-bank investment firms.

4. Size, Structure and Dynamics of Government and Government Guaranteed Debt

Government and Government Guaranteed Debt, million EUR								
	as of 31.12.2016	as of 31.01.2017	as of 28.02.2017	as of 31.03.2017	as of 31.03.2017			
Government debt*								
Domestic government debt	3,438.2	3,241.6	3,086.6	3,137.5	3,167.8			
I.GS issued for financing the budget	3,385.8	3,206.8	3,051.5	3,102.6	3,133.3			
II.GS issued for structural reform	52.4	34.8	35.1	34.9	34.5			
External Government Debt	9,728.1	9,728.7	9,729.3	9,706.7	9,693.1			
I. Bonds issued in ICM	7,587.0	7,587.0	7,587.0	7,587.0	7,587.0			
II. Loans	2,141.1	2,141.7	2,142.3	2,119.7	2,106.1			
Government debt, total	13,166.3	12,970.3	12,815.9	12,844.2	12,860.9			
Total government debt/GDP (%)	27.8	26.1	25.8	25.9	25.9			
Governmentguaranteed debt								
Domestic government guaranteed debt	33.6	34.1	35.6	35.6	35.7			
External government guaranteed debt	821.9	821.2	819.8	867.0	862.7			
Government guaranteed debt, total	855.5	855.3	855.4	902.5	898.4			
Government guaranteed debt/GDP (%)	1.8	1.7	1.7	1.8	1.8			

* - "Government debt" is any debt issued pursuant to the Government Debt Law.

Notes:

1. Debt at nominal value.

2. Revised GDP data for 2016 (BGN 92,635 million) and GDP projection for 2017 (BGN 97,156 million) are used in calculations.

3. Debt in euro is recalculated based on end-of-period BNB central exchange rates of the relevant currencies against the Bulgarian lev.

4. Preliminary data for the last month.

CENTRAL GOVERNMENT DEBT AND GUARANTEES Monthly Bulletin / April 2017	Published by the Ministry of Finance Government Debt Directorate
ISSN 2367-868X	tel. (+359 2) 9859 2464 , (+359 2) 9859 2468
The contents of the bulletin may be quoted or reproduced without further	http://www.minfin.bg/bg/statistics/20
permission. Due acknowledgment is requested.	Ministry of Finance address in Reuters: MFBG01