REPUBLIC OF BULGARIA MINISTRY OF FINANCE

COVERNMENTEDEST — VANAGEMENT

MONTHLY BULLETIN

APRIL 2012

REPUBLIC OF BULGARIA MINISTRY OF FINANCE

GOVERNMENT DEBT MANAGEMENT

ISSN 1311 - 0047

This issue includes materials and data received prior to 18 May 2012.

The contents of the *Government Debt Management* bulletin may be quoted or reproduced without further permission. Due acknowledgment is requested.

Published by the Ministry of Finance, Government Debt and Financial Markets Directorate, tel. 02 9859 2451, 02 9859 2463.

Website: www.minfin.bg

Ministry of Finance address in Reuters: MFBG01.

Subscriptions: tel. 02 9145 1351.

Computer typeset: Publications Division of the Bulgarian National Bank.

Printed and bound in the BNB Printing Centre.

Contents

1	Government Securities Issues	. 5
2	Domestic Government Debt Dynamics	11
3	External Government Debt Dynamics	20
4	Government Debt Structure	26
5	Government Guaranteed Debt Structure	34
6	Municipal Debt and Social Security Funds Debt Structure	38
7	Consolidated Government Debt Amount	40
	Appendices	41

Abbreviations

BGN The Abbreviation of the Redenominated Bulgarian Lev

BNB Bulgarian National Bank
CM Council of Ministers
CMA Credit Market Analysis Ltd
CMD Council of Ministers Decree

EBRD European Bank for Reconstruction and Development

EIB European Investment Bank
GDP Gross Domestic Product
GS Government Securities
IMF International Monetary Fund

JBIC Japan Bank for International Cooperation

MF Ministry of Finance

SBL of RB State Budget Law of the Republic of Bulgaria

TFP Transitional and Final Provisions

ZUNK Bulgarian Abbreviation of the Law on Settlement of Non-performing Credits

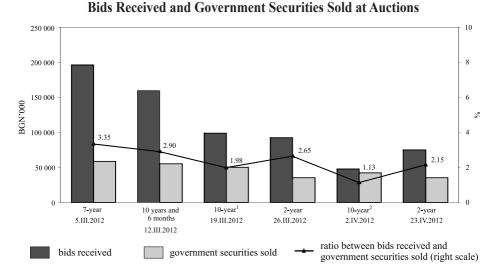
Negotiated prior to 31 March 1990 (LSNC)

GOVERNMENT SECURITIES ISSUES

In April the Ministry of Finance issued through auctions organized by the BNB two tap government securities issues under Ordinance No 5, including one medium-term (two-year) treasury bonds issue in levs (No BG2030012111) and one long-term (ten-year) treasury bonds issue (No BG2040008216).

At the auctions, primary dealers' bids totalled BGN 122,850.0 thousand, including two-year government securities of BGN 75,150.0 thousand and ten-year government securities of BGN 47,700.0 thousand (Charts 1 and 5). Approved bids totalled BGN 77,200.0 thousand: BGN 35,000.0 thousand for two-year government securities and BGN 42,200.0 thousand for ten-year government securities (Charts 1 and 5). Bid-to-cover ratio of the issues approved for sale in the review month accounted for 1.55: 2.15 for two-year issues and 0.95 for ten-year issues (Appendices).

Chart 1



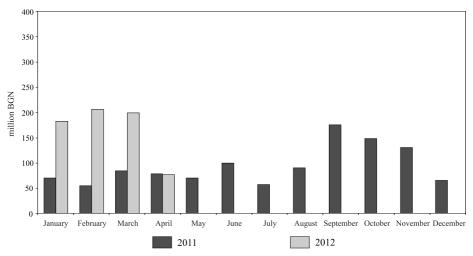
Notes: The above dates indicate the auction dates.

The issues of government securities with a maturity of 2 years, 7 years, 10 years and 10 years and 6 months are tap issues.

¹ The original maturity of the issue is 10 years but the residual term to maturity by 19 March 2012 is approximately 4 years and 10 months.

² The original maturity of the issue is 10 years but the residual term to maturity by 2 April 2012 is approximately 6 years.

Sales of Government Securities Issues



Government securities issued in April decreased by BGN 0.7 million on the same period of 2011 (Chart 2).

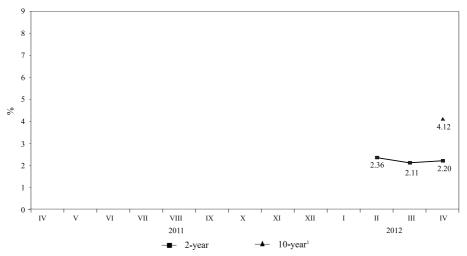
In the review month the yield attained in the primary market broadly reflected demand for and preferences in the government securities market. Yield of two-year government securities issued in April (BG2030012111) came to 2.20 per cent, while that of ten-year government securities (BG2040008216) posted a 4.12 per cent decline (Charts 3, 4 and 5; Appendices).

Prices of Issues Sold per BGN 100 Nominal Value

		MARC	APRIL 2012			
	2 years	7 years*	10 years	10 years and 6 months	2 years	10 years
	BG2030012111	BG2040112216	BG2040007218	BG2040012218	BG 2030012111	BG 2040008216
Minimum Average-we Maximum	100.22 eighted 100.27 100.45	101.77 101.95 102.24	103.33 103.54 104.05	100.72 100.90 101.34	99.96 100.10 100.22	101.23 102.15 103.32

^{*} Denominated in euro.

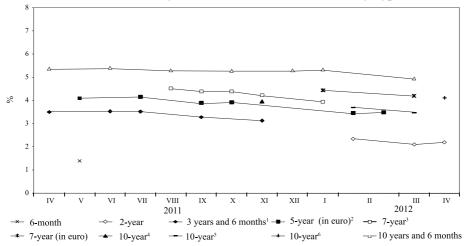
Dynamics of the Average Annual Yield of Primary Market Government Securities



¹ The original maturity of the issue is 10 years but the residual term to maturity by 2 April 2012 is approximately 6 years.

Chart 4

Yield of Primary Market Government Securities by Type



Notes: Effective annual yield

April 2012

¹ The original maturity of the issue is 3 years and 6 months but the residual term to maturity by 7 November 2011 is approximately 2 years and 7 months.

² The original maturity of the issue is 5 years but the residual term to maturity by 27 February 2012 is approximately 4 years.

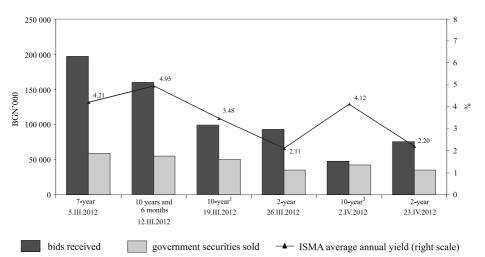
³ The original maturity of the issue is 7 years but the residual term to maturity by 23 January 2012 is approximately 5 years.

⁴ The original maturity of the issue is 10 years but the residual term to maturity by 28 November 2011 is approximately 4 years and 1 month.

⁵ The original maturity of the issue is 10 years but the residual term to maturity by 19 March 2012 is approximately 4 years and 10 months.

⁶ The original maturity of the issue is 10 years but the residual term to maturity by 2 April 2012 is approximately 6 years.

Yield and Sales of Government Securities



Notes: The above dates indicate the auction dates.

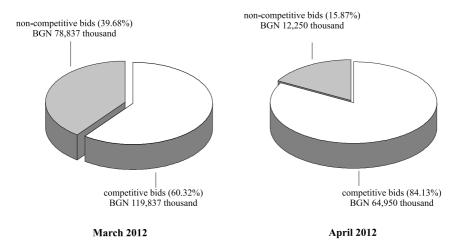
The issues of government securities with a maturity of 2 years, 7 years, 10 years and 10 years and 6 months are tap issues

¹ The original maturity of the issue is 10 years but the residual term to maturity by 19 March 2012 is approximately 4 years and 10 months.

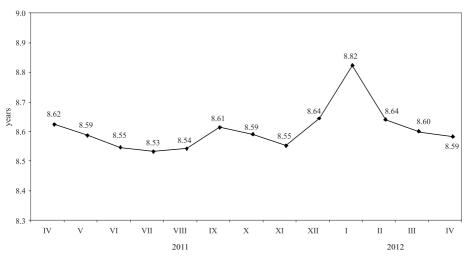
² The original maturity of the issue is 10 years but the residual term to maturity by 2 April 2012 is approximately 6 years.

Chart 6

Government Securities Bought in the Primary Market through Competitive and Non-competitive Bids

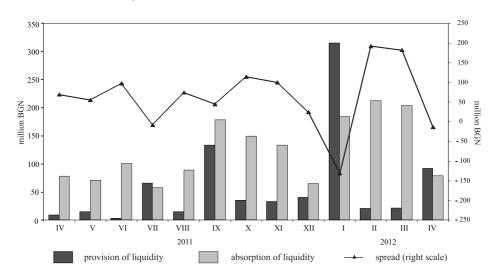


Average Term of Outstanding Government Securities Issues by Year



Note: The average term is calculated on the basis of the maturity structure of issued government securities pursuant to Ordinance No 5.

Chart 8
Liquidity Provision and Absorption
through Government Securities Matured and Issued



Pending Payments on Government Securities in June 2012

(BGN'000)

Government securities	Monday	Tuesday	Wednesday	Thursday	Friday
					1
ZUNK					
Bonds					
	4	5	6	7	8
Bills					
Bonds					
	11	12	13	14	15
Bills					
Bonds					
	18	19	20	21	22
Bills					
Bonds					5287.30
	25	26	27	28	29
Bills					
Bonds					

Note: When the payment day is not a business day, payment is effected on the following business day.

Calendar of Government Securities Issues in June 2012

(BGN)

Auction date	Payment date	Issue No.	Issue date	Maturity date	Issue term	Currency	Scheuled volume
4.06.2012	6.06.2012	BG2030012111	8.02.2012	8.02.2014	2 years	BGN	20 000 000
TOTAL Bonds							20 000 000

Notes: The Ministry of Finance reserves its right to make relevant adjustments in the calendar where necessary.

The issue calendar of government securities is published a month ahead, but no later than 30 days prior to the beginning of each month.

DOMESTIC GOVERNMENT DEBT DYNAMICS

By end-April domestic government debt totalled BGN 5,116,567.9 thousand in nominal terms. The share of government securities issues in total debt was 89.2 per cent (BGN 4,562,362.5 thousand), that of government securities issued for structural reform 4.3 per cent (BGN 219,205.4 thousand) and that of domestic government loans 6.5 per cent (BGN 335,000.0 thousand, Chart 9).

Government securities issued since early 2012 amounted to BGN 663,798.7 thousand. As a result of government securities issued over the review month, the shares of government securities with a maturity of two years rose to 2.0 per cent at the expense of the five-year and ten-year government securities whose shares posted a decrease to 16.1 per cent and 27.4 per cent (Chart 10). The average-weighted initial maturity of government securities issues was eight years and seven months. By the end of the review month government securities issued for structural reform amounted to BGN 219,205.4 thousand, while domestic government loans remained at their previous month's level of BGN 335,000.0 thousand.

The debt currency structure experienced a slight change in April. The shares of government securities in euro and US dollars slightly increased to 31.4 per cent and 2.0 per cent respectively, while the share of government securities in levs slightly decreased to 66.6 per cent on the previous month (Chart 11). Medium-term government securities rose to 27.9 per cent at the expense of short-term (domestic government loan) and long-term government securities which fell to 6.5 per cent and 65.5 per cent respectively (Chart 12). Government securities with fixed interest coupons comprised 95.7 per cent and those with floating interest coupons 4.3 per cent (Chart 13).

Compared with the previous month, the volume of debt with a residual term of one to five years, that of five to ten years and that of over ten years increased by 43.8 per cent, 30.2 per cent and 11.0 per cent respectively. Debt with a residual term of up to one year reached 15.0 per cent (Chart 14).

Since early-2012 interest and discounts paid on government securities issued in the domestic market totalled BGN 87,938.8 thousand, including BGN 86,677.1 thousand on government securities issues, or 98.6 per cent of the total repaid interest and discounts (Chart 16). Interest paid on ten-year bonds occupied the largest share at 29.6 per cent, followed by interest payments on five-year bonds at 22.3 per cent, on 15-year bonds at 21.1 per cent, on ten-year-and-six-month bonds at 17.8 per cent, on seven-year bonds at 5.9 per cent and on two-year-and-six-month bonds at 3.3 per cent (Chart 15).

Domestic Government Debt

(BGN'000)

Structure	Amount as of	Change	e in 2012	Amount as of
Structure	31 Dec. 2011	increase	decrease	30 April 2012
I. DEBT ON GOVERNMENT SECURITIES ISSUES				
1. Government securities issued in 2002	83 219.6	_	83 219.6	_
1.1. Long-term	83 219.6	-	83 219.6	_
10-year	83 219.6	-	83 219.6	-
2. Government securities issued in 2003	295 055.3	_	_	295 055.3
2.1. Long-term	295 055.3	_	_	295 055.3
10-year	99 472.3	-	-	99 472.3
15-year	195 583.0	-	-	195 583.0
EUR-denominated (lev equivalent)	195 583.0	-	-	195 583.0
3. Government securities issued in 2004	80 000.0	_	_	80 000.0
3.1. Long-term	80 000.0	_	_	80 000.0
10-year	80 000.0	-	-	80 000.0
4. Government securities issued in 2005	150,000,0			150,000,0
	150 000.0	-	-	150 000.0
4.1. Long-term	150 000.0	-	-	150 000.0
10-year	150 000.0	-	-	150 000.0
5. Government securities issued in 2006	201 090.0	-	-	201 090.0
5.1. Long-term	201 090.0	-	-	201 090.0
10-year	201 090.0	-	-	201 090.0
6. Government securities issued in 2007	488 677.7	100 000.0	238 677.7	350 000.0
6.1. Medium-term	238 677.7	-	238 677.7	-
5-year	238 677.7	-	238 677.7	-
6.2. Long-term	250 000.0	100 000.0	-	350 000.0
10-year	250 000.0	100 000.0	-	350 000.0
7. Government securities issued in 2008	253 300.0	42 200.0	_	295 500.0
7.1. Medium-term	84 800.0	_	_	84 800.0
5-year	84 800.0	-	-	84 800.0
7.2. Long-term	168 500.0	42 200.0	-	210 700.0
10-year	168 500.0	42 200.0	-	210 700.0
8. Government securities issued in 2009	390 500.0	_	_	390 500.0
8.1. Medium-term	233 000.0	_	_	233 000.0
5-year	233 000.0		-	233 000.0
8.2. Long-term	157 500.0	-	-	157 500.0
10-year	157 500.0	-	-	157 500.0
9. Government securities issued in 2010	1 674 079.0	63 520.0	_	1 737 599.0
9.1. Medium-term	602 867.2	-	-	602 867.2
2 years and 6 months	296 357.1	-	-	296 357.1
EUR-denominated (lev equivalent)	296 357.1	-	-	296 357.1
3 years and 6 months	306 510.0	-	-	306 510.0
9.2. Long-term	1 071 211.9	63 520.0	-	1 134 731.9
7-year	300 232.3	63 520.0	-	363 752.3
10 years and 6 months	313 110.0	-	-	313 110.0
15-year	457 869.6	-	-	457 869.6
EUR-denominated (lev equivalent)	457 869.6	-	-	457 869.6

(continued)

(continued) (BGN'000)

Structure	Amount as of	Chang	Change in 2012		
Structure	31 Dec. 2011	increase	decrease	as of 30 April 2012	
10. Government securities issued in 2011	604 539.5	135 949.7	-	740 489.3	
10.1. Medium-term	281 639.5	135 949.7	_	417 589.3	
5-year	281 639.5	135 949.7	-	417 589.3	
EUR-denominated (lev equivalent)	281 639.5	135 949.7	_	417 589.3	
10.2. Long-term	322 900.0	-	-	322 900.0	
10 years and 6 months	322 900.0	-	-	322 900.0	
11. Government securities issued in 2012	_	322 129.0	_	322 129.0	
11.1. Medium-term	_	90 000.0	_	90 000.0	
2-year	_	90 000.0	_	90 000.0	
11.2. Long-term	_	232 129.0	_	232 129.0	
7-year	-	127 129.0	_	127 129.0	
EUR-denominated (lev equivalent)	-	127 129.0	-	127 129.0	
10 years and 6 months	-	105 000.0	-	105 000.0	
TOTAL (I)	4 220 461.1	663 798.7	321 897.3	4 562 362.5	
Long-term government bonds issued pursuant to CM Decree No. 234 of 1992 Long-term government bonds issued	763.1	-	_	762.1	
				763.1	
pursuant to Articles 4 and 5 of ZUNK of 1993 in BGN	3 014 4	_	_	,	
	3 014.4 77 876 6		9 734 6	3 014.4	
in BGN	77 876.6		9 734.6 14 714 6	3 014.4 68 142.1	
in BGN denominated in USD			9 734.6 14 714.6 8 353.1	3 014.4	
in BGN denominated in USD lev equivalent denominated in EUR lev equivalent	77 876.6 117 716.8		14 714.6	3 014.4 68 142.1 100 743.9	
in BGN denominated in USD lev equivalent denominated in EUR	77 876.6 117 716.8 66 824.7		14 714.6 8 353.1	3 014.4 68 142.1 100 743.9 58 471.6	
in BGN denominated in USD lev equivalent denominated in EUR lev equivalent 3. Long-term government bonds issued	77 876.6 117 716.8 66 824.7 130 697.7		14 714.6 8 353.1	3 014.4 68 142.1 100 743.9 58 471.6 114 360.5	
in BGN denominated in USD lev equivalent denominated in EUR lev equivalent 3. Long-term government bonds issued pursuant to CM Decree No. 3 of 1994	77 876.6 117 716.8 66 824.7 130 697.7 323.4		14 714.6 8 353.1	3 014.4 68 142.1 100 743.9 58 471.6 114 360.5 323.4	
in BGN denominated in USD lev equivalent denominated in EUR lev equivalent 3. Long-term government bonds issued pursuant to CM Decree No. 3 of 1994 TOTAL (II) III. DOMESTIC GOVERNMENT LOANS	77 876.6 117 716.8 66 824.7 130 697.7 323.4		14 714.6 8 353.1	3 014.4 68 142.1 100 743.9 58 471.6 114 360.5 323.4	
in BGN denominated in USD lev equivalent denominated in EUR lev equivalent 3. Long-term government bonds issued pursuant to CM Decree No. 3 of 1994 TOTAL (II)	77 876.6 117 716.8 66 824.7 130 697.7 323.4 252 515.4	-	14 714.6 8 353.1 16 337.2	3 014.4 68 142.1 100 743.9 58 471.6 114 360.5 323.4 219 205.4	

Notes: 1. Data at nominal value.

- The lev equivalent of the increase/decrease in the debt denominated in foreign currency is based on the BNB exchange rate of the relevant currency against the lev on the date of the corresponding payment.
- The lev equivalent of the debt denominated in foreign currency is based on the BNB exchange rate of the relevant currency against the lev for the last business day of the respective period.

Changes in Domestic Government Debt

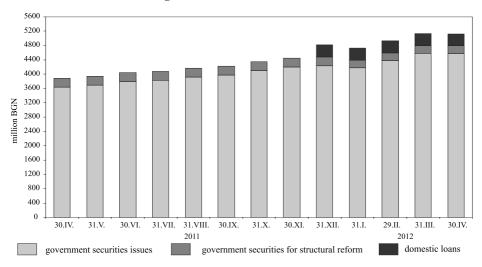
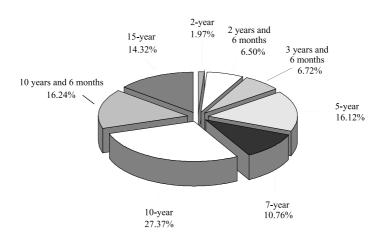


Chart 10

Outstanding Government Securities Issues as of 30 April



Note: The average-weighted maturity of government securities issues is 8 years and 7 months. It is calculated on the basis of the original maturity of above issues.

Currency Structure of Domestic Government Debt as of 30 April

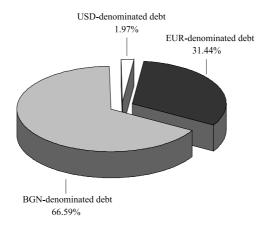
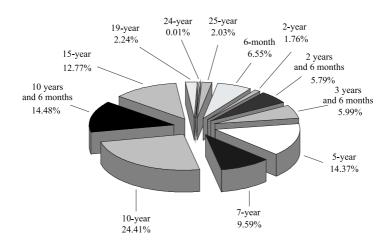


Chart 12

Maturity Structure of Domestic Government Debt as of 30 April



Interest Rate Structure of Domestic Government Debt as of 30 April

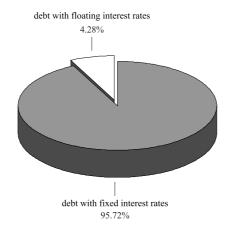
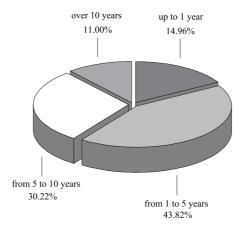


Chart 14
Residual Maturity of Domestic Government Debt as of 30 April



Expenditure on Domestic Government Debt between 1 January and 30 April 2012

(BGN'000)

	(BGN 000)
Debt structure	Amount of repaid interest (discount)
I. DEBT ON GOVERNMENT SECURITIES ISSUES	
1. Government securities issued in 2002	6 403.3
1.1. Long-term	6 403.3
10-year	6 403.3
2. Government securities issued in 2003	9 183.3
2.1. Long-term	9 183.3
10-year	3 315.8
15-year	5 867.5
3. Government securities issued in 2004	2 097.1
3.1. Long-term	2 097.1
10-year	2 097.1
4. Government securities issued in 2005	3 213.7
4.1. Long-term	3 213.7
10-year	3 213.7
•	
5. Government securities issued in 2006	3 548.0
5.1. Long-term	3 548.0
10-year	3 548.0
6. Government securities issued in 2007	11 362.2
6.1. Medium-term	9 722.3
5-year	9 722.3
6.2. Long-term	1 639.9
10-year	1 639.9
7. Government securities issued in 2008	4 323.7
7.1. Medium-term	1 816.8
5-year	1 816.8
7.2. Long-term	2 506.9
10-year	2 506.9
10-year	2 300.7
8. Government securities issued in 2009	9 157.0
8.1. Medium-term	5 226.9
5-year	5 226.9
8.2. Long-term	3 930.2
10-year	3 930.2
0. C	20 240 0
9. Government securities issued in 2010 9.1. Medium-term	29 240.0 2 979.8
	2 979.8
2 years and 6 months	26 260.2
9.2. Long-term	5 297.9
7-year	7 870.5
10 years and 6 months	13 091.8
15-year	13 091.8

(continued)

(continued) (BGN'000)

Debt structure	Amount of repaid interest (discount)
10. Government securities issued in 2011	11 419.1
10.1. Medium-term	3 302.5
5-year	3 302.5
10.2. Long-term	8 116.6
10 years and 6 months	8 116.6
11. Government securities issued in 2012	-3 270.4
11.1. Medium-term	- 400.4
2-year	- 400.4
11.2. Long-term	-2 870.0
7-year	-1 901.4
10 years and 6 months	- 968.5
TOTAL (I)	86 677.1
II. DEBT ON GOVERNMENT SECURITIES ISSUED for STRUCTURAL REFORM	
A. Debt on government securities issued to settle non-performing loans of state-owned companies to banks	
1. Bonds issued pursuant to CM Decree No. 234 of 1992	0.7
2. Bonds issued pursuant to Articles 4 and 5 of ZUNK of 1993	1 261.0
lev bonds	2.9
USD-denominated bonds (in BGN at the current exchange rate)	258.3
EUR-denominated bonds (in BGN at the fixed exchange rate)	999.8
3. Bonds issued pursuant to CM Decree No. 3 of 1994	-
TOTAL (II)	1 261.7
EXPENDITURE ON DOMESTIC GOVERNMENT DEBT, TOTAL	87 938.8

Structure of Expenditure on Government Securities Issues as of 30 April

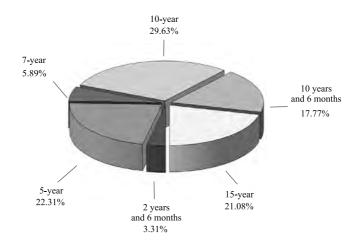
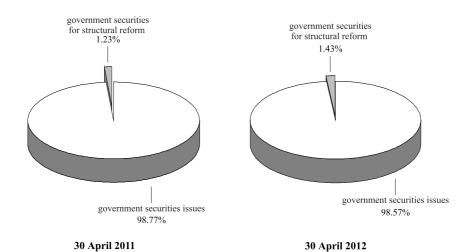


Chart 16

Structure of Expenditure on Domestic Government Debt



EXTERNAL GOVERNMENT DEBT DYNAMICS

By end-April external government debt totalled EUR 3520.7 million in nominal terms

Since the year start external financing came to BGN 191,311.5 thousand. Over the same period debt payments totalled BGN 279,029.8 thousand, including principal payments of BGN 72,362.1 thousand and interest payments of BGN 206,667.7 thousand. By end-April payments were made mainly on loans to the World Bank (BGN 35,611.2 thousand), government investment loans (BGN 19,575.3 thousand), loan to the Paris Club (BGN 12,314.3 thousand) and called government guarantees (BGN 4861.3 thousand). Interest was paid mainly on bonds (BGN 188,686.1 thousand), on government investment loans (BGN 9406.06 thousand), on loans to the World Bank (BGN 5498.7 thousand), and to the Paris Club (BGN 2930.8 thousand).

In April slight changes occurred in the debt currency structure as a result of utilized amounts and effected payments. Debt denominated in US dollars and in other currencies posted an increase on the previous month, reaching 24.0 per cent and 4.0 per cent respectively. The share of euro-denominated debt decreased slightly to 72.0 per cent by end-April (Chart 17). The interest rate structure also changed. Debt with floating interest rates reached 25.9 per cent and that with fixed interest rates 74.1 per cent (Chart 18). The average-weighted residual term to maturity of the debt was seven years and eight months (Chart 19).

In the external debt structure by creditor, global bonds occupied the largest share at 46.6 per cent, followed by government investment loans at 27.5 per cent and loans from the World Bank at 19.7 per cent. Obligations to the European Union, the Paris Club and called government loans came to 3.8 per cent, 2.3 per cent and 0.1 per cent respectively.

External Government Debt

(million EUR)

Structure	as of 31.XII.	as of 31.I.	as of 29.II.	as of 31.III.	as of 30.IV.
Structure	2011				
I. Bonds	1 658.1	1 643.0	1 626.6	1 631.8	1 639.7
EUR-denominated Bulgarian global bonds maturing in 2013 USD-denominated Bulgarian global bonds	818.5	818.5	818.5	818.5	818.5
maturing in 2015	839.6	824.5	808.1	813.4	821.2
II. Loans	1 829.6	1 837.1	1 829.1	1 860.9	1 881.0
1. Paris Club	88.1	88.1	88.1	81.9	81.9
2. World Bank	714.7	714.6	712.8	703.3	694.8
2.1. World Bank	688.1	688.1	688.1	679.0	669.9
2.2. JBIC (JEXIM)	26.6	26.5	24.7	24.3	25.0
3. European Union	134.8	134.8	134.8	134.8	134.8
3.1 European Investment Bank	134.8	134.8	134.8	134.8	134.8
4. Government investment loans	887.0	894.7	890.9	938.4	967.0
4.1. World Bank	225.4	230.7	238.0	238.4	240.7
4.2. European Investment Bank	500.0	503.1	501.3	549.9	574.4
4.3. Other	161.6	160.9*	151.6	150.1	151.9
5. Called government guarantees	4.9	4.9	2.5	2.5	2.5
5.1. World Bank	4.9	4.9	2.5	2.5	2.5
EXTERNAL GOVERNMENT DEBT	3 487.6	3 480.1	3 455.7	3 492.7	3 520.7

Notes: 1. Debt reported at nominal value.

^{2.} Debt is recalculated in euro based on end-of-period BNB central exchange rates of the relevant currencies against the Bulgarian lev.

^{3.} Preliminary data for the last month.

^{*} Updated data.

New External Financing and External Government Debt Payments as of 30 April

(BGN'000)

Structure	Received loans	Payments, incl.			
Structure	(tranches)	installments	interest		
External government debt	191 311.5	72 362.1	206 667.7		
I. Bonds	-	-	188 686.1		
EUR-denominated Bulgarian global					
bonds maturing in 2013	-	-	120 058.4		
USD-denominated Bulgarian global					
bonds maturing in 2015	-	-	68 627.75		
II. Loans	191 311.5	72 362.1	17 981.5		
1. Paris Club	-	12 314.3	2 930.8		
2. World Bank	-	35 611.2	5 498.7		
2.1. World Bank	-	35 611.2	5 498.7		
2.2. JBIC (JEXIM)	-	-	-		
3. European Union	-	-	-		
3.1. European Investment Bank	-	-	-		
4. Other	-	-	-		
5. Government investment loans	191 311.5	19 575.3	9 406.06		
5.1. World Bank	31 598.7	1 694.1	339.2		
5.2. European Investment Bank	159 372.8	12 952.4	7 692.8		
5.3. EBRD	-	-	-		
5.4. Other	340.1	4 928.9	1 374.1		
6. Called government guarantees	-	4 861.3	146.0		
6.1. World Bank	-	4 861.3	146.0		
6.2. European Investment Bank	-	-	-		
6.3. EBRD	-	-	-		
6.4. Other	-	-	-		

Notes: 1. The lev equivalent of the new external financing received and payments effected is calculated on the basis of BNB central exchange rates of the respective foreign currencies against the Bulgarian lev valid until 4.00 p.m. on the day of corresponding payment.

^{2.} Preliminary data.

Currency Composition of the External Government Debt as of 30 April

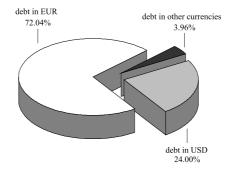


Chart 18

Interest Rate Structure of the External Government Debt as of 30 April

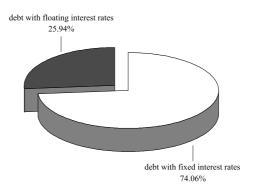
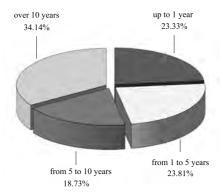


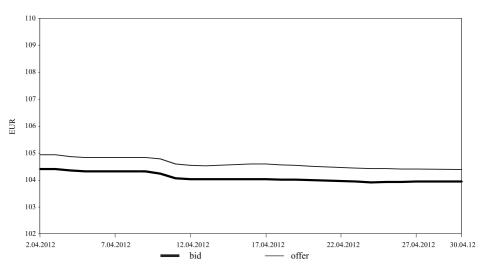
Chart 19

Residual Maturity of the External Government Debt as of 30 April



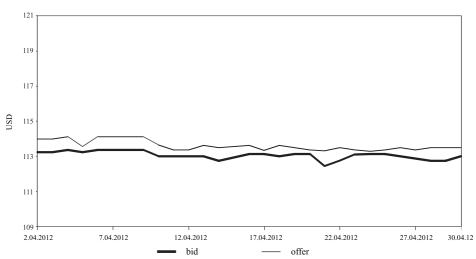
Note: The average-weighted residual maturity of the external government debt is 7 years and 8 months.

Bid and Offer Quotations of EUR-denominated Bulgarian Global Bonds with a Fixed Interest Rate of 7.50 Per Cent Maturing in 2013



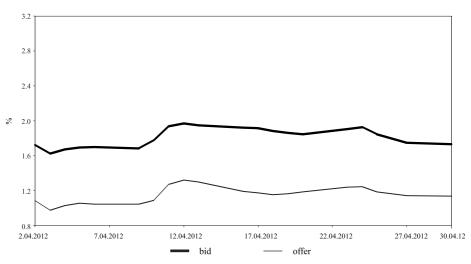
Source: Bloomberg.

Chart 21
Bid and Offer Quotations of USD-denominated Bulgarian Global Bonds with a
Fixed Interest Rate of 8.25 Per Cent Maturing in 2015



Source: Bloomberg

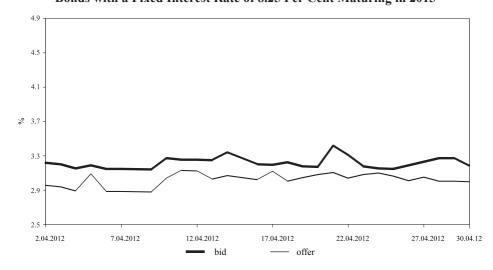
Yield Based on Bid and Offer Quotations of EUR-denominated Bulgarian Global Bonds with a Fixed Interest Rate of 7.50 Per Cent Maturing in 2013



Source: Bloomberg.

Chart 23

Yield Based on Bid and Offer Quotations of USD-denominated Bulgarian Global
Bonds with a Fixed Interest Rate of 8.25 Per Cent Maturing in 2015



Source: Bloomberg.

GOVERNMENT DEBT STRUCTURE

By end-April 2012 government debt totalled EUR 6136.7 million in nominal terms, including domestic debt of EUR 2616.1 million and external debt of EUR 3520.7 million. In nominal terms, government debt posted an increase of some EUR 25.36 million compared with the end of the previous month. This is mainly due to increases in domestic and external debts, along with the valuation adjustments reported over the review month.

By end-April the government debt to GDP ratio came to 15.3 per cent (Chart 24). The ratios of domestic and external government debts accounted for 6.5 per cent and 8.8 per cent respectively.

Domestic government debt occupied 42.6 per cent and external government debt 57.4 per cent in the debt structure (Chart 25).

By end-April debt denominated in US dollars reached 14.6 per cent, in euro 54.7 per cent, in levs 28.4 per cent and in other currencies 2.3 per cent (Chart 26).

In the structure of the debt by type of instrument and creditor, domestic debt occupied the largest share (42.6 per cent), followed by global bonds (26.7 per cent), government investment loans (15.8 per cent) and loans from the World Bank (11.3 per cent, Chart 27).

By end-April the debt interest rate structure also experienced changes: the share of debt with fixed interest rates reached 83.3 per cent and that of debt with floating interest rates comprised 16.7 per cent (Chart 28).

Government debt payments in April amounted to BGN 117.1 million (Chart 29). Since early 2012 payments in levs dominated the currency structure of debt payments (BGN 409.4 million), followed by payments in euro (recalculated in levs: BGN 226.3 million). Debt payments in US dollars totalled BGN 73.1 million (Chart 30).

Government Debt Amount

(million EUR)

Structure	as of 31.XII.	as of 31.I.	as of 29.II.	as of 31.III.	as of 30.IV.
Structure	2011				
Domestic government debt	2 458.3	2 412.5	2 516.7	2 618.6	2 616.1
I. Debt on government securities issues	2 157.9	2 128.9	2 234.2	2 335.8	2 332.7
II. Government securities issued for structural reform	129.1	112.3	111.3	111.6	112.1
III. Domestic loans	171.3	171.3	171.3	171.3	171.3
External government debt	3 487.6	3 480.1	3 455.7	3 492.7	3 520.7
I. Bonds	1 658.1	1 643.0	1 626.6	1 631.8	1 639.7
EUR-denominated Bulgarian global bonds maturing in 2013	818.5	818.5	818.5	818.5	818.5
USD-denominated Bulgarian global bonds matur- ing in 2015	839.6	824.5	808.1	813.4	821.2
II. Government loans	1 829.6	1 837.1	1 829.1	1 860.9	1 881.0
1. Paris Club	88.1	88.1	88.1	81.9	81.9
2. World Bank	714.7	714.6	712.8	703.3	694.8
2. 1. World Bank	688.1	688.1	688.1	679.0	669.9
2. 2. JBIC (JEXIM)	26.6	26.5	24.7	24.3	25.0
3. European Union	134.8	134.8	134.8	134.8	134.8
3.1. European Investment Bank	134.8	134.8	134.8	134.8	134.8
Government investment loans	887.0	894.7*	890.9	938.4	967.0
5. Called government guarantees	4.9	4.9	2.5	2.5	2.5
Debt, total	5 945.9	5 892.6	5 972.4	6 111.4	6 136.7
Debt/GDP (%)	15.5	14.7	14.9	15.2	15.3
Domestic government debt/GDP (%)	6.4	6.0	6.3	6.5	6.5
External government debt/GDP (%)	9.1	8.7	8.6	8.7	8.8

Notes: 1. Debt at nominal value.

^{2.} Revised GDP data for 2011: BGN 75,265.3 million, GDP projection for 2012: BGN 78,553.2 million.

^{3.} Debt is recalculated in euro based on end-of-period BNB central exchange rates of the relevant currencies against the Bulgarian lev.

^{4.} Preliminary data for the last month.

^{*} Updated data.

Domestic and External Government Debt Dynamics

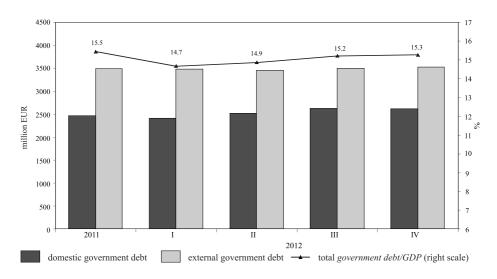


Chart 25 **Government Debt Structure as of 30 April**

external government debt 57.37%

Government Debt Currency Structure as of 30 April

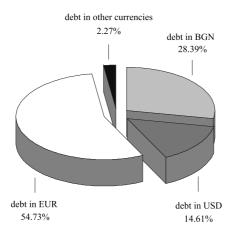
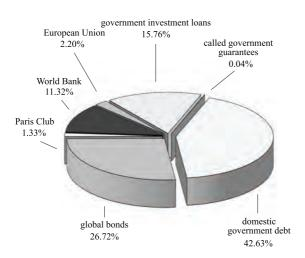


Chart 27

Government Debt Structure by Creditor as of 30 April



Government Debt Interest Rate Structure as of 30 April

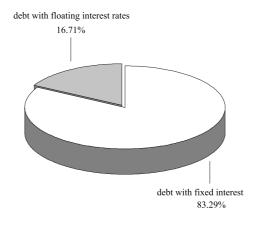
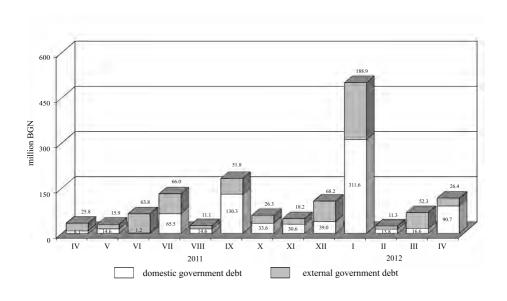
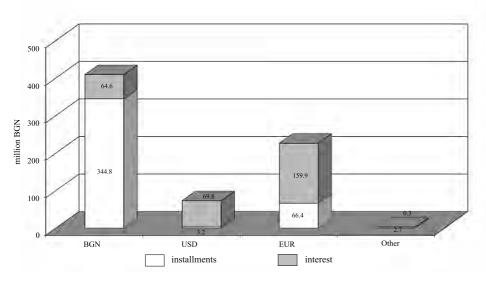


Chart 29

Government Debt Payments



Government Debt Payments by Type of Currency as of 30 April



Government Securities Issued in Domestic Market and Held by Non-residents

(BGN'000)

Covernment convities time	31.XII.	31.I.	29.II.	31.III.
Government securities type	2011		2012	
Government securities issues	48 918.5	37 939.5	47 504.5	52 486.7
– in BGN	23 633.4	13 661.7	19 442.6	24 362.3
– in EUR	25 285.1	24 277.8	28 061.8	28 124.3
Government securities issued for structural reform	28.1	31.1	29.2	29.3
- in BGN	0.6	-	-	-
– in EUR	12.6	12.6	11.1	11.1
- in USD	15.5	18.5	18.1	18.2
Total	48 946.6	37 970.7	47 533.6	52 516.0

Government Securities Issued in International Markets and Held by Residents

(million EUR)

Government securities type	31.XII.	31.I.	29.II. 2012	31.III.
	2011			
Eurobonds				
Global bonds	897.4	954.2	930.2	953.0
– in EUR	549.8	557.7	561.6	582.5
– in USD	347.6	396.5	368.6	370.5
Total	897.4	954.2	930.2	953.0

Bulgarian Government Securities Issued in the Domestic and International Markets and Held by Pension Funds and Pension Insurance Companies*

(BGN'000)

		Pension fu				
Securities	Currency	Pension insurance companies	Universal pension funds	Profession- al pension funds	Voluntary pension funds (incl. those by professional scheme)	Total
1. Government securities issued						
in the domestic market		-	449 347	62 898	62 615	574 859
1.1. BGN-denominated	BGN	-	244 159	30 948	34 427	309 535
1.2. EUR-denominated	EUR	-	205 188	31 949	28 187	265 325
1.3. USD-denominated	USD	-	0	0	0	0
2. Government securities issued in international markets (Bulgarian global bonds)		_	113 772	15 475	14 868	144 115
2.1. XS0145624432	EUR	_	19 485	1 723	3 198	24 406
		_				
2.2. XS0145623624	USD	-	94 287	13 752	11 670	119 709

^{*}Data as of 30 April 2012.

Source: Financial Supervision Commission.

Bulgarian Government Securities Issued in the Domestic and International Markets and Held by Insurance and Health Insurance Companies*

(BGN'000)

		Insurance a	Other non-bank financial institutions			
Securities	Currency	Total insurance companies	Life insurance companies	Health insurance companies	(investment intermediaries and collective investment schemes)**	Total
1. Government securities issued in the domestic market		138 195	168 589	10 576		317 360
1.1. BGN-denominated	BGN	100 792	69 966	8 131	-	178 889
1.2. EUR-denominated	EUR	36 025	86 060	2 445	-	124 530
1.3. USD-denominated	USD	1 378	12 563	0	-	13 941
2. Government securities issued in international markets (Bulgarian global bonds)		109 461	67 758	4 835		182 054
2.1. XS0145624432	EUR	86 382	38 654	3 786	-	128 822
2.2. XS0145623624	USD	23 079	29 104	1 049	-	53 232

^{*}Data as of 30 September 2011.

^{**}Under the Bulgarian legislation, collective investment schemes are open-end and closed-end investment companies and contractual funds.

Source: Financial Supervision Commission.

Bulgarian Global Bonds Held by Residents in the Banking Sector and Other Sectors

Dulandar alabah banda	Currency	31.XII.	31.I.	29.II.	31.III.
Bulgarian global bonds	(mln)	2011		2012	
1. 7.5% 2013 XS0145624432	EUR	549.81	557.71	561.63	582.52
1.1 Held by the banking sector	EUR	406.32	406.77	428.93	451.88
1.2 Held by the other sectors	EUR	143.49	150.94	132.70	130.64
2. 8.25% 2015 XS0145623624	USD	449.70	522.44	495.47	494.86
2.1 Held by the banking sector	USD	332.28	387.86	375.43	377.05
2.2 Held by the other sectors	USD	117.42	134.57	120.03	117.81
Total (million EUR)	EUR	897.36	954.22	930.20	953.03

Source: BNB.

5

GOVERNMENT GUARANTEED DEBT STRUCTURE

By end-April 2012 government guaranteed debt totalled EUR 570.1 million in nominal terms, including domestic government guarantees of EUR 8.4 million. It rose by some EUR 7.7 million on the end of the previous month. The increase was mainly due to valuation adjustments reported over the review month.

The government guaranteed debt to GDP ratio remained unchanged from the previous month at 1.4 per cent.

Amounts utilized since early 2012 came to BGN 4771.0 thousand, while payments on the debt totalled BGN 54,274.9 thousand, including principal payments of BGN 44,684.6 thousand and interest payments of BGN 9590.3 thousand.

Over the review month the currency structure of government guaranteed debt experienced certain changes due to conducted operations. By end-April the share of eurodenominated debt reached 41.4 per cent, that in other currencies was 54.1 per cent, in US dollars 3.1 and in levs 1.5 per cent (Chart 31).

In April government guaranteed debt interest rate structure also experienced changes: debt with fixed interest rates reached 61.5 per cent and debt with floating interest rates comprised 38.5 per cent (Chart 32).

In the structure of government guaranteed debt by sector, energy occupied the largest share (64.2 per cent), followed by transport (24.4 per cent) and other industries (11.4 per cent, Chart 33).

Government Guaranteed Debt

(million EUR)

Structure	as of 31.XII.	as of 31.I.	as of 29.II.	as of 31.III.	as of 30.IV.		
Structure	2011		2012				
Government guaranteed debt	612.1	608.6 581.7 562.4 570.1					
I. Domestic government guaranteed debt	6.1	6.9	8.1	8.4	8.4		
Guarantees under the Student Loan Law	6.1	6.9	8.1	8.4*	8.4		
II. External government guaranteed debt	606.0	601.7	573.6	553.9	561.7		
1. World Bank	44.5	44.2	43.9	44.0	43.9		
2. European Investment Bank	2.3*	2.3*	2.3	2.3	2.3		
3. EBRD	18.8	18.8	18.3	16.3	16.3		
4. Other	540.5	536.5	509.2	491.4	499.2		
Government guaranteed debt/GDP (%)	1.6	1.5	1.4	1.4	1.4		

Notes: 1. Debt at nominal value.

New Financing and Government Guaranteed Debt Payments as of 30 April

(BGN'000)

Structure	Received loans	Payments, incl.		
Structure	(tranches)	installments	interest	
I. Domestic government guaranteed debt	4 771.0	86.4	_	
Guarantees under the Student Loan Law	4 771.0	86.4	-	
II. External government guaranteed debt	-	44 598.2	9 590.3	
1. World Bank	-	433.4	32.9	
European Investment Bank	-	-	14.0	
3. EBRD	-	4 870.9	507.7	
4. Other	-	39 293.9	9 035.8	
Government guaranteed debt	4 771.0	44 684.6	9 590.3	

Notes: 1. The lev equivalent of new external financing and effected payments is calculated on the basis of BNB central exchange rates of the respective foreign currencies against the Bulgarian lev valid until 4.00 p.m. on the day of corresponding payment.

Debt is recalculated in euro based on end-of-period BNB central exchange rates of the relevant currencies against the Bulgarian lev.

^{3.} Preliminary data for the last month.

^{*} Updated data.

^{2.} Preliminary data.

Government Guaranteed Debt Currency Structure as of 30 April

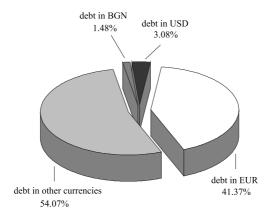
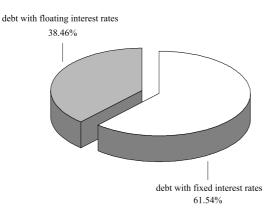
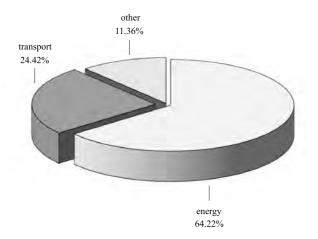


Chart 32

Government Guaranteed Debt Interest Rate Structure as of 30 April



Government Guaranteed Debt by Sector as of 30 April





MUNICIPAL DEBT AND SOCIAL SECURITY FUNDS DEBT STRUCTURE

Municipal Debt and Municipal Guarantees

(BGN)

64	31.XII.	31.I.	29.II.	31.III.
Structure	2011		2012	
I. Domestic municipal debt and municipal guarantees (1+2)	450 952 311.00	450 828 824.00	445 225 726.00	442 562 529.00
1. Municipal debt (1.1+1.2+1.3+1.4+1.5+1.6+1.7+1.8)	450 586 835.00	450 471 333.00	444 868 235.00	442 227 152.00
1.1. Government securities issues (at nominal value as of corresponding period) 1.2. Debt under municipal loan contracts 1.3. Debt of municipal enterprises under Article 52	113 494 510.00 318 310 567.00	113 494 510.00 317 830 911.00	113 494 510.00 312 564 982.00	113 494 510.00 309 995 925.00
of the Law on Municipal Property	-	-	-	-
1.4. Callable municipal guarantees 1.5. Non-interest bearing loans, extended under Article 43, paragraph 1 of the Law on the Structure of the State Budget	-	-	-	-
for financing temporary municipal budget deficit 1.6. Central budget non-interest bearing loans, extended for financing expenditure till its recovery under programmes	-	-	-	-
co-financed by the EU	5 914 684.00	5 914 684.00	5 891 584.00	6 083 513.00
1.7. Obligations under commercial loans	10 214 581.00	10 739 987.00	10 623 841.00	10 434 414.00
1.8. Financial leasing contracts of over two years	2 652 493.00	2 491 241.00	2 293 318.00	2 218 790.00
2. Municipal guarantees	365 476.00	357 491.00	357 491.00	335 377.00
II. External municipal debt and municipal guarantees (1+2)	495 899 090.00	494 573 128.00	471 790 873.00	468 002 794.00
Municipal debt (1.1+1.2+1.3) in original currency 1.1. Government securities issues (at nominal value as of corresponding period) in original currency	495 899 090.00	494 573 128.00	471 790 873.00	468 002 794.00
1.2. Debt under municipal loan contracts (lev equivalent)	495 899 090.00	494 573 128.00	471 790 873.00	468 002 794.00
in USD in JPY	1 490 000.00 12 833 001 124 323 497.00	1 490 000.00 12 833 001 124 213 479.00	1 490 000.00 12 519 880 124 103 461.00	1 360 000.00 12 519 880
in EUR 1.3. Callable municipal guarantees (in original currency)	124 323 497.00	124 213 479.00	124 103 461.00	123 993 443.00
2. Municipal guarantees (lev equivalence)	-	-	-	-
III. Municipal debt and municipal guarantees, total (I+II)	946 851 401.00	945 401 952.00	917 016 599.00	910 565 323.00

Notes: 1. The table has been structured under Article 3 of the Law on Municipal Debt.

- 2. The loan extended by the Council of Europe Development Bank (CEB) to the Republic of Bulgaria under the Building and Rehabilitation of Houses for Rom Families project (utilized by the Sofia Municipality) represents external municipal debt and is reported under II. External municipal debt and municipal guarantees, 1.2. Debt under municipal loan contracts. This loan has been guaranteed by the government and is reported in the Structure of Government Guaranteed Debt Section, the Government Guaranteed Debt table, II. External government guaranteed debt.
- 3. The loan extended by the Japan Bank for International Cooperation (JBIC) to Bulgaria under the Sofia underground construction project launched by the Sofia Minicipality represents an external municipal debt and is reported under II. External municipal debt and municipal guarantees, 1.2. Debt under municipal loan contracts. This loan is guaranteed by the government and is reported in the Structure of Government Guaranteed Debt Section, the Government Guaranteed Debt table, II. External government guaranteed debt.
- Debt recalculation in levs is based on the BNB central exchange rates of the relevant currencies against the Bulgarian lev as of the end of each period.

Social Security Funds Debt

(BGN'000)

Structure	31.XII.	31.I.	29.II.	31.III.
Structure	2011		2012	
Domestic debt	16 307.8	16 294.5	16 280.1	16 284.7
I. National Insurance Institute	16 307.8	16 294.5	16 280.1	16 284.7
1.1. Other*	16 307.8	16 294.5	16 280.1	16 284.7
1.2. Loans from the republican budget	-	-	-	-
II. National Health Insurance Fund	-	-	-	-
III. Teachers' Pension Fund	-	-	-	-
External debt	-	-	-	-

Notes: Debt recalculation is based on the BNB central exchange rates of the relevant currencies against the Bulgarian lev as of the end of each period.

^{*} This loan was extended by the Ministry of Finance to the National Insurance Institute under a subloan agreement concluded on the basis of the loan agreement between the Republic of Bulgaria and the International Bank for Reconstruction and Development (the World Bank) under the Social Insurance Administration project.

CONSOLIDATED GOVERNMENT DEBT AMOUNT

(million EUR)

Structure	31.XII.	31.I.	29.II.	31.III.
Structure	2011		2012	
I. Consolidated government debt	6 430.0	6 375.9	6 441.3	6 576.9
Central government debt	5 945.9	5 892.6	5 972.4	6 111.4
Social security funds debt	0.0	0.0	0.0	0.0
3. Municipal debt	484.1	483.4	468.9	465.6
Consolidated government debt/GDP (%)	16.7	15.9	16.0	16.4

Notes: 1. Government debt securities are reported at nominal value.

- 2. Revised GDP data for 2011 and 2012 are BGN 75,265 million and BGN 78,553 million respectively.
- Debt recalculation in euro is based on the BNB central exchange rates of the relevant currencies against the Bulgarian lev as of the end of each period.
- 4. The loan extended by the Ministry of Finance to the National Insurance Institute under a subloan agreement concluded on the basis of the loan agreement between the Republic of Bulgaria and the International Bank for Reconstruction and Development (the World Bank) under the Social Insurance Administration project is excluded from II. Social security funds debt and is reported under 1. Central government debt.
- 5. The loan extended by the Japan Bank for International Cooperation (JBIC) to Bulgaria under the Sofia underground construction project launched by the Sofia Minicipality represents an external municipal debt and is reported under II. External municipal debt and municipal guarantees, 1.2. Debt under municipal loan contracts. This loan is guaranteed by the Bulgarian Government and is reported in the Structure of Government Guaranteed Debt, the Government Guaranteed Debt table, II. External government guaranteed debt.



Treasury Bonds in Circulation

2-year government securities

Issue No.		BG20300	12111	
Auction date	First opening 06.02.2012	Second opening 26.03.2012	Third opening 23.04.2012	Total for the issue
Issue date	08.02.2012	08.02.2012	08.02.2012	08.02.2012
issue date	08.02.2012	08.02.2012	08.02.2012	08.02.2012
Maturity date	08.02.2014	08.02.2014	08.02.2014	08.02.2014
Nominal value of the offer (BGN'000)	20 000.00	35 000.00	35 000.00	90 000.00
Total nominal value of the bids received (BGN'000)	84 750.00	92 600.00	75 150.00	252 500.00
Total nominal value of the bids approved (BGN'000)	20 000.00	35 000.00	35 000.00	90 000.00
Average price of the bids approved per BGN 100 (%)	99.81	100.27	100.1	100.1
Interest rate	2.25	2.25	2.25	2.25
Bid-to-cover ratio	4.24	2.65	2.15	2.81
Average annual yield (%)	2.36	2.11	2.20	2.20

2 years and 6 months government securities

Issue No.	BG2030010115*						
	First opening	Second opening	Third opening	Fourth opening	Fifth opening	Total for the issue	
Auction date	01.02.2010	12.04.2010	02.08.2010	11.10.2010	13.12.2010		
Issue date	03.02.2010	03.02.2010	03.02.2010	03.02.2010	03.02.2010	03.02.2010	
Maturity date	03.08.2012	03.08.2012	03.08.2012	03.08.2012	03.08.2012	03.08.2012	
Nominal value of the offer (EUR'000)	25 000.00	35 000.00	15 000.00	15 000.00	15 000.00	105 000.00	
Total nominal value of the bids received (EUR'000)	70 975.00	64 000.00	70 125.00	87 100.00	58 900.00	351 100.00	
Total nominal value of the bids approved (EUR'000)	25 000.00	35 000.00	61 525.00	15 000.00	15 000.00	151 525.00	
Average price of the bids approved per EUR 100 (%)	96.69	97.04	97.84	97.98	98.81	97.58	
Interest rate	2.00	2.00	2.00	2.00	2.00	2.00	
Bid-to-cover ratio	2.84	1.83	4.68	5.81	3.93	3.82	
Average annual yield (%)	3.43	3.38	3.15	3.19	2.77	3.22	

^{*} The issue is denominated in euro, as well as all related values.

3 years and 6 months government securities

Issue No.	BG2030110113				
	First opening	Second opening	Third opening	Fourth opening	
Auction date	20.12.2010	21.02.2011	04.04.2011	06.06.2011	
Issue date	22.12.2010	22.12.2010	22.12.2010	22.12.2010	
Maturity date	22.06.2014	22.06.2014	22.06.2014	22.06.2014	
Nominal value of the offer (BGN'000)	30 000.00	40 000.00	55 000.00	50 000.00	
Total nominal value of the bids received (BGN'000)	90 350.00	98 450.00	100 800.00	87 700.00	
Total nominal value of the bids approved (BGN'000)	30 000.00	40 000.00	55 000.00	50 000.00	
Average price of the bids approved per BGN 100 (%)	99.31	99.53	99.90	99.83	
Interest rate	3.45	3.45	3.45	3.45	
Bid-to-cover ratio	3.01	2.46	1.83	1.75	
Average annual yield (%)	3.69	3.63	3.51	3.54	

3 years and 6 months government securities

Issue No.		BG20301101	13 (continued)	
	Fifth opening	Sixth opening	Seventh opening	Total for the issue
Auction date	25.07.2011	12.09.2011	07.11.2011	
Issue date	22.12.2010	22.12.2010	22.12.2010	22.12.2010
Maturity date	22.06.2014	22.06.2014	22.06.2014	22.06.2014
Nominal value of the offer (BGN'000)	30 000.00	35 000.00	50 000.00	290 000.00
Total nominal value of the bids received (BGN'000)	65 750.00	110 260.01	88 850.00	642 160.01
Total nominal value of the bids approved (BGN'000)	30 000.00	51 510.01	50 000.00	306 510.01
Average price of the bids approved per BGN 100 (%)	99.86	100.50	100.84	100.03
Interest rate	3.45	3.45	3.45	3.45
Bid-to-cover ratio	2.19	3.15	1.78	2.31
Average annual yield (%)	3.53	3.29	3.14	3.45

Issue No.		BG2030008	119	
	First opening	Second opening	Third opening	Total for the issue
Auction date	18.02.2008	16.06.2008	20.10.2008	
Issue date	20.02.2008	20.02.2008	20.02.2008	20.02.2008
Maturity date	20.02.2013	20.02.2013	20.02.2013	20.02.2013
Nominal value of the offer (BGN'000)	30 000.00	35 000.00	19 800.00	84 800.00
Total nominal value of the bids received (BGN'000)	84 775.00	91 229.00	80 275.00	256 279.00
Total nominal value of the bids approved (BGN'000)	30 000.00	35 000.00	19 800.00	84 800.00
Average price of the bids approved per BGN 100 (%)	98.09	94.88	90.73	95.05
Interest rate	4.25	4.25	4.25	4.25
Bid-to-cover ratio	2.83	2.61	4.05	3.16
Average annual yield (%)	4.74	5.59	6.88	5.59

5-year government securities

Issue No.			BG2030009117		
	First opening	Second opening	Third opening	Fourth opening	Fifth opening
Auction date	16.02.2009	22.06.2009	28.10.2009	14.12.2009	25.01.2010
Issue date	18.02.2009	18.02.2009	18.02.2009	18.02.2009	18.02.2009
Maturity date	18.02.2014	18.02.2014	18.02.2014	18.02.2014	18.02.2014
Nominal value of the offer (BGN'000)	30 000.00	30 000.00	30 000.00	30 000.00	35 000.00
Total nominal value of the bids received (BGN'000)	78 975.00	18 875.00	81 900.00	54 050.00	70 700.00
Total nominal value of the bids approved (BGN'000)	30 000.00	13 000.00	30 000.00	30 000.00	35 000.00
Average price of the bids approved per BGN 100 (%)	92.36	90.92	97.75	98.52	99.22
Interest rate	4.45	4.45	4.45	4.45	4.45
Bid-to-cover ratio	2.63	0.63	2.73	1.80	2.02
Average annual yield (%)	6.35	6.87	5.10	4.90	4.72 (continued

Issue No.		BG2030009	117 (continued)	
	Sixth opening	Seventh opening	Eighth opening	Total for the issue
Auction date	15.03.2010	24.03.2010	12.05.2010	
Issue date	18.02.2009	18.02.2009	18.02.2009	18.02.2009
Maturity date	18.02.2014	18.02.2014	18.02.2014	18.02.2014
Nominal value of the offer (BGN'000)	35 000.00	30 000.00	30 000.00	250 000.00
Total nominal value of the bids received (BGN'000)	78 375.00	57 850.00	50 150.00	490 875.00
Total nominal value of the bids approved (BGN'000)	35 000.00	30 000.00	30 000.00	233 000.00
Average price of the bids approved per BGN 100 (%)	101.49	101.05	98.73	98.11
Interest rate	4.45	4.45	4.45	4.45
Bid-to-cover ratio	2.24	1.93	1.67	1.96
Average annual yield (%)	4.07	4.20	4.88	4.98

5-year government securities

Issue No.		BG2	030011113*	
	First opening	Second opening	Third opening	Fourth opening
Auction date	28.03.2011	16.05.2001	04.07.2011	26.09.2011
Issue date	30.03.2011	30.03.2011	30.03.2011	30.03.2011
Maturity date	30.03.2016	30.03.2016	30.03.2016	30.03.2016
Nominal value of the offer (EUR'000)	25 000.00	35 000.00	50 000.00	35 000.00
Total nominal value of the bids received (EUR'000)	118 670.00	117 520.00	72 800.00	66 850.00
Total nominal value of the bids approved (EUR'000)	25 000.00	35 000.00	14 000.00	35 000.00
Average price of the bids approved per EUR 100 (%)	99.52	99.78	99.53	100.58
Interest rate	4.00	4.00	4.00	4.00
Bid-to-cover ratio	4.75	3.36	1.46	1.91
Average annual yield (%)	4.16	4.10	4.16	3.90 (continued)

Issue No.	BG2030011113* (continued)							
	Fifth opening	Sixth opening**	Seventh opening***	Total for the issue				
Auction date	17.10.2011	13.02.2012	27.02.2012					
Issue date	30.03.2011	30.03.2011	30.03.2011	30.03.2011				
Maturity date	30.03.2016	30.03.2016	30.03.2016	30.03.2016				
Nominal value of the offer (EUR'000)	35 000.00	35 000.00	50 000.00	265 000.00				
Total nominal value of the bids received (EUR'000)	72 404.00	116 615.00	78 460.00	643 319.00				
Total nominal value of the bids approved (EUR'000)	35 000.00	35 000.00	34 510.00	213 510.00				
Average price of the bids approved per EUR 100 (%)	100.48	102.17	102.02	100.73				
Interest rate	4.00	4.00	4.00	4.00				
Bid-to-cover ratio	2.07	3.33	1.57	2.63				
Average annual yield (%)	3.93	3.47	3.50	3.85				

7-year government securities

Issue No.			BG2040110210		
	First opening	Second opening	Third opening	Fourth opening	Fifth opening
Auction date	15.02.2010	19.04.2010	03.05.2010	25.10.2010	15.08.2011
Issue date	17.02.2010	17.02.2010	17.02.2010	17.02.2010	17.02.2010
Maturity date	17.02.2017	17.02.2017	17.02.2017	17.02.2017	17.02.2017
Nominal value of the offer (BGN'000)	35 000.00	30 000.00	35 000.00	30 000.00	40 000.00
Total nominal value of the bids received (BGN'000)	118 600.00	47 047.25	46 950.00	134 130.00	74 585.60
Total nominal value of the bids approved (BGN'000)	35 000.00	30 000.00	35 000.00	30 000.00	40 000.00
Average price of the bids approved per BGN 100 (%)	95.64	93.96	91.78	95.77	100.13
Interest rate	4.50	4.50	4.50	4.50	4.50
Bid-to-cover ratio	3.39	1.57	1.34	4.47	1.86
Average annual yield (%)	5.33	5.66	6.09	5.38	4.53 — (continued)

April 2012 47

^{*} The issue is denominated in euro, as well as all related values.

** The Ministry of Finance did not approve the bids for the auction conducted on 5 December 2011.

*** The Ministry of Finance did not approve the bids for the auction conducted on 9 April 2012.

Issue No.		BG20	40110210 (continue	ed)	
	Sixth opening	Seventh opening	Eighth opening	Ninth opening	Total for the issue
Auction date	19.09.2011	24.10.2011	21.11.2011	23.01.2011	
Issue date	17.02.2010	17.02.2010	17.02.2010	17.02.2010	17.02.2010
Maturity date	17.02.2017	17.02.2017	17.02.2017	17.02.2017	17.02.2017
Nominal value of the offer (BGN'000)	55 000.00	50 000.00	50 000.00	50 000.00	375 000.00
Total nominal value of the bids received (BGN'000)	160 050.00	25 232.31	121 875.00	146 870.00	875 340.16
Total nominal value of the bids approved (BGN'000)	55 000.00	25 232.31	50 000.00	63 520.00	363 752.31
Average price of the bids approved per BGN 100 (%)	100.72	100.75	101.48	102.67	98.79
Interest rate	4.50	4.50	4.50	4.50	4.50
Bid-to-cover ratio	2.91	0.50	2.44	2.94	2.38
Average annual yield (%)	4.40	4.40	4.23	3.96	4.75

7-year government securities

Issue No.		BG2040112216*	
	First opening	Second opening	Total for the issue
Auction date	16.01.2012	05.03.2012	
Issue date	18.01.2012	18.01.2012	18.01.2012
Maturity date	18.01.2019	18.01.2019	18.01.2019
Nominal value of the offer (EUR'000)	35 000.00	30 000.00	65 000.00
Total nominal value of the bids received (EUR'000)	119 600.00	100 400.00	220 000.00
Total nominal value of the bids approved (EUR'000)	35 000.00	30 000.00	65 000.00
Average price of the bids approved per EUR 100 (%)	100.57	101.95	101.21
Interest rate	4.50	4.50	4.50
Bid-to-cover ratio	3.42	3.35	3.38
Average annual yield (%)	4.45	4.21	4.34

^{*} The issue is denominated in euro, as well as all related values.

Issue No.	•	BG20400032	17	·	BG2040303211			
	First opening	Second opening	Total for the issue	First opening	Second opening	Total for the issue		
Auction date	06.01.2003	31.03.2003		30.06.2003	29.09.2003			
Issue date	08.01.2003	08.01.2003	08.01.2003	02.07.2003	02.07.2003	02.07.2003		
Maturity date	08.01.2013	08.01.2013	08.01.2013	02.07.2013	02.07.2013	02.07.2013		
Nominal value of the offer (BGN'000)	30 000.00	20 000.00	50 000.00	20 000.00	30 000.00	50 000.00		
Total nominal value of the bids received (BGN'000)	94 289.80	56 355.00	150 644.80	69 350.00	78 753.00	148 103.00		
Total nominal value of the bids approved (BGN'000)	30 000.00	20 000.00	50 000.00	20 000.00	30 000.00	50 000.00		
Average price of the bids approved per BGN 100 (%)	104.08	105.18	104.52	98.82	97.71	98.15		
Interest rate	7.50	7.50	7.50	5.75	5.75	5.75		
Bid-to-cover ratio	3.14	2.82	2.98	3.47	2.63	3.05		
Average annual yield (%)	6.93	6.78	6.87	5.91	6.06	6.00		

10-year government securities

Issue No.			BG2040004215		·
	First opening	Second opening	Third opening	Fourth opening	Total for the issue
Auction date	02.02.2004	13.04.2004	04.10.2004	15.11.2004	
Issue date	04.02.2004	04.02.2004	04.02.2004	04.02.2004	04.02.2004
Maturity date	04.02.2014	04.02.2014	04.02.2014	04.02.2014	04.02.2014
Nominal value of the offer (BGN'000)	20 000.00	20 000.00	20 000.00	20 000.00	80 000.00
Total nominal value of the bids received (BGN'000)	85 300.00	82 680.00	86 010.00	78 128.00	332 118.00
Total nominal value of the bids approved (BGN'000)	20 000.00	20 000.00	20 000.00	20 000.00	80 000.00
Average price of the bids approved per BGN 100 (%)	97.85	99.20	99.75	101.47	99.57
Interest rate	5.20	5.20	5.20	5.20	5.20
Bid-to-cover ratio	4.27	4.13	4.30	3.91	4.15
Average annual yield (%)	5.48	5.30	5.23	5.01	5.26

Issue No.	BG2040005212							
	First opening	Second opening	Third opening	Fourth opening	Fifth opening	Sixth opening	Total for the issue	
Auction date	10.01.2005	07.03.2005	06.06.2005	04.07.2005	19.09.2005	03.10.2005		
Issue date	12.01.2005	12.01.2005	12.01.2005	12.01.2005	12.01.2005	12.01.2005	12.01.2005	
Maturity date	12.01.2015	12.01.2015	12.01.2015	12.01.2015	12.01.2015	12.01.2015	12.01.2015	
Nominal value of the offer (BGN'000)	25 000.00	25 000.00	15 000.00	35 000.00	25 000.00	25 000.00	150 000.00	
Total nominal value of the bids received (BGN'000)	130 600.00	102 150.00	86 325.00	158 625.00	79 707.00	80 350.00	637 757.00	
Total nominal value of the bids approved (BGN'000)	25 000.00	25 000.00	15 000.00	35 000.00	25 000.00	25 000.00	150 000.00	
Average price of the bids approved per BGN 100 (%)	100.68	101.09	103.74	105.00	106.40	106.20	103.94	
Interest rate	4.25	4.25	4.25	4.25	4.25	4.25	4.25	
Bid-to-cover ratio	5.22	4.09	5.76	4.53	3.19	3.21	4.33	
Average annual yield (%)	4.21	4.16	3.82	3.66	3.47	3.49	3.79	

10-year government securities

Issue No.				BG20400062	10		
	First opening	Second opening	Third opening	Fourth opening	Fifth opening	Sixth opening	Total for the issue
Auction date	03.01.2006	20.02.2006	25.04.2006	24.07.2006	18.12.2006	28.11.2011	
Issue date	04.01.2006	04.01.2006	04.01.2006	04.01.2006	04.01.2006	04.01.2006	04.01.2006
Maturity date	04.01.2016	04.01.2016	04.01.2016	04.01.2016	04.01.2016	04.01.2016	04.01.2016
Nominal value of the offer (BGN'000)	50 000.00	30 000.00	50 000.00	20 000.00	20 000.00	50 000.00	220 000.00
Total nominal value of the bids received (BGN'000)	96 350.00	107 905.00	97 410.00	67 765.00	87 500.00	31 090.00	488 020.00
Total nominal value of the bids approved (BGN'000)	50 000.00	30 000.00	50 000.00	20 000.00	20 000.00	31 090.00	201 090.00
Average price of the bids approved per BGN 100 (%)	98.26	97.61	92.02	91.00	95.36	98.40	95.62
Interest rate	3.50	3.50	3.50	3.50	3.50	3.50	3.50
Bid-to-cover ratio	1.93	3.60	1.95	3.39	4.38	0.62	2.64
Average annual yield (%)	3.74	3.83	4.58	4.74	4.16	3.96	4.14

Issue No.	***		BG2040007218		*****
	First opening	Second opening	Third opening	Fourth opening	Fifth opening
Auction date	08.01.2007	19.02.2007	12.03.2007	07.05.2007	09.07.2007
Issue date	10.01.2007	10.01.2007	10.01.2007	10.01.2007	10.01.2007
Maturity date	10.01.2017	10.01.2017	10.01.2017	10.01.2017	10.01.2017
Nominal value of the offer (BGN'000)	35 000.00	30 000.00	30 000.00	25 000.00	35 000.00
Total nominal value of the bids received (BGN'000)	133 640.00	120 700.00	98 700.00	93 600.00	87 600.00
Total nominal value of the bids approved (BGN'000)	35 000.00	30 000.00	30 000.00	25 000.00	35 000.00
Average price of the bids approved per BGN 100 (%)	99.94	99.72	100.18	99.05	95.95
Interest rate	4.25	4.25	4.25	4.25	4.25
Bid-to-cover ratio	3.82	4.02	3.29	3.74	2.50
Average annual yield (%)	4.31	4.34	4.28	4.43	4.85 — (continue

10-year government securities

Issue No.			BG204000	7218 (continue	ed)	
	Sixth opening	Seventh opening	Eighth opening	Ninth opening	Tenth opening	Total for the issue
Auction date	17.09.2007	12.11.2007	03.12.2007	20.02.2012	19.03.2012	
Issue date	10.01.2007	10.01.2007	10.01.2007	10.01.2007	10.01.2007	10.01.2007
Maturity date	10.01.2017	10.01.2017	10.01.2017	10.01.2017	10.01.2017	10.01.2017
Nominal value of the offer (BGN'000)	35 000.00	30 000.00	30 000.00	50 000.00	50 000.00	350 000.00
Total nominal value of the bids received (BGN'000)	69 050.00	53 700.00	59 050.00	99 450.00	98 750.00	914 240.00
Total nominal value of the bids approved (BGN'000)	35 000.00	30 000.00	30 000.00	50 000.00	50 000.00	350 000.00
Average price of the bids approved per BGN 100 (%)	98.27	96.22	93.24	102.57	103.54	99.31
Interest rate	4.25	4.25	4.25	4.25	4.25	4.25
Bid-to-cover ratio	1.97	1.79	1.97	1.99	1.98	2.71
Average annual yield (%)	4.54	4.83	5.27	3.71	3.48	4.32

Issue No.	BG2040008216					
	First opening	Second opening	Third opening	Fourth opening		
Auction date	14.01.2008	10.03.2008	19.05.2008	29.09.2008		
Issue date	16.01.2008	16.01.2008	16.01.2008	16.01.2008		
Maturity date	16.01.2018	16.01.2018	16.01.2018	16.01.2018		
Nominal value of the offer (BGN'000)	30 000.00	35 000.00	40 000.00	30 000.00		
Total nominal value of the bids received (BGN'000)	70 000.00	97 135.00	88 775.00	96 600.00		
Total nominal value of the bids approved (BGN'000)	30 000.00	35 000.00	40 000.00	30 000.00		
Average price of the bids approved per BGN 100 (%)	95.29	98.21	95.36	89.20		
Interest rate	4.50	4.50	4.50	4.50		
Bid-to-cover ratio	2.33	2.78	2.22	3.22		
Average annual yield (%)	5.17	4.78	5.18	6.12 ——— (contin		

10-year government securities

Issue No.				
	Fifth opening	Sixth opening	Seventh opening	Total for the issue
Auction date	10.11.2008	08.12.2008	02.04.2012	
Issue date	16.01.2008	16.01.2008	16.01.2008	16.01.2008
Maturity date	16.01.2018	16.01.2018	16.01.2018	16.01.2018
Nominal value of the offer (BGN'000)	35 000.00	30 000.00	50 000.00	250 000.00
Total nominal value of the bids received (BGN'000)	85 575.00	68 200.00	47 700.00	553 985.00
Total nominal value of the bids approved (BGN'000)	3 500.00	30 000.00	42 200.00	210 700.00
Average price of the bids approved per BGN 100 (%)	82.88	82.01	102.15	94.20
Interest rate	4.50	4.50	4.50	4.50
Bid-to-cover ratio	2.45	2.27	0.95	2.22
Average annual yield (%)	7.19	7.36	4.12	5.38

Issue No.				BG20400092	14		
	First opening	Second opening	Third opening	Fourth opening	Fifth opening	Sixth opening	Total for the issue
Auction date	26.01.2009	06.04.2009	25.05.2009	27.07.2009	28.09.2009	30.09.2009	
Issue date	28.01.2009	28.01.2009	28.01.2009	28.01.2009	28.01.2009	28.01.2009	28.01.2009
Maturity date	28.01.2019	28.01.2019	28.01.2019	28.01.2019	28.01.2019	28.01.2019	28.01.2019
Nominal value of the offer (BGN'000)	30 000.00	35 000.00	35 000 000	24 250.00	30 000.00	30 000.00	184 250.00
Total nominal value of the bids received (BGN'000)	71 800.00	59 050.00	35 475.00	24 250.00	98 550.00	85 850.00	374 975.00
Total nominal value of the bids approved (BGN'000)	30 000.00	35 000.00	24 975 000	7 525.00	30 000.00	30 000.00	157 500.00
Average price of the bids approved per BGN 100 (%)	84.86	85.71	83.69	80.87	85.23	85.38	84.84
Interest rate	4.95	4.95	4.95	4.95	4.95	4.95	4.95
Bid-to-cover ratio	2.39	1.69	1.01	1.00	3.29	2.86	2.04
Average annual yield (%)	7.21	7.11	7.47	7.99	7.27	7.25	7.29

10 years and 6 months government securities

Issue No.	First	Second	BG2040010212 Third	Fourth	Fifth
	opening	opening	opening	opening	opening
Auction date	11.01.2010	22.02.2010	26.02.2010	29.03.2010	26.04.2010
Issue date	13.01.2010	13.01.2010	13.01.2010	13.01.2010	13.01.2010
Maturity date	13.07.2020	13.07.2020	13.07.2020	13.07.2020	13.07.2020
Nominal value of the offer (BGN'000)	30 000.00	30 000.00	30 000.00	30 000.00	30 000.00
Total nominal value of the bids received (BGN'000)	87 200.00	97 850.00	81 100.00	61 100.00	65 900.00
Total nominal value of the bids approved (BGN'000)	30 000.00	30 000.00	30 000.00	30 000.00	30 000.00
Average price of the bids approved per BGN 100 (%)	90.37	94.39	94.33	92.68	90.54
Interest rate	5.00	5.00	5.00	5.00	5.00
Bid-to-cover ratio	2.91	3.26	2.70	2.03	2.20
Average annual yield (%)	6.37	5.82	5.83	6.06	6.38 — (continued)

10 years and 6 months government securities

Issue No.		BG2040010212 (continued)	
	Sixth opening*	Seventh opening	Eighth opening	Total for the issue
Auction date	28.06.2010	27.07.2010	08.11.2010	
Issue date	13.01.2010	13.01.2010	13.01.2010	13.01.2010
Maturity date	13.07.2020	13.07.2020	13.07.2020	13.07.2020
Nominal value of the offer (BGN'000)	45 000.00	45 000.00	25 000.00	265 000.00
Total nominal value of the bids received (BGN'000)	91 100.00	114 860.00	162 430.00	761 440.00
Total nominal value of the bids approved (BGN'000)	45 000.00	93 110.00	25 000.00	313 110.00
Average price of the bids approved per BGN 100 (%)	92.22	92.56	94.73	92.64
Interest rate	5.00	5.00	5.00	5.00
Bid-to-cover ratio	2.02	2.55	6.50	3.02
Average annual yield (%)	6.15	6.10	5.81	6.08

^{*} The Ministry of Finance did not approve the bids for the auction conducted on 25 May 2010.

10 years and 6 months government securities

Issue No.	First opening	Second opening	BG2040011210 Third opening	Fourth opening	Fifth opening
Auction date	17.01.2011	07.03.2011	27.04.2011	20.06.2011	08.08.2011
Issue date	19.01.2011	19.01.2011	19.01.2011	19.01.2011	19.01.2011
Maturity date	19.07.2021	19.07.2021	19.07.2021	19.07.2021	19.07.2021
Nominal value of the offer (BGN'000)	45 000.00	35 000.00	25 000.00	50 000.00	50 000.00
Total nominal value of the bids received (BGN'000)	154 220.00	123 750.00	70 950.00	83 950.00	134 800.00
Total nominal value of the bids approved (BGN'000)	45 000.00	35 000.00	22 900.00	50 000.00	50 000.00
Average price of the bids approved per BGN 100 (%)	96.69	97.36	97.46	97.29	98.09
Interest rate	5.00	5.00	5.00	5.00	5.00
Bid-to-cover ratio	3.43	3.54	2.84	1.68	2.70
Average annual yield (%)	5.49	5.26	5.39	5.42	5.31
					- (continued)

Government Debt Management

10 years and 6 months government securities

Issue No.	BG	2040011210 (co	ntinued)	BG2040012218			
	Sixth opening	Seventh opening	Total for the issue	First opening	Second opening	Total for the issue	
Auction date	03.10.2011	12.12.2011		09.01.2012	12.03.2012		
Issue date	19.01.2011	19.01.2011	19.01.2011	11.01.2012	11.01.2012	11.01.2012	
Maturity date	19.07.2021	19.07.2021	19.07.2021	11.07.2022	11.07.2022	11.07.2022	
Nominal value of the offer (BGN'000)	55 000.00	60 000.00	320 000.00	50 000.00	55 000.00	105 000.00	
Total nominal value of the bids received (BGN'000)	105 650.00	104 015.00	777 335.00	136 340.00	159 590.00	295 930.00	
Total nominal value of the bids approved (BGN'000)	55 000.00	65 000.00	322 900.00	50 000.00	55 000.00	105 000.00	
Average price of the bids approved per BGN 100 (%)	98.35	98.28	97.73	97.73	100.90	99.39	
Interest rate	5.00	5.00	5.00	5.00	5.00	5.00	
Bid-to-cover ratio	1.92	1.73	2.55	2.73	2.90	2.81	
Average annual yield (%)	5.28	5.30	5.36	5.35	4.95	5.14	

15-year government securities

Issue No.			BG204040321	9*		BG2040	210218*
	First opening	Second opening	Third opening	Fourth opening	Total for the issue	First opening	Total for the issue
Auction date	03.11.2003	19.01.2004	02.08.2004	03.01.2005		27.09.2010	
Issue date	12.11.2003	12.11.2003	12.11.2003	12.11.2003	12.11.2003	29.09.2010	29.09.2010
Maturity date	11.10.2018	11.10.2018	11.10.2018	11.10.2018	11.10.2018	29.09.2025	29.09.2025
Nominal value of the offer (EUR'000)	20 000.00	50 000.00	15 000.00	15 000.00	100 000.00	45 000.00	45 000.00
Total nominal value of the bids received (EUR'000)	73 628.54	124 820.00	62 878.00	89 545.00	350 871.54	311 355.00	311 355.00
Total nominal value of the bids approved (EUR'000)	20 000.00	50 000.00	15 000.00	15 000.00	100 000.00	234 105.00	234 105.00
Average price of the bids approved per EUR 100 (%)	94.81	99.43	100.59	110.58	100.35	94.24	94.24
Interest rate	6.00	6.00	6.00	6.00	6.00	5.75	5.75
Bid-to-cover ratio	3.68	2.50	4.19	5.97	4.08	6.92	6.92
Average annual yield (%)	6.55	6.06	5.94	4.99	5.96	6.45	6.45

April 2012 55

Notes: Government securities yields have been calculated according to ISMA – International yield.

The price indicated in the Total for the issue column is an average price of all auctions for sale of relevant issues.

^{*} The issue is denominated in euro, as well as all related values.

Government Securities Issued to Settle Non-performing Loans of State-owned Companies to Banks

Legal regulation	CMD 186/93	Art. 4 ZUNK/93	Art. 5 ZUNK/93	CMD 3/94	§10 of TFP of SBL/99
Issue No.	BG 2009993226	BG 2009893228	BG 2009794228	BG 2009693222	BG 2040099223
Issue date	01.07.1993	01.10.1993	01.01.1994	01.12.1993	01.07.1999
Maturity date	01.07.2017	01.10.2018	01.01.2019	01.12.2018	01.01.2019
Maturity (years)	24	25	25	25	19.5
Grace period (years)	4	5	5	5	
Redemption term (years)	20	20	20	20	19.5
Installments	20 equal annual installments				
Principal (thousand)	BGN 763.10	BGN 3014.38	USD 68 142.06	BGN 323.44	EUR 58 471.61
Interest payments	semiannual	semiannual	semiannual	annual	semiannual
Interest	BIR	BIR	LIBOR*	BIR	EURIBOR**

ZUNK - Bulgarian abbreviation of the Law on Settlement of Non-performing Credits Negotiated prior to 31 December 1990 (LSNC).

EUR-denominated issue BG 2040099223 has the same status as the USD-denominated issue BG 2009794228 (issued under Article 5 of the Law on Settlement of Non-performing Credits Negotiated prior to 31 December 1990).

Pursuant to CM Decree No. 22 of 1995, long-term government bonds issued under ZUNK may be used to repay obligations of state-owned enterprises, firms and commercial companies to the government, transformed under Article 10 of ZUNK. In meeting these obligations, long-term government bonds are valued at their nominal value for the bonds denominated in US dollars, and 80 per cent for those denominated in levs.

Principals are based on actual data as of 30 April 2012.

^{*} Six-month LIBOR of the US dollar for the preceding interest period; the amount of the interest coupon is announced by the Minister of Finance three days after the beginning of each interest period.

^{**} Six-month EURIBOR for the preceding interest period; the amount of the interest coupon is announced by the Minister of Finance three days after the beginning of each interest period.

Bulgarian EUR-denominated Global Bonds with a Fixed Interest Rate of 7.50 Per Cent Maturing in 2013

ISSUER	Republic of Bulgaria
FORMAT	144A/Reg S
LEAD MANAGERS	J.P.Morgan Securities Inc. Schroder Salomon Smith Barney Inc.
CO-MANAGER	Deutsche Bank
CREDIT RATINGS (as of 8 February 2010) Moody's S&P Fitch	Baa3 BBB BBB-
DENOMINATION	euro
INTEREST COUPON	7.500%
NOMINAL VALUE (original)	EUR 835,465,000
NOMINAL VALUE (after 22 June 2009)*	EUR 818,465,000
SECURITIES TYPE	Global bonds
TENOR	10 years and 8 months
MATURITY DATE	15 January 2013
INTEREST BASIS	Payable annually in arrears Actual number of days/365
INTEREST PAYMENT DATE	15 January
LISTING	Luxembourg Stock Exchange
Fiscal agent and exchange agent	The Bank of New York Mellon, London Branch
Registrar	The Bank of New York Mellon, New York Branch
Luxembourg transfer agent and paying agent	The Bank of New York Mellon (Luxembourg) S.A.
CLEARING SYSTEMS	DTC, Cedel and Euroclear
SUBSCRIPTION CLOSING DATE AND SETTLEMENT	10 April 2002
ISINs (144A/Reg S)	US12015KCP66/XS0145624432
CUSIP (144A/Reg S)	12015KCP6

^{*} On 22 June 2009 previously bought back global bonds with a nominal value of EUR 17 million were cancelled.

Bulgarian USD-denominated Global Bonds with a Fixed Interest Rate of 8.25 Per Cent Maturing in 2015

ISSUER	Republic of Bulgaria
FORMAT	144A/Reg S
LEAD MANAGERS	J.P.Morgan Securities Inc. Schroder Salomon Smith Barney Inc.
CREDIT RATINGS (as of 8 February 2010)	
Moody's	Baa3
S&P	BBB
Fitch	BBB-
DENOMINATION	US Dollars
INTEREST COUPON	8.250%
NOMINAL VALUE (original)	USD 1,270,551,000
NOMINAL VALUE (after 22 June 2009)*	USD 1,086,351,000
SECURITIES TYPE	Global bonds
TENOR	12 years and 8 months
MATURITY DATE	15 January 2015
INTEREST BASIS	Payable semiannually in arrears 30/360
INTEREST PAYMENT DATE	15 January and 15 July
LISTING	Luxembourg Stock Exchange
Fiscal agent and exchange agent	The Bank of New York Mellon, London Branch
Registrar	The Bank of New York Mellon, New York Branch
Luxembourg transfer agent and paying agent	The Bank of New York Mellon (Luxembourg) S.A.
CLEARING SYSTEMS	DTC, Cedel and Euroclear
SUBSCRIPTION CLOSING DATE AND SETTLEMENT	10 April 2002 and 9 October 2002
ISINs (144A/Reg S)	US12015KCN19/XS0145623624
CUSIP (144A/Reg S)	12015KCN1

^{*} On 22 June 2009 previously bought back global bonds with a nominal value of USD 184.2 million were cancelled.

LIST

of Financial Institutions Approved by the Ministry of Finance and the Governor of the Bulgarian National Bank to Act as Government Securities Primary Dealers between 1 January 2012 and 31 December 2012

No.	Financial institution	Reuters page of government securities quotations	Bloomberg page of government securities quotations	Website
1	ALLIANZ BANK BULGARIA 79 Knyaginya Maria-Louisa Blvd., 1202 Sofia tel. (+359 2) 9215404	BGIN 01-03		www.bank.allianz.bg
2	CENTRAL COOPERATIVE BANK 103 Rakovski Str., 1000 Sofia tel. (+359 2) 9266107	SCCB 01-03	CCBG	www.ccbank.bg
3	CIBANK 1 Tsar Boris III Blvd., 1612 Sofia tel.: (+359 2) 9399240	RIBB 01-03		www.cibank.bg
4	CORPORATE COMMERCIAL BANK 10 Graf Ignatiev Str., 1000 Sofia tel. (+359 2) 9375606	BGIB 01-03		www.corpbank.bg
5	DSK BANK 19 Moskovska Str., 1036 Sofia tel. (+359 2) 9391220	SSBG 01-03	DSKB	www.dskbank.bg
6	EUROBANK EFG BULGARIA 14 Tsar Osvoboditel Blvd., 1048 Sofia tel. (+359 2) 8166000	BPBB 01-03	BPBB	www.postbank.bg
7	FIRST INVESTMENT BANK 37 Dragan Tsankov Blvd., 1797 Sofia tel.: (+359 2) 8171100	BFIB 01-03	FIBK	www.fibank.bg
8	MUNICIPAL BANK 6 Vrabcha Str., 1000 Sofia tel. (+359 2) 9300111	SMBK 01-03	MUBK	www.municipalbank.bg
9	RAIFFEISENBANK (BULGARIA) 18–20 Nikolay Gogol Str., 1504 Sofia tel. (+359 2) 91985101	RBBS 01-03	RBBG	www.rbb.bg
10	SOCIETE GENERALE EXPRESSBANK – Varna 92 Vladislav Varnenchik Blvd., 9000 Varna tel. (+359 52) 686100	EBVB 01-03	SGEB	www.sgeb.bg
11	CITIBANK 2 Knyaginya Maria-Louisa Blvd., TSUM Business Centre, fl. 5, 1000 Sofia tel. (+359 2) 9175100	CSOF 02	CIBU	www.citibank.com/bulgaria
12	UNICREDIT BULBANK 7 Sveta Nedelya Sq., 1000 Sofia tel. (+359 2) 9232111	BGTB 01-03	UCBB	www.unicreditbulbank.bg
13	UNITED BULGARIAN BANK 5 Sveta Sofia Str., 1040 Sofia tel. (+359 2) 2811+ extension	UBBB 01-03	UBBK	www.ubb.bg

Credit Ratings Range for Bulgaria

	Moody's			S&P		Fitch		JCRA		
		Aaa		AAA		AAA		AAA		
		Aa1		AA+		AA+		AA+		
		Aa2		AA		AA		AA		
		Aa3		AA-		AA-		AA-		
		A1		A+		A+		A+		
		A2		A		A		A		
		A3	A-		A-		A-		30.IV.2009	
ent	Baa		BBB+		BBB+		BBB+		21.XII.2011	
Investment grade	Z	Baa2	4	BBB		BBB 🔺	4	BBB	22.VII.2011	
Invest		Baa3		BBB-		BBB-		BBB-	22.X.2010	
Subinvestment grade		Ba1		BB+		BB+		BB+		
estm		Ba2		BB		BB		BB		
binv		Ba3		BB-		BB-		BB-		
Sul		B1		B+	T	B+		B+		
		B2		В		В		В		
27.IX.1996	27.IX.1996 B3 B-		B-		В-	B-				
		Caa		CCC+		CCC		CCC		
		С		D		D		D		

Long-term government securities: foreign currency

Long-term government securities: local currency

